

Lane County

Tax Distribution Detail

For July 01 - 31, 2021

Funds Distributed on August 11, 2021





LANE COUNTY OPERATIONS / FINANCIAL SERVICES

To all Lane County Taxing Districts:

Below is a summary, and detailed documents, showing the amount paid to your district either by LGP deposit or by ACH on August 11, 2021 for taxes collected 07/01/21 through 07/31/21. This includes Forest Product Revenue and Heavy Equipment Rental Tax.

The summary sheets are in alphabetical order however you may notice we have combined information for those of you who collect for multiple districts.

To find your detailed Fund Revenue Distribution sheet(s), please do a search (**Ctrl+F**) for your specific identifying fund-code located to the left of your district name. If you need to search for multiple districts, utilize Adobe's prior screen navigation keyboard shortcut (**Alt + Left Arrow**) which acts as a browser "back" button.

These reports are also available on our website at https://lanecounty.org/cms/One.aspx?
portalId=3585881&pageId=4082568

If you have any questions please contact:

- Andrew Bemiller at andrew.bemiller@lanecountyor.gov
- Crystal Nevins at crystal.nevins@lanecountyor.gov

^{*}Please note: Since early 2017, Lane County has posted all tax distribution reports online. Please note that Lane County will no longer be providing year end summary reports. All distribution information will be available at our website anytime. Please contact us if you need any assistance navigating to our website or obtaining your districts detailed information.



LANE COUNTY OPERATIONS / FINANCIAL SERVICES

Fund-Code	District Name	Tax Distribution	CG UR Taxes	July 1-15	July 16-30	Interest Income	<u>Timber Sales</u>	Heavy Equipment Rental Tax	<u>Total</u>
45-4114 60-6004	Alsea School District 7J	23.21 316.58	-	-	-		-	9.70 140.21	32.91 456.79
45-4052	Bailey Spencer Rural Fire Protection District Bethel School District 52	39,048.10	-		-		-	16,201.74	55,249.84
47-4521	Bethel School District 52 Bond	12,624.66	-	-	-		-	5,939.27	18,563.93
45-4090	Blachly School District	726.74	-	-	-		317,165.40	304.84	318,196.98
67-6705	Blue River Water District	49.25	-		-		-	22.07	71.32
50-5005	City of Coburg	1,685.68	-	-	-		-	793.35	2,479.03
50-5006	Coburg Urban Renewal	856.83	-	=	-		-	380.85	1,237.68
50-5010	City of Cottage Grove	10,742.67	14.61	-	-		-	4,803.64	15,560.92
50-5015 50-5160	City of Creswell Creswell Urban Renewal	2,293.18 18.54	=	-	= =		<u> </u>	1,030.90 17.57	3,324.08 36.11
50-5030	City of Eugene	279,590.59	-	-	-		-	125,051.43	404,642.02
50-5031	Eugene Urban Renewal Downtown	5,490.71	-	-	-		-	2,438.96	7,929.67
50-5033 50-5032	Eugene Urban Renewal Riverfront Eugene Urban Renewal SL Downtown	5,887.57 0.68	-		-		-	2,898.56	8,786.13 0.68
50-5036	Eugene Tax 13	0.01	-	-	-		-	-	0.01
50-5038 50-5034	Eugene TD93-06 Eugene Urban Renewal Special Levy-Riverfront	0.02 0.12			-			-	0.02 0.12
50-5035	City of Florence	6,284.10	-		-		-	2,777.35	9,061.45
50-5042	City of Florence - Local Option	0.02	-		-		-	-	0.02
50-5040	City of Junction City	6,124.16	-		-		-	2,771.26	8,895.42
50-5045	City of Lowell	329.20	-		-		-	145.98	475.18
50-5050	City of Oakridge	2,427.63	-		-		-	1,073.87	3,501.50
50-5055 50-5057	City of Springfield Glenwood Urban Renewal Dist.	73,447.92 2,186.93					<u>-</u>	33,325.19 1,008.10	106,773.11 3,195.03
50-5056	Springfield Downtown UR	1,587.11	-		-		-	796.02	2,383.13
81-8101 81-8102	Lane County Metropolitan WW Ser District LANE COUNTY MWWSDIL	18.97 1.22	<u>-</u>		<u> </u>		<u>-</u>	<u>-</u>	18.97 1.22
50-5060	City of Veneta	3,667.82		-	-		-	1,637.55	5,305.37
50-5065	City of Westfir	293.15	- -		- -			129.23	422.38
60-6008	Coburg Rural Fire Protection District	1,420.74	<u>-</u>		_		_	679.31	2,100.05
62-6008	Coburg RFPD - Bond	44.37	-		-		-	-	44.37
45-4040	Creswell School District 40	11,707.98	-		=		-	4,730.43	16,438.41
67-6707	Creswell Water Control District	5.37	-		-		-	3.42	8.79
45-4066	Crow-Applegate-Lorane School District 66	4,074.08	-		-		-	1,754.30	5,828.38
05-0000 45-4071	Lane Education Service District Lowell School District 71	17,395.36 3,232.56	0.53		-		14,180.59	7,306.58 1,439.57	38,883.06 4,672.13
45-4079	Marcola School District 79J	2,994.09	-		-		-	1,268.47	4,262.56
68-9010	Dearborn Island Water Control	10.91	-		-		-	4.75	15.66
60-6020	Dexter Rural Fire Protection District	806.31	-		-		-	360.05	1,166.36
74-0000	Dexter Sanitary Dist.	20.27	-		-		-	12.51	32.78
60-6028	Eugene Rural Fire Protection District	872.58	-		-		-	389.58	1,262.16
45-4004	Eugene School District 4J	282,717.88	-		-		-	124,175.87	406,893.75
69-6925	Fern Ridge Library District	1,538.55	-		-		1,004.75	691.85	3,235.15
45-4028	Fern Ridge School District 28J	15,214.91	-		-		9,192.04	6,333.86	30,740.81
68-6830	Fertile District Improvement	3.33	-		-		-	1.51	4.84
67-6710	Glenwood Water District	409.67	-		-		-	171.77	581.44
60-6032	Goshen Rural Fire Protection District Pleasant Hill Rural Fire Protection District	1,373.38 905.97	<u>-</u>		<u>-</u>			538.00 401.78	1,911.38 1,307.75
45-4155	Harrisburg School District 7	479.38	-		-		-	180.21	659.59
45-4055	Harrisburg School District/Wyatt	0.82	-		-		-	-	0.82
47-4111	HARRISBURG SCHOOL DISTRICT	86.84	-		-		-	61.89	148.73
60-6034	Hazeldell Fire District	354.75	=		-		-	160.07	514.82
67-6715	Heceta Water District	8.93	-		-		-	1 252 40	8.93
60-6036 45-4069	Junction City Rural Fire Protection District Junction City School District 69	2,991.16 16,668.69	-		-		-	1,353.40 7,036.01	4,344.56 23,704.70
68-6835	Junction City School District 69 Junction City Water Control District	629.08	-		-		-	279.45	908.53
68-6836	Junction City Water Control District-SPECIAL	81.86	- -		-		-	34.17	116.03
60-6039	Lake Creek Rural Fire Protection District	269.43	-		-		-	118.58	388.01
48-4180	Lane Community College	70,609.99	2.09		-		61,169.70	31,800.73	163,582.51
24-1789	LANE COUNTY General Fund	100,967.55	3.38		-		371,045.89	42,376.34	514,393.16
24-1900 290-170	LANE COUNTY General Fund (Late file penalty) Lane County Local Option	882.72 38,713.82	-		-		-	427.24 18,393.70	1,309.96 57,107.52
36-1706	Lane County General Obligation Bonds	336.54	-		-		-	-	336.54
56-0001 24-0109	CAFR Interest Tier 1&2 Lane County Misc Fees	113,236.95 (1,477,910.43)	-				-		113,236.95 (1,477,910.43)
242-576	Lane County Ivisc Pees Lane County Ext Svc Local Option - OSU	1,154.63			-		953.00	501.65	2,609.28
242-576	July 1-15 Payment (FY 21 Legal Limit Met)	1,134.03	-	361.06	-		-	-	361.06
242-576 242-576	July 16-30 Payment (FY 21 Legal Limit Met) Interest Payment (FY 21 Legal Limit Met)		-		994.87	5.90	-	-	994.87
60-6040	Lane Fire Authority	10,306.92	-		-	5.70	-	4,666.05	14,972.97
60-6030	Lane County Fire District #1	226.80	- -					-	226.80
69-6950	Lane Library District	942.40	-		-		-	427.56	1,369.96
45-4143	Lincoln County School District 143	587.82	-		-		-	247.82	835.64
45-4165	Lincoln County School District 165	1.44	-		-		-	-	1.44
45-4170	Linn-Benton-Lincoln ESD	70.49	-		-		-	29.52	100.01
	Lorena Bural Fire Protection District	245.64	=		=		_	106.18	351.82
60-6042	Lorane Rural Fire Protection District Lowell Rural Fire Protection District	1,103.06			-		-	490.41	1,593.47



LANE COUNTY OPERATIONS / FINANCIAL SERVICES

Fund-Code	District Name	Tax Distribution	CG UR Taxes	July 1-15	July 16-30	Interest Income	Timber Sales	<u>Heavy</u> Equipment Rental Tax	<u>Total</u>
57-0000	Manufactured Structure Ombudsman Fee	106.05	- CG CR Tuxes	July 1-15		income	- Innocr baics	44.41	150.46
50-6060	Mapleton Fire Department	231.46	-		-		-	88.96	320.42
45-4032	Mapleton School District 32	2,025.14	_		-		-	847.51	2,872.65
67-6725	Marcola Water District	27.40	_		_		-	12.51	39.91
50-6072	McKenzie Fire & Rescue	3,449.45	_		_		-	1,583.40	5,032.85
62-6072	McKenzie RFPD - Bond	0.01	-	-	-		-	-	0.01
67-6727	McKenzie Palisades Water Supply Corp	14.27	-		-		-	6.40	20.67
73-6727	Water District Bond Retirement	0.06	-	-	-		-	-	0.06
45-4068	McKenzie School District 68	4,422.08	-		-		-	1,810.41	6,232.49
60-6045	Mohawk Valley Rural Fire Protection District	1,706.17	-		-		-	795.31	2,501.48
50-6046	Monroe Rural Fire Protection District	68.02	-		-		-	28.65	96.67
45-4102	Monroe School District 1J	177.43	-		-		-	76.00	253.43
54-0000	Noti Lighting	0.23	-		-		-	-	0.23
45-4076	Oakridge School District 76	3,781.35	-		-		-	1,589.37	5,370.72
55-0000	Oregon Dept. of Forestry	600.65	-		-		-	280.75	881.40
55-0001	Oregon Dept. of Forestry	684.52	-		-		-	326.68	1,011.20
55-0002 55-0003	Oregon Dept. of Forestry Oregon Dept. of Forestry	1,042.36 1,323.39	-		<u> </u>		<u>-</u>	460.74 594.63	1,503.10 1,918.02
45-4001	Pleasant Hill School District 1	10,192.67	-		- -			4,289.05	14,481.72
75-0000	Port of Siuslaw	724.71	-				9,364.78	321.63	10,411.12
57-6735	Rainbow Water & Fire District	3,366.86			-		7,304.76	1,491.89	4,858.75
70-7010	River Road Park & Rec District	4,355.98	-				-	1,917.44	6,273.42
58-6845	River Road Water Control Subdistrict 1	30.19	-				-	13.49	43.68
67-6740	River Road Water District	2,272.96	-		-		-	1,000.58	3,273.54
			-		-				
50-6052	Santa Clara Rural Fire Protection District	2,376.22	-		-		-	1,052.33	3,428.55
67-6900	Shangri La Water District	119.30	-		-		-	53.68	172.98
69-6975	Siuslaw Public Library District	2,237.31	-		-		-	990.28	3,227.59
60-6056	Siuslaw Rural Fire Protection District	5,345.21	-		-		-	2,673.61	8,018.82
45-4097	Siuslaw School District 97J	22,122.07	-		-		-	8,594.39	30,716.46
60-6065	South Lane Co. Fire & Rescue	8,008.40	2.45		-		-	3,607.40	11,618.25
60-6064	South Lane Co. Fire Protection District	21.98			=		-	<u>-</u>	21.98
45-4045	South Lane Co. Fire & Rescue(Creswell RFPD)	17.43 23,591.22			-		-	9,954.10	17.43 33,561.07
45-4045 45-4019	South Lane School District 45J	79,766.77	15.75		-		-	33,387.39	113,154.16
	Springfield School District 19								
60-6068	Swisshome Deadwood Rural Fire Protection District	157.77	-		-		-	76.16	233.93
50-6075	Upper McKenzie Rural Fire Protection District	543.27	-		-		-	244.81	788.08
50-5043	Urban Renewal-City of Florence	1,128.50	-		-		-	533.83	1,662.33
50-5061	Veneta Urban Renewal Agency	1,664.77	-		-		-	753.46	2,418.23
55-0000	Western Lane Ambulance District	3,455.94	-		-		-	1,552.84	5,008.78
60-6080	Willakenzie Rural Fire Protection District	1,302.04	-		-		-	574.56	1,876.60
70-7020	Williamalane Park & Rec District	25,464.36	-		-		-	11,073.46	36,537.82
70-7021	Willamalane Park & Rec District - GAP Bond	0.02	-	-	-		-	212.00	0.02
60-6084	Zumwalt Rural Fire Protection District	717.35	-		=		-	313.88	1,031.23
Total Total Sched	luled Tax Distribution (Report Total):	(97,837.69)	38.81 (97,798.88)	361.06	994.87	5.90	784,076.15	555,668.22	1,243,301.42

 $Total\ Scheduled\ Tax\ Distribution\ (Report\ Total):$

Amount to be Distributed	Current Pay Po	Current Pay Period		38.81
	No Row River Urbar	n Renewal		
City of Cottage Grove Urba	n Renewal Distribution			
		Percent of		Amount
Taxing District		Total		Distributed
Lane County	24-1789	7.7604103%	\$	3.01
Lane County Bond	24-1769	0.9488338%		0.37
City of Cottage Grove	50-5010	37.6645500%		14.61
Lane Community College	40, 44.00	3.7800708%	'	1.47
LCC Bond	48-4180	1.5868848%		0.62
Lane ESD	05-0000	1.3628038%		0.53
South Lane School Dist.	45.4045	29.0218586%	"	11.26
South Lane SD Bond	45-4045	11.5642936%		4.49
South Lane RFPD	60-6065	6.3102943%		2.45
			\$	38.81
Any amount collected for the	 Row River Urban Renewal	that pertains to	our district	
Has been added to the Fund	Revenue Distribution for yo	our LGP or Bank	Deposit Total	

State Timber	tate Timber Sales Tax Revenue							
45-4032	-	MAPLETON SD # 32						
48-4180	61,169.70	LANE COMMTY COLLEGE						
05-0000	14,180.59	LANE ED SERVICE DIST						
75-0000	9,364.78	PORT OF SIUSLAW						
	413,030.26							
65-0000	-	WESTERN LANE AMBULANCE						
60-6040	-	LANE FIRE AUTHORITY						
45-4090	317,165.40	BLACHLY SD # 90						
60-6068	-	SWISSHOME-DEADWOOD RFP						
45-4028	9,192.04	FERNRIDGE SD # 28						
45-4066	-	CROW-A SD # 66						
69-6925	1,004.75	FERN RIDGE LIBRARY						
242-576	953.00	Lane County 4-H /Extension LO						
60-6039	-	LAKE CREEK RFPD						
24-1789	159,685.54	U Lane County						
	176,417.13	454140-241-5765010 (County Schools - annual distribution						
290-170	3,176.66	Lane County Public Safety LO						
290-170	31,766.56	Lane County Public Safety LO						
	371,045.89							
	784,076.15	Total Timber Sale Rev Collected						



Bank Name US Bank Oregon

LC MAIN Account Name

CREDIT(S)

ACH Credit(s)

Dollar Amount Transaction Details

\$555,668.22 ENTRY DESCRIPTION: HVYEQPRNTL COMPANY ID: 9302015091 COMPANY NAME: OR REVENUE DEPT SEC CODE: CCD

INDIVIDUAL ID: HRT020 EFFECTIVE ENTRY DATE: 210721 ITEM TRACE: 042000017324438 TRANSACTION CODE: 22 INDIVIDUAL OR RECEIVING COMPANY NAME: Lane County ORIGINATING BANK NAME: U.S. BANK NATIONAL ASSOCÍATION

Bank Reference: 212010073244380Y00

Transaction Reference: HRT020

Subtotal: 1 ACH Credit(s)

\$555.668.22

Heavy Equipment Rental Tax funds were received on 02/10/2021 and in accordance to Oregon House Bill 4139 (HB 4139) is being distributed following ORS 311.390 distribution percentage schedule.

Activity Date: 07/21/2021



Fund Revenue Distribution For Period

ANE COUNTY			
ANE COUNTY			
24-1789 LANE COUNTY			
24-1789-27101	Revenue	2020	\$43,631.49
		2019	\$10,914.72
		2018	\$8,819.46
		2017	\$19,263.76
		2016	\$720.50
		2015	\$440.30
		2014	\$45.94
		2013	\$107.94
		2012	\$39.15
		2011	\$1.77
		2010	(\$7.37
		2009	\$6.09
		2008	\$31.96
		2007	\$6.53
		2006	\$19.99
		2004	\$1.19
		2003	\$183.29
		2002	\$174.83
		2001	\$173.61
		2000	\$169.81
		1998	\$2.84
		1997	\$5.75
24-1789-27102	Interest Revenue	2020	\$2,139.76
24-1103-21102	interest revenue	2019	\$1,786.02
		2018	\$2,444.93
		2017	\$7,478.93
		2016	\$367.78
		2015	\$271.23
		2014	\$33.62
			\$33.62 \$91.77
		2013	
		2012	\$36.81
		2011	\$1.94
		2010	(\$8.11
		2009	\$9.65
		2008	\$44.70
		2007	\$10.11
		2006	\$32.59
		2004	\$2.24
		2003	\$361.67
		2002	\$364.78
		2001	\$381.91
		2000	\$392.79
24-1789-27103	Refund Interest Revenue	2021	(\$31.12
		Fund Total:	\$100,967.55
24-1900 LATE FILING PENALTIES			
24-1900-27101	Revenue	2020	\$439.84
		2019	\$95.10
		2018	\$71.45
		2017	\$136.84
		2016	\$5.40
Run: 8/5/2021 9:45:03 AM	ASC0150 [Ascend_Prod_Rpt]		Page



Fund Revenue Distribution For Period

District	Fund	Account	Description	Year	Period Revenue
		24-1900-27101	Revenue	2015	\$3.04
				2014	\$0.31
				2013	\$0.74
				2012	\$0.28
				2011	\$0.01
				2010	(\$0.06)
				2009	\$0.06
				2008	\$0.28
				2007	\$0.06
				2006	\$0.15
				2004	\$0.01
				2003	\$0.97
				2002	\$1.07
				2001	\$2.07
		24-1900-27102	Interest Revenue	2020	\$21.63
				2019	\$15.57
				2018	\$19.83
				2017	\$53.12
				2016	\$2.75
				2015	\$1.87
				2014	\$0.24
				2013	\$0.64
				2012	\$0.28
				2011	\$0.02
				2010	(\$0.07)
				2009	\$0.09
				2008	\$0.39
				2007	\$0.09
				2006	\$0.24
				2004	\$0.02
				2003	\$1.91
				2002	\$2.24
				2001	\$4.55
		24-1900-27103	Refund Interest Revenue	2021	(\$0.31)
				Fund Total:	\$882.72
	242-57	66015 LANE COUNTY EXT SVC LOCA	L OPTION		
		242-5766015-27101	Revenue	2020	\$516.53
				2019	\$129.13
				2018	\$104.26
				2017	\$228.25
				2016	\$8.54
		242-5766015-27102	Interest Revenue	2020	\$25.33
				2019	\$21.12
				2018	\$28.91
				2017	\$88.57
				2016	\$4.36
		242-5766015-27103	Refund Interest Revenue	2021	(\$0.37)
	200 47	06 LANE COUNTY LOCAL OPTION		Fund Total:	\$1,154.63
	290-17	290-1706-27101	Revenue	2020	\$18,938.46
				2019	\$4,734.36
				2018	\$3,580.46
					. ,





Run: 8/5/2021 9:45:03 AM

Fund Revenue Distribution For Period

District	Fund	Account	Description	Year	Period Revenue
		290-1706-27101	Revenue	2017	\$5,781.37
				2016	\$215.88
				2015	\$189.88
				2014	\$19.72
				2013	\$45.93
		290-1706-27102	Interest Revenue	2020	\$928.79
				2019	\$774.71
				2018	\$992.56
				2017	\$2,244.56
				2016	\$110.17
				2015	\$116.98
				2014	\$14.44
				2013	\$39.05
		290-1706-27103	Refund Interest Revenue	2021	(\$13.50)
				Fund Total:	\$38,713.82
	36-170				
		36-1706-27101	Revenue	2014	\$3.79
				2013	\$9.14
				2012	\$3.41
				2011	\$0.16
				2010	(\$0.66)
				2009	\$0.57
				2008	\$3.04
				2007	\$0.63
				2006	\$2.04
				2004	\$0.12
				2003	\$22.42
				2002	\$22.92
				2001	\$24.10
				2000	\$22.70
				1998	\$0.44
				1997	\$1.23
		36-1706-27102	Interest Revenue	2014	\$2.78
				2013	\$7.77
				2012	\$3.21
				2011	\$0.17
				2010	(\$0.72)
				2009	\$0.89
				2008	\$4.28
				2007	\$0.97
				2006	\$3.33
				2004	\$0.23
				2003	\$44.24
				2002	\$47.82
				2001	\$53.01
				2000	\$52.51
				Fund Total:	\$336.54
	64-000	0 NOTI LIGHTING			
		64-0000-27101	Revenue	2018	\$0.06
				2016	\$0.01
				2015	\$0.01
				2003	\$0.01



Run: 8/5/2021 9:45:03 AM

Fund Revenue Distribution For Period

From 07-01-2021 To 07-31-2021

istrict Fund	Account	Description	Year	Period Revenue
	64-0000-27101	Revenue	2002	\$0.01
			2001	\$0.01
			2000	\$0.01
	64-0000-27102	Interest Revenue	2003	\$0.03
			2002	\$0.03
			2001	\$0.03
			2000	\$0.02
			Fund Total:	\$0.23
			District Total:	\$142,055.49
			Totals by Year: 2021	(\$45.30
			2020	\$66,641.8
			2019	\$18,470.7
			2018	\$16,061.9
			2017	\$35,275.4
			2016	\$1,435.3
			2015	\$1,023.3
			2014	\$120.8
			2013	\$302.9
			2012	\$83.7
			2011	\$4.0
			2010	(\$16.9
			2009	\$17.3
			2008	\$84.6
			2007	\$18.3
			2006	\$58.3
			2004	\$3.8
			2003	\$614.5
			2002	\$613.7
			2001	\$639.2
			2000	\$637.8
			1998	\$3.2

\$6.98

1997



Fund Revenue Distribution For Period

District	Fund	Account	Description	Year	Period Revenue
LANE C	OUNTY	- MISCELLANEOUS REVENUE			
	01-900	0 PREPAYMENTS			
		01-9000-27101-011	Prepay Suspense	2021	(\$2,174.15)
		01-9000-27101-024	Prepay Plat	2021	\$23,212.08
		01-9000-27101-025	Prepay Farm Deferrals	2021	\$7,782.28
		01-9000-27101-033	Prepay Clerical Error	2021	\$12,375.03
				Fund Total:	\$41,195.24
	1001	REFUNDS & OVER/SHORT			
		01-0000-11002	Over and Short	2021	\$15.10
		01-0000-27105	Refund	2021	(\$1,529,721.62)
	04.000	A LO DEVENUE		Fund Total:	(\$1,529,706.52)
	24-000		D	2000	A 4 7 00 05
		24-0000-27101	Revenue	2020	\$1,768.85
				2019	\$278.75
				2018	\$157.62
				2017	\$80.00
				2016	\$837.78
				2015	\$149.86
				2014	\$40.00
				2013	\$60.00
				2011	\$15.42
				2010	\$20.00
				2009	\$40.00
		24-2710450-46652	Warrant Recording Fee Revenue	2020	\$2,830.15
				2019	\$446.00
				2018	\$252.20
				2017	\$128.00
				2016	\$106.08
				2015	\$64.00
				2014	\$64.00
				2013	\$96.00
				2011	\$24.68
				2010	\$32.00
				2009	\$64.00
		24-2710460-46652	HCSD Recording Fee Revenue	2016	\$69.62
				2015	\$42.00
				2014	\$42.00
				2013	\$63.00
				2011	\$12.34
				2010	\$16.00
				2009	\$32.00
	24-010	9 LC - MISC FEES		Fund Total:	\$7,832.35
	2 4 -010	24-0109-43370-040	Foreclosure Fee	2016	\$275.00
		27 0103-43010-040	1 diediosule i ee	2015	\$275.00 \$225.00
		24-0109-44450-010	Public Information(Admin)	2013	\$225.00 \$1.00
		24-0109-44450-020	Public Information(PTM)	2021	\$1.00 \$62.50
		24-0109-44450-020	Public Information(PTM) Public Information(Appraisal)	2021	\$595.00
		24-0109-44450-080 24-0109-46684-020		2021	
		24-0109-48985-040	AT Application Fee Bank Return Item Fee	2021	\$1,330.00 \$140.00
		2 4- 0103-40303-040	Dalik Retuili itelli Fee	2020	\$140.00 \$70.00
				2019	φ/ υ.υυ



Fund Revenue Distribution For Period

From 07-01-2021 To 07-31-2021

District	Fund	Account	Description		Year	Period Revenue
		24-0109-48985-040	Bank Return Item Fee		2018	\$70.00
				Fund	d Total:	\$2,768.50
				Distric	t Total:	(\$1,477,910.43)
				Totals by Year:	2021	(\$1,486,522.78)
					2020	\$4,739.00
					2019	\$794.75
					2018	\$479.82
					2017	\$208.00
					2016	\$1,288.48
					2015	\$480.86
					2014	\$146.00
					2013	\$219.00
					2011	\$52.44
					2010	\$68.00

2009

\$136.00



Run: 8/5/2021 9:45:03 AM

LANE COUNTY

Fund Revenue Distribution For Period

From 07-01-2021 To 07-31-2021

District	Fund	Account	Description	Year	Period Revenue
STATE (OF OREG	ON			
	56-0000	CAFR INTEREST TIER 1			
		56-0000-27102	Interest Revenue	2020	\$11,520.92
				2019	\$9,458.21
				2018	\$12,651.30
				2017	\$38,319.95
				2016	\$1,723.93
				2015	\$1,362.04
				2014	\$174.09
				2013	\$471.40
				2012	\$178.98
				2011	\$9.58
				2010	(\$51.27)
				2009	\$36.63
				2008	\$222.07
				2007	\$50.07
				2006	\$165.72
				2004	\$11.33
				2003	\$1,824.83
				2002	\$1,793.06
				2001	\$1,854.43
				2000	\$1,902.89
				Fund Total:	\$83,680.16
	56-0001	CAFR INTEREST TIER 2			
		56-0001-27102	Interest Revenue	2020	\$3,999.92
				2019	\$3,308.64
				2018	\$4,483.15
				2017	\$13,578.22
				2016	\$611.99
				2015	\$481.95
				2014	\$61.65
				2013	\$168.79
				2012	\$66.47
				2011	\$3.48
				2010	(\$15.98)
				2009	\$16.51
				2008	\$78.17
				2007	\$17.63
				2006	\$59.64
				2004	\$4.20
				2003	\$680.47
				2002	\$626.81
				2001	\$664.43
				2000	\$660.65
				Fund Total:	\$29,556.79

Page 1



Run: 8/5/2021 9:45:03 AM

LANE COUNTY

Fund Revenue Distribution For Period

From 07-01-2021 To 07-31-2021

istrict	Fund	Account	Description	Year	Period Revenue
				District Total:	\$113,236.95
				Totals by Year: 2020	\$15,520.84
				2019	\$12,766.85
				2018	\$17,134.45
				2017	\$51,898.17
				2016	\$2,335.92
				2015	\$1,843.99
				2014	\$235.74
				2013	\$640.19
				2012	\$245.45
				2011	\$13.06
				2010	(\$67.25)
				2009	\$53.14
				2008	\$300.24
				2007	\$67.70
				2006	\$225.36
				2004	\$15.53
				2003	\$2,505.30

2002

2001

2000

\$2,419.87

\$2,518.86

\$2,563.54



District F	und	Account	Description	Year	Period Revenue
CITY OF C	OBUR	G			
5	0-5005	CITY OF COBURG			
		50-5005-27101	Revenue	2020	\$816.85
				2019	\$199.13
				2018	\$149.11
				2017	\$309.34
				2016	\$11.56
				2015	\$6.96
				2014	\$0.60
				2013	\$1.47
				2012	\$0.60
				2011	\$0.03
				2010	(\$0.11)
				2009	\$0.09
				2008	\$0.54
				2007	\$0.11
				2006	\$0.34
				2004	\$0.02
				2003	\$3.42
				2002	\$2.90
				2001	\$2.92
				2000	\$2.62
				1998	\$0.04
				1997	\$0.08
		50-5005-27102	Interest Revenue	2020	\$25.93
				2019	\$21.22
				2018	\$26.95
				2017	\$77.89
				2016	\$4.03
				2015	\$2.80
				2014	\$0.28
				2013	\$0.80
				2012	\$0.37
				2011	\$0.02
				2010	(\$0.08)
				2009	\$0.09
				2008	\$0.49
				2007	\$0.11
				2006	\$0.36
				2004	\$0.02
				2003	\$4.36
				2002	\$3.92
				2001	\$4.16
				2000	\$3.92
		50-5005-27103	Refund Interest Revenue	2021	(\$0.58)
				Fund Total:	\$1,685.68



Run: 8/5/2021 9:45:03 AM

LANE COUNTY

Fund Revenue Distribution For Period

From 07-01-2021 To 07-31-2021

District Fund	Account	Description	Year	Period Revenue
			District Total:	\$1,685.68
			Totals by Year: 2021	(\$0.58)
			2020	\$842.78
			2019	\$220.35
			2018	\$176.06
			2017	\$387.23
			2016	\$15.59
			2015	\$9.76
			2014	\$0.88
			2013	\$2.27
			2012	\$0.97
			2011	\$0.05
			2010	(\$0.19)
			2009	\$0.18
			2008	\$1.03
			2007	\$0.22
			2006	\$0.70
			2004	\$0.04
			2003	\$7.78
			2002	\$6.82
			2001	\$7.08

2000

1998

1997

\$6.54

\$0.04

\$0.08



District	Fund	Account	Description	Year	Period Revenue
CITY OF	COTTA	GE GROVE			
	50-5010	CITY OF COTTAGE GROVE			
		50-5010-27101	Revenue	2020	\$4,945.88
				2019	\$1,230.18
				2018	\$992.83
				2017	\$2,167.91
				2016	\$81.69
				2015	\$49.94
				2014	\$5.24
				2013	\$12.31
				2012	\$4.47
				2011	\$0.21
				2010	(\$0.86)
				2009	\$0.69
				2008	\$3.71
				2007	\$0.76
				2006	\$2.26
				2004	\$0.12
				2003	\$16.11
				2002	\$18.11
				2001	\$18.05
				2000	\$17.74
				1998	\$0.36
				1997	\$0.86
		50-5010-27102	Interest Revenue	2020	\$157.00
				2019	\$131.00
				2018	\$179.26
				2017	\$545.69
				2016	\$28.36
				2015	\$20.15
				2014	\$2.49
				2013	\$6.76
				2012	\$2.72
				2011	\$0.15
				2010	(\$0.59)
				2009	\$0.76
				2008	\$3.36
				2007	\$0.76
				2006	\$2.38
				2004	\$0.15
				2003	\$20.57
				2002	\$24.44
				2001	\$25.68
				2000	\$26.54
		50-5010-27103	Refund Interest Revenue	2021	(\$3.53)
				Fund Total:	\$10,742.67



Fund Revenue Distribution For Period From 07-01-2021 To 07-31-2021

District Fund Account Description Year Period Revenue

Distric	t Total:	\$10,742.67
Totals by Year:	2021	(\$3.53)
	2020	\$5,102.88
	2019	\$1,361.18
	2018	\$1,172.09
	2017	\$2,713.60
	2016	\$110.05
	2015	\$70.09
	2014	\$7.73
	2013	\$19.07
	2012	\$7.19
	2011	\$0.36
	2010	(\$1.45)
	2009	\$1.45
	2008	\$7.07
	2007	\$1.52
	2006	\$4.64
	2004	\$0.27
	2003	\$36.68
	2002	\$42.55
	2001	\$43.73
	2000	\$44.28
	1998	\$0.36
	1997	\$0.86



Fund Revenue Distribution For Period

District Fund	Account	Description	Year	Period Revenue
CITY OF CRES	WELL			
50-50	15 CITY OF CRESWELL			
	50-5015-27101	Revenue	2020	\$1,061.37
			2019	\$268.06
			2018	\$214.16
			2017	\$460.74
			2016	\$17.23
			2015	\$10.46
			2014	\$1.09
			2013	\$2.58
			2012	\$0.94
			2011	\$0.04
			2010	(\$0.18)
			2009	\$0.13
			2008	\$0.72
			2007	\$0.14
			2006	\$0.40
			2004	\$0.02
			2003	\$2.99
			2002	\$2.64
			2001	\$2.51
			2000	\$2.38
			1998	\$0.04
			1997	\$0.06
	50-5015-27102	Interest Revenue	2020	\$33.67
			2019	\$28.57
			2018	\$38.66
			2017	\$115.99
			2016	\$5.99
			2015	\$4.21
			2014	\$0.52
			2013	\$1.43
			2012	\$0.57
			2011	\$0.03
			2010	(\$0.11)
			2009	\$0.15
			2008	\$0.62
			2007	\$0.14 \$0.43
			2006 2004	
			2004	\$0.03 \$3.82
			2003	\$3.82 \$3.56
			2002	\$3.56 \$3.57
			2001	\$3.56
	50-5015-27103	Refund Interest Revenue	2000	(\$0.75)
			Fund Total:	\$2,293.18



Fund Revenue Distribution For Period From 07-01-2021 To 07-31-2021

District Fund Account Description Year Period Revenue

Distric	t Total:	\$2,293.18
Totals by Year:	2021	(\$0.75)
	2020	\$1,095.04
	2019	\$296.63
	2018	\$252.82
	2017	\$576.73
	2016	\$23.22
	2015	\$14.67
	2014	\$1.61
	2013	\$4.01
	2012	\$1.51
	2011	\$0.07
	2010	(\$0.29)
	2009	\$0.28
	2008	\$1.34
	2007	\$0.28
	2006	\$0.83
	2004	\$0.05
	2003	\$6.81
	2002	\$6.20
	2001	\$6.08
	2000	\$5.94
	1998	\$0.04
	1997	\$0.06



Fund Revenue Distribution For Period From 07-01-2021 To 07-31-2021

District Fund	Account	Description	Year	Period Revenue
CITY OF EUGE	NE			
50-503	30 CITY OF EUGENE			
	50-5030-27101	Revenue	2020	\$128,756.79
			2019	\$32,069.16
			2018	\$26,117.05
			2017	\$55,676.00
			2016	\$2,092.02
			2015	\$1,270.78
			2014	\$131.64
			2013	\$311.06
			2012	\$112.73
			2011	\$5.14
			2010	(\$21.78)
			2009	\$18.58
			2008	\$88.74
			2007	\$18.62
			2006	\$62.41
			2004	\$3.97
			2003	\$595.41
			2002	\$510.46
			2001	\$512.67
			2000	\$480.69
			1998	\$7.16
			1997	\$15.18
	50-5030-27102	Interest Revenue	2020	\$4,087.31
			2019	\$3,415.36
			2018	\$4,715.22
			2017	\$14,014.25
			2016	\$725.36
			2015	\$512.15
			2014	\$62.23
			2013	\$170.83
			2012	\$68.38
			2011	\$3.60
			2010	(\$14.94)
			2009	\$19.67
			2008	\$81.73
			2007	\$18.54
			2006	\$65.70
			2004	\$4.73
			2003	\$759.97
			2002	\$688.97
			2001	\$729.65
			2000	\$719.34
	50-5030-27103	Refund Interest Revenue	2021	(\$91.94)

Fund Total:

\$279,590.59



Fund Revenue Distribution For Period

From 07-01-2021 To 07-31-2021

71311101	Fund	Account	Description	Year	Period Revenue
				District Total:	\$279,590.59
				Totals by Year: 2021	(\$91.94)
				2020	\$132,844.10
				2019	\$35,484.52
				2018	\$30,832.27
				2017	\$69,690.25
				2016	\$2,817.38
				2015	\$1,782.93
				2014	\$193.87
				2013	\$481.89
				2012	\$181.11
				2011	\$8.74
				2010	(\$36.72)
				2009	\$38.25
				2008	\$170.47
				2007	\$37.16
				2006	\$128.11
				2004	\$8.70
				2003	\$1,355.38
				2002	\$1,199.43
				2001	\$1,242.32

2000

1998

1997

\$1,200.03

\$7.16

\$15.18



Fund Revenue Distribution For Period

District F	und Account	Description	Year	Period Revenue
CITY OF FI	LORENCE			
5	0-5035 CITY OF FLORENCE			
	50-5035-27101	Revenue	2020	\$2,859.58
			2019	\$716.07
			2018	\$578.31
			2017	\$1,274.47
			2016	\$48.09
			2015	\$29.62
			2014	\$3.29
			2013	\$8.16
			2012	\$2.61
			2011	\$0.12
			2010	(\$0.57)
			2009	\$0.47
			2008	\$2.43
			2007	\$0.50
			2006	\$1.52
			2004	\$0.09
			2003	\$13.78
			2002	\$12.94
			2001	\$13.45
			2000	\$13.29
			1998	\$0.24
			1997	\$0.50
	50-5035-27102	Interest Revenue	2020	\$90.79
			2019	\$76.27
			2018	\$104.39
			2017	\$320.82
			2016	\$16.69
			2015	\$11.94
			2014	\$1.55
			2013	\$4.48
			2012	\$1.59
			2011	\$0.08
			2010	(\$0.39)
			2009	\$0.49
			2008	\$2.19
			2007	\$0.49
			2006	\$1.61
			2004	\$0.11
			2003	\$17.59
			2002	\$17.47
			2001	\$19.14
			2000	\$19.88
	50-5035-27103	Refund Interest Revenue	2021	(\$2.04)
			Fund Total:	\$6,284.10



Fund Revenue Distribution For Period From 07-01-2021 To 07-31-2021

District Fund Account Description Year Period Revenue

Distric	t Total:	\$6,284.10
Totals by Year:	2021	(\$2.04)
	2020	\$2,950.37
	2019	\$792.34
	2018	\$682.70
	2017	\$1,595.29
	2016	\$64.78
	2015	\$41.56
	2014	\$4.84
	2013	\$12.64
	2012	\$4.20
	2011	\$0.20
	2010	(\$0.96)
	2009	\$0.96
	2008	\$4.62
	2007	\$0.99
	2006	\$3.13
	2004	\$0.20
	2003	\$31.37
	2002	\$30.41
	2001	\$32.59
	2000	\$33.17
	1998	\$0.24
	1997	\$0.50



District	Fund	Account	Description	Year	Period Revenue
CITY OF	JUNCTI	ON CITY			
	50-5040	CITY OF JUNCTION CITY			
		50-5040-27101	Revenue	2020	\$2,853.30
				2019	\$721.72
				2018	\$564.84
				2017	\$1,201.28
				2016	\$44.65
				2015	\$27.13
				2014	\$2.81
				2013	\$6.56
				2012	\$2.39
				2011	\$0.10
				2010	(\$0.43)
				2009	\$0.35
				2008	\$1.84
				2007	\$0.34
				2006	\$1.06
				2004	\$0.06
				2003	\$9.77
				2002	\$9.30
				2001	\$9.29
				2000	\$9.31
				1998	\$0.15
				1997	\$0.30
		50-5040-27102	Interest Revenue	2020	\$90.58
				2019	\$76.88
				2018	\$101.99
				2017	\$302.35
				2016	\$15.51
				2015	\$10.94
				2014	\$1.32
				2013	\$3.62
				2012	\$1.45
				2011	\$0.08
				2010	(\$0.30)
				2009	\$0.37
				2008	\$1.56
				2007	\$0.35
				2006	\$1.12
				2004	\$0.08
				2003	\$12.47
				2002	\$12.55
				2001	\$13.22
				2000	\$13.93
		50-5040-27103	Refund Interest Revenue	2021	(\$2.03)
				Fund Total:	\$6,124.16



Fund Revenue Distribution For Period

From 07-01-2021 To 07-31-2021

District Fund Accou	unt Description	Year	Period Revenue
		District Total:	\$6,124.16
		Totals by Year: 2021	(\$2.03)
		2020	\$2,943.88
		2019	\$798.60
		2018	\$666.83
		2017	\$1,503.63
		2016	\$60.16
		2015	\$38.07
		2014	\$4.13
		2013	\$10.18
		2012	\$3.84
		2011	\$0.18
		2010	(\$0.73
		2009	\$0.72
		2008	\$3.40
		2007	\$0.69
		2006	\$2.18
		2004	\$0.14
		2003	\$22.24
		2002	\$21.85
		2001	\$22.51

2000

1998

1997

\$23.24

\$0.15

\$0.30



District	Fund	Account	Description	Year	Period Revenue
CITY OF	LOWEL	L			
	50-504	CITY OF LOWELL			
		50-5045-27101	Revenue	2020	\$150.27
				2019	\$37.97
				2018	\$30.53
				2017	\$67.35
				2016	\$2.52
				2015	\$1.53
				2014	\$0.16
				2013	\$0.37
				2012	\$0.14
				2011	\$0.01
				2010	(\$0.03)
				2009	\$0.02
				2008	\$0.10
				2007	\$0.02
				2006	\$0.07
				2003	\$0.52
				2002	\$0.50
				2001	\$0.50
				2000	\$0.51
				1998	\$0.01
				1997	\$0.02
		50-5045-27102	Interest Revenue	2020	\$4.78
				2019	\$4.04
				2018	\$5.52
				2017	\$16.97
				2016	\$0.89
				2015	\$0.63
				2014	\$0.08
				2013	\$0.22
				2012	\$0.08
				2010	(\$0.02)
				2009	\$0.03
				2008 2007	\$0.08 \$0.02
				2006	\$0.07 \$0.67
				2003 2002	\$0.67 \$0.67
				2002	\$0.67 \$0.72
				2000	\$0.72 \$0.77
		50-5045-27103	Refund Interest Revenue	2021	(\$0.11)
				Fund Total:	\$329.20



Run: 8/5/2021 9:45:03 AM

LANE COUNTY

Fund Revenue Distribution For Period

From 07-01-2021 To 07-31-2021

istrict	Fund	Account	Description	Year	Period Revenue
				District Total:	\$329.20
				Totals by Year: 2021	(\$0.11)
				2020	\$155.05
				2019	\$42.01
				2018	\$36.05
				2017	\$84.32
				2016	\$3.41
				2015	\$2.16
				2014	\$0.24
				2013	\$0.59
				2012	\$0.22
				2011	\$0.01
				2010	(\$0.05)
				2009	\$0.05
				2008	\$0.18
				2007	\$0.04
				2006	\$0.14
				2003	\$1.19
				2002	\$1.17
				2001	\$1.22

2000

1998

1997

\$1.28

\$0.01

\$0.02



Fund Revenue Distribution For Period From 07-01-2021 To 07-31-2021

District Fu	nd Account	Description	Year	Period Revenue
CITY OF OA	KRIDGE			
50	-5050 CITY OF OAKRIDGE			
	50-5050-27101	Revenue	2020	\$1,105.67
			2019	\$279.03
			2018	\$222.83
			2017	\$489.09
			2016	\$18.36
			2015	\$11.25
			2014	\$1.26
			2013	\$3.02
			2012	\$1.11
			2011	\$0.05
			2010	(\$0.21)
			2009	\$0.18
			2008	\$0.93
			2007	\$0.18
			2006	\$0.57
			2004	\$0.03
			2003	\$5.38
			2002	\$5.28
			2001	\$5.37
			2000	\$5.36
			1998	\$0.10
			1997	\$0.21
	50-5050-27102	Interest Revenue	2020	\$35.10
			2019	\$29.74
			2018	\$40.22
			2017	\$123.12
			2016	\$6.36
			2015	\$4.51
			2014	\$0.62
			2013	\$1.66
			2012	\$0.68
			2011	\$0.04
			2010	(\$0.15)
			2009	\$0.19
			2008	\$0.81
			2007	\$0.18
			2006	\$0.60
			2004	\$0.04
			2003	\$6.86
			2002	\$7.12
			2001	\$7.64
		5 4 11 1 2 3	2000	\$8.02
	50-5050-27103	Refund Interest Revenue	2021	(\$0.78)
			Fund Total:	\$2,427.63

Page 1



Fund Revenue Distribution For Period From 07-01-2021 To 07-31-2021

District Fund Account Description Year Period Revenue

District Total:		\$2,427.63
Totals by Year: 2021		(\$0.78)
	2020	\$1,140.77
	2019	\$308.77
	2018	\$263.05
	2017	\$612.21
	2016	\$24.72
	2015	\$15.76
	2014	\$1.88
	2013	\$4.68
	2012	\$1.79
	2011	\$0.09
	2010	(\$0.36)
	2009	\$0.37
	2008	\$1.74
	2007	\$0.36
	2006	\$1.17
	2004	\$0.07
	2003	\$12.24
	2002	\$12.40
	2001	\$13.01
	2000	\$13.38
	1998	\$0.10
	1997	\$0.21



District Fu	nd Account	Description	Year	Period Revenue
CITY OF SPI	RINGFIELD			
50-	5055 CITY OF SPRINGFIELD			
	50-5055-27101	Revenue	2020	\$34,312.27
			2019	\$8,782.53
			2018	\$6,657.37
			2017	\$14,347.16
			2016	\$548.46
			2015	\$333.74
			2014	\$37.47
			2013	\$87.23
			2012	\$31.55
			2011	\$1.43
			2010	(\$5.92)
			2009	\$4.93
			2008	\$25.80
			2007	\$4.59
			2006	\$13.68
			2004	\$0.80
			2003	\$126.79
			2002	\$98.45
			2001	\$99.10
			2000	\$93.44
			1998	\$1.68
			1997	\$3.55
	50-5055-27102	Interest Revenue	2020	\$1,089.26
			2019	\$935.36
			2018	\$1,202.00
			2017	\$3,611.35
			2016	\$190.23
			2015	\$134.55
			2014	\$17.75
			2013	\$47.96
			2012	\$19.20
			2011	\$1.01
			2010	(\$4.03)
			2009	\$5.26
			2008	\$20.80
			2007	\$4.60
			2006	\$14.44
			2004	\$0.97
			2003	\$161.85
			2002	\$132.88
			2001	\$141.03
	E0 F0FF 07400	Defined late and Decree	2000	\$139.82
	50-5055-27103	Refund Interest Revenue	2021	(\$24.47)
			Fund Total:	\$73,447.92



Fund Revenue Distribution For Period

From 07-01-2021 To 07-31-2021

District Fund **Period Revenue** Account Description Year **District Total:** \$73,447.92 Totals by Year: 2021 (\$24.47) 2020 \$35,401.53 \$9,717.89 2019 2018 \$7,859.37 2017 \$17,958.51 \$738.69 2016 2015 \$468.29 2014 \$55.22 2013 \$135.19 2012 \$50.75 2011 \$2.44 2010 (\$9.95)2009 \$10.19 2008 \$46.60 2007 \$9.19 2006 \$28.12 2004 \$1.77

2003

2002

2001

2000

1998

1997

\$288.64

\$231.33

\$240.13

\$233.26

\$1.68

\$3.55



District	Fund	Account	Description	Year	Period Revenue
CITY OF	VENETA	A			
	50-5060				
		50-5060-27101	Revenue	2020	\$1,686.07
				2019	\$420.24
				2018	\$339.50
				2017	\$754.39
				2016	\$27.65
				2015	\$16.93
				2014	\$1.76
				2013	\$4.07
				2012	\$1.56
				2011	\$0.07
				2010	(\$0.29)
				2009	\$0.23
				2008	\$1.16
				2007	\$0.23
				2006	\$0.66
				2004	\$0.03
				2003	\$4.80
				2002	\$4.41
				2001	\$4.33
				2000	\$4.29
				1998	\$0.07
				1997	\$0.15
		50-5060-27102	Interest Revenue	2020	\$53.53
				2019	\$44.76
				2018	\$61.31
				2017	\$189.88
				2016	\$9.62
				2015	\$6.83
				2014	\$0.84
				2013	\$2.24
				2012	\$0.97
				2011	\$0.05
				2010	(\$0.20)
				2009	\$0.23
				2008	\$1.02
				2007	\$0.23
				2006	\$0.70
				2004	\$0.04
				2003	\$6.12
				2002	\$5.96
				2001	\$6.17
				2000	\$6.42
		50-5060-27103	Refund Interest Revenue	2021	(\$1.21)
				Fund Total:	\$3,667.82



District Fund

LANE COUNTY

Account

Fund Revenue Distribution For Period

Description

From 07-01-2021 To 07-31-2021

Distric	t Total:	\$3,667.82
Totals by Year:	2021	(\$1.21)
	2020	\$1,739.60
	2019	\$465.00
	2018	\$400.81
	2017	\$944.27
	2016	\$37.27
	2015	\$23.76
	2014	\$2.60
	2013	\$6.31
	2012	\$2.53
	2011	\$0.12
	2010	(\$0.49)
	2009	\$0.46
	2008	\$2.18
	2007	\$0.46
	2006	\$1.36
	2004	\$0.07
	2003	\$10.92
	2002	\$10.37
	2001	\$10.50
	2000	\$10.71
	1998	\$0.07
	1997	\$0.15

Year

Period Revenue



District	Fund	Account	Description	Year	Period Revenue
CITY OF	WESTF	IR			
	50-506	5 CITY OF WESTFIR			
		50-5065-27101	Revenue	2020	\$133.04
				2019	\$33.47
				2018	\$26.96
				2017	\$59.96
				2016	\$2.34
				2015	\$1.44
				2014	\$0.15
				2013	\$0.33
				2012	\$0.12
				2011	\$0.01
				2010	(\$0.03)
				2009	\$0.02
				2008	\$0.10
				2007	\$0.02
				2006	\$0.06
				2003	\$0.60
				2002	\$0.57
				2001	\$0.57
				2000	\$0.57
				1998	\$0.01
				1997	\$0.02
		50-5065-27102	Interest Revenue	2020	\$4.25
				2019	\$3.59
				2018	\$4.89
				2017	\$15.10
				2016	\$0.81
				2015	\$0.59
				2014	\$0.06
				2013	\$0.19
				2012	\$0.07
				2010	(\$0.02)
				2009	\$0.02
				2008	\$0.08
				2007	\$0.02
				2006	\$0.07
				2003	\$0.76
				2002	\$0.77
				2001	\$0.81
		50 5005 07406	B (11 ()) B	2000	\$0.85
		50-5065-27103	Refund Interest Revenue	2021	(\$0.09)
				Fund Total:	\$293.15



Run: 8/5/2021 9:45:03 AM

LANE COUNTY

Fund Revenue Distribution For Period

From 07-01-2021 To 07-31-2021

istrict	Fund	Account	Description	Year	Period Revenue
				District Total:	\$293.15
				Totals by Year: 2021	(\$0.09)
				2020	\$137.29
				2019	\$37.06
				2018	\$31.85
				2017	\$75.06
				2016	\$3.15
				2015	\$2.03
				2014	\$0.21
				2013	\$0.52
				2012	\$0.19
				2011	\$0.01
				2010	(\$0.05)
				2009	\$0.04
				2008	\$0.18
				2007	\$0.04
				2006	\$0.13
				2003	\$1.36
				2002	\$1.34
				2001	\$1.38

2000

1998

1997

\$1.42

\$0.01

\$0.02



Fund Revenue Distribution For Period

District Fund	Account	Description	Year	Period Revenue
DO NOT USE - S	EE CIFLO			_
50-504	2 CITY OF FLORENCE - LOCAL OPTI	ON		
	50-5042-27101	Revenue	1998	\$0.02
			Fund Total:	\$0.02
			District Total:	\$0.02
			Totals by Year: 1998	\$0.02



Fund Revenue Distribution For Period

District Fund Account	Description	Year	Period Revenue
EUG TAX 13			
50-5036 EUG TAX 13			
50-5036-27101	Revenue	1997	\$0.01
		Fund Total:	\$0.01
		District Total:	\$0.01
		Totals by Year: 1997	\$0.01



Fund Revenue Distribution For Period

District Fund Account	Description	Year	Period Revenue			
EUGENE TD93-06						
50-5038 EUGENE TD93-06						
50-5038-27101	Revenue	1997	\$0.02			
		Fund Total:	\$0.02			
		District Total:	\$0.02			
		Totals by Year: 1997	\$0.02			



District Fund Account	Description	Year	Period Revenue
BAILEY SPENCER RURAL FIRE PROTECTION DIS			
60-6004 BAILEY SPENCER RFPD			
60-6004-27101	Revenue	2020	\$144.37
		2019	\$36.39
		2018	\$29.58
		2017	\$64.29
		2016	\$2.36
		2015	\$1.42
		2014	\$0.16
		2013	\$0.36
		2012	\$0.13
		2011	\$0.01
		2010	(\$0.03)
		2009	\$0.03
		2008	\$0.10
		2007	\$0.02
		2006	\$0.06
		2003	\$0.59
		2002	\$0.58
		2001	\$0.57
		2000	\$0.57
		1998	\$0.01
		1997	\$0.02
60-6004-27102	Interest Revenue	2020	\$4.57
		2019	\$3.90
		2018	\$5.35
		2017	\$16.18
		2016	\$0.81
		2015	\$0.59
		2014	\$0.06
		2013	\$0.19
		2012	\$0.07
		2010	(\$0.02)
		2009	\$0.02
		2008	\$0.08
		2007	\$0.02
		2006	\$0.07
		2003	\$0.76
		2002	\$0.78
		2001	\$0.81
	5 () () ()	2000	\$0.85
60-6004-27103	Refund Interest Revenue	2021	(\$0.10)
		Fund Total:	\$316.58



Run: 8/5/2021 9:45:03 AM

LANE COUNTY

Fund Revenue Distribution For Period

From 07-01-2021 To 07-31-2021

District	Fund	Account	Description	,	Year	Period Revenue
				District T	otal:	\$316.58
				Totals by Year: 2	2021	(\$0.10)
					2020	\$148.94
				2	2019	\$40.29
				2	2018	\$34.93
				2	2017	\$80.47
				2	2016	\$3.17
				2	2015	\$2.01
				2	2014	\$0.22
				2	2013	\$0.55
				2	2012	\$0.20
				2	2011	\$0.01
				2	2010	(\$0.05)
				2	2009	\$0.05
				2	2008	\$0.18
				2	2007	\$0.04
				2	2006	\$0.13
				2	2003	\$1.35
				2	2002	\$1.36
				2	2001	\$1.38

2000

1998

1997

\$1.42

\$0.01

\$0.02



District Fund	Account	Description	Year	Period Revenue
COBURG RURA	L FIRE PROTECTION DISTRICT			
60-600	8 COBURG RFPD			
	60-6008-27101	Revenue	2020	\$699.42
			2019	\$172.20
			2018	\$133.70
			2017	\$243.43
			2016	\$9.07
			2015	\$5.51
			2014	\$0.56
			2013	\$1.24
			2012	\$0.48
			2011	\$0.02
			2010	(\$0.09)
			2009	\$0.07
			2008	\$0.42
			2007	\$0.08
			2006	\$0.25
			2004	\$0.01
			2003	\$2.46
			2002	\$2.19
			2001	\$2.19
			2000	\$2.17
			1998	\$0.03
			1997	\$0.07
	60-6008-27102	Interest Revenue	2020	\$22.21
	00 0000 202		2019	\$18.30
			2018	\$24.15
			2017	\$61.28
			2016	\$3.15
			2015	\$2.22
			2014	\$0.26
			2013	\$0.67
			2012	\$0.30
			2011	\$0.02
			2010	(\$0.07)
			2009	\$0.09
			2008	\$0.37
			2007	\$0.08
			2006	\$0.27
			2004	\$0.02
			2003	\$3.14
			2002	\$2.95
			2002	\$3.11
			2000	\$3.11
	60-6008-27103	Refund Interest Revenue	2021	(\$0.50)
	00-0006-27103	Refund interest Revenue	_	
60 600	O CODUDO DEDO DOMO		Fund Total:	\$1,420.74
62-600	8 COBURG RFPD - BOND 62-6008-27101	Revenue	2017	\$31.07
			2016	\$1.04
			2015	\$0.65
			2014	\$0.08
			2013	\$0.21



Fund Revenue Distribution For Period

COUNTY			From 07-01-2021 To 07-31-2021		
District F	und	Account	Description	Year	Period Revenue
		62-6008-27101	Revenue	2012	\$0.09
				2010	(\$0.02)
				2009	\$0.01
				2008	\$0.08
				2007	\$0.02
				2006	\$0.06
				2004	\$0.01
				2003	\$0.84
				2000	\$0.13
		00 0000 07400	1	1997	\$0.01
		62-6008-27102	Interest Revenue	2017	\$7.82
				2016	\$0.36
				2015 2014	\$0.25 \$0.04
				2014	\$0.04 \$0.12
				2013	\$0.12 \$0.05
				2012	(\$0.01)
				2009	\$0.02
				2008	\$0.08
				2007	\$0.02
				2006	\$0.07
				2004	\$0.01
				2003	\$1.07
				2000	\$0.19
				Fund Total:	\$44.37
				District Total:	\$1,465.11
				Totals by Year: 2021	(\$0.50)
				2020	\$721.63
				2019	\$190.50
				2018	\$157.85
				2017	\$343.60
				2016	\$13.62
				2015	\$8.63
				2014	\$0.94
				2013	\$2.24
				2012	\$0.92
				2011	\$0.04
				2010	(\$0.19)
				2009	\$0.19
				2008	\$0.95
				2007	\$0.20
				2006	\$0.65
				2004	\$0.05
				2003	\$7.51
				2002	\$5.14
				2001	\$5.30
				2000	\$5.73
				1998	\$0.03
				1997	\$0.08



Fund Revenue Distribution For Period

District	Fund	Account	Description	Year	Period Revenue
CRESW	ELL RUF	RAL FIRE PROTECTION DISTRICT			
	60-6012	2 CRESWELL RFPD			
		60-6012-27101	Revenue	2002	\$2.44
				2001	\$2.39
				2000	\$2.32
				1998	\$0.04
				1997	\$0.08
		60-6012-27102	Interest Revenue	2002	\$3.29
				2001	\$3.40
				2000	\$3.47
				Fund Total	\$17.43
				District Total	\$17.43
				Totals by Year: 2002	\$5.73
				2001	\$5.79
				2000	\$5.79
				1998	\$0.04
				1997	\$0.08



District	Fund	Account	Description	Year	Period Revenue
DEXTER	RURAL	FIRE PROTECTION DISTRICT			
	60-6020	DEXTER RFPD			
		60-6020-27101	Revenue	2020	\$370.73
				2019	\$91.84
				2018	\$73.97
				2017	\$165.06
				2016	\$6.13
				2015	\$3.75
				2014	\$0.39
				2013	\$0.90
				2012	\$0.33
				2011	\$0.02
				2010	(\$0.08)
				2009	\$0.06
				2008	\$0.34
				2007	\$0.07
				2006	\$0.14
				2004	\$0.01
				2003	\$1.34
				2002	\$1.13
				2001	\$1.14
				2000	\$1.15
				1998	\$0.02
				1997	\$0.04
		60-6020-27102	Interest Revenue	2020	\$11.74
				2019	\$9.76
				2018	\$13.35
				2017	\$41.55
				2016	\$2.13
				2015	\$1.50
				2014	\$0.18
				2013	\$0.50
				2012	\$0.20
				2011	\$0.01
				2010	(\$0.04)
				2009	\$0.07
				2008	\$0.31
				2007	\$0.07
				2006	\$0.16
				2004	\$0.01
				2003	\$1.72
				2002	\$1.53
				2001	\$1.63
				2000	\$1.71
		60-6020-27103	Refund Interest Revenue	2021	(\$0.26)
				Fund Total:	\$806.31



Account

District Fund

Fund Revenue Distribution For Period

Description

From 07-01-2021 To 07-31-2021

Distric	t Total:	\$806.31
Totals by Year:	2021	(\$0.26)
	2020	\$382.47
	2019	\$101.60
	2018	\$87.32
	2017	\$206.61
	2016	\$8.26
	2015	\$5.25
	2014	\$0.57
	2013	\$1.40
	2012	\$0.53
	2011	\$0.03
	2010	(\$0.12)
	2009	\$0.13
	2008	\$0.65
	2007	\$0.14
	2006	\$0.30
	2004	\$0.02
	2003	\$3.06
	2002	\$2.66
	2001	\$2.77
	2000	\$2.86
	1998	\$0.02
	1997	\$0.04

Year

Period Revenue



Fund Revenue Distribution For Period

District Fund	Account	Description	Year	Period Revenue		
DO NOT USE - SEE FDLOWRFPD						
60-6087	LOWELL RFPD - GAP BOND					
	60-6087-27101	Revenue	1998	\$0.01		
			Fund Total:	\$0.01		
			District Total:	\$0.01		
			Totals by Year: 1998	\$0.01		



Fund Revenue Distribution For Period From 07-01-2021 To 07-31-2021

District Fund	Account	Description	Year	Period Revenue
EUGENE RURA	FIRE PROTECTION DISTRICT 1			
60-602	8 EUGENE RFPD 1			
	60-6028-27101	Revenue	2020	\$401.10
			2019	\$99.77
			2018	\$81.06
			2017	\$175.93
			2016	\$6.60
			2015	\$4.02
			2014	\$0.40
			2013	\$0.88
			2012	\$0.27
			2011	\$0.01
			2010	(\$0.04)
			2009	\$0.04
			2008	\$0.23
			2007	\$0.06
			2006	\$0.18
			2004	\$0.01
			2003	\$1.62
			2002	\$1.53
			2001	\$1.52
			2000	\$1.49
			1998	\$0.03
			1997	\$0.05
	60-6028-27102	Interest Revenue	2020	\$12.71
			2019	\$10.63
			2018	\$14.65
			2017	\$44.30
			2016	\$2.29
			2015	\$1.62
			2014	\$0.19
			2013	\$0.49
			2012	\$0.17
			2011	\$0.01
			2010	(\$0.03)
			2009	\$0.05
			2008	\$0.25
			2007	\$0.06
			2006	\$0.18
			2004	\$0.01
			2003	\$2.07
			2002	\$2.06
			2001	\$2.16
			2000	\$2.23
	60-6028-27103	Refund Interest Revenue	2021	(\$0.28)
			Fund Total:	\$872.58

Page 1



Fund Revenue Distribution For Period From 07-01-2021 To 07-31-2021

District Fund Account Description Year Period Revenue

District Total:		\$872.58
Totals by Year:	2021	(\$0.28)
	2020	\$413.81
	2019	\$110.40
	2018	\$95.71
	2017	\$220.23
	2016	\$8.89
	2015	\$5.64
	2014	\$0.59
	2013	\$1.37
	2012	\$0.44
	2011	\$0.02
	2010	(\$0.07)
	2009	\$0.09
	2008	\$0.48
	2007	\$0.12
	2006	\$0.36
	2004	\$0.02
	2003	\$3.69
	2002	\$3.59
	2001	\$3.68
	2000	\$3.72
	1998	\$0.03
	1997	\$0.05



District F	und	Account	Description	Year	Period Revenue
GOSHEN R	RURAL	FIRE PROTECTION DISTRICT			
60	0-6032	GOSHEN RFPD			
		60-6032-27101	Revenue	2020	\$553.96
				2019	\$174.44
				2018	\$141.14
				2017	\$311.11
				2016	\$11.78
				2015	\$7.18
				2014	\$0.75
				2013	\$1.78
				2012	\$0.64
				2011	\$0.02
				2010	(\$0.10)
				2009	\$0.07
				2008	\$0.41
				2007	\$0.08
				2006	\$0.24
				2004	\$0.01
				2003	\$2.23
				2002	\$2.19
				2001	\$2.17
				2000	\$2.11
				1998	\$0.04
				1997	\$0.07
		60-6032-27102	Interest Revenue	2020	\$17.59
				2019	\$18.57
				2018	\$25.48
				2017	\$78.32
				2016	\$4.10
				2015	\$2.88
				2014	\$0.34
				2013	\$0.96
				2012	\$0.39
				2011	\$0.02
				2010	(\$0.06)
				2009	\$0.09
				2008	\$0.37
				2007	\$0.08
				2006	\$0.25
				2004	\$0.02
				2003	\$2.85
				2002	\$2.96
				2001	\$3.09
				2000	\$3.15
		60-6032-27103	Refund Interest Revenue	2021	(\$0.39)
				Fund Total:	\$1,373.38



Fund Revenue Distribution For Period

From 07-01-2021 To 07-31-2021

District Fund Account Description Year Period Revenue

Distric	t Total:	\$1,373.38
Totals by Year:	2021	(\$0.39)
	2020	\$571.55
	2019	\$193.01
	2018	\$166.62
	2017	\$389.43
	2016	\$15.88
	2015	\$10.06
	2014	\$1.09
	2013	\$2.74
	2012	\$1.03
	2011	\$0.04
	2010	(\$0.16)
	2009	\$0.16
	2008	\$0.78
	2007	\$0.16
	2006	\$0.49
	2004	\$0.03
	2003	\$5.08
	2002	\$5.15
	2001	\$5.26
	2000	\$5.26
	1998	\$0.04
	1997	\$0.07



Fund Revenue Distribution For Period From 07-01-2021 To 07-31-2021

District Fund Account Description Year **Period Revenue** HAZELDELL RURAL FIRE PROTECTION DISTRICT 60-6034 HAZELDELL RFPD 60-6034-27101 Revenue 2020 \$164.85 2019 \$40.85 2018 \$33.13 2017 \$73.15 2016 \$2.72 2015 \$1.66 2014 \$0.12 2013 \$0.39 2012 \$0.15 2011 \$0.01 2010 (\$0.03)2009 \$0.03 2008 \$0.12 2007 \$0.02 2006 \$0.07 2003 \$0.63 60-6034-27102 Interest Revenue 2020 \$5.24 2019 \$4.35 2018 \$5.99 2017 \$18.41 2016 \$0.94 2015 \$0.67 2014 \$0.05 2013 \$0.22 2012 \$0.09 2010 (\$0.02)2009 \$0.03 2008 \$0.11 2007 \$0.02 2006 \$0.09 2004 \$0.01 2003 \$0.80 60-6034-27103 Refund Interest Revenue 2021 (\$0.12)

Fund Total:

\$354.75



Fund Revenue Distribution For Period

From 07-01-2021 To 07-31-2021

rict Fund	Account	Description	Year	Period Revenue
			District Total:	\$354.75
			Totals by Year: 2021	(\$0.12)
			2020	\$170.09
			2019	\$45.20
			2018	\$39.12
			2017	\$91.56
			2016	\$3.66
			2015	\$2.33
			2014	\$0.17
			2013	\$0.61
			2012	\$0.24
			2011	\$0.01
			2010	(\$0.05)
			2009	\$0.06
			2008	\$0.23
			2007	\$0.04
			2006	\$0.16

2004

2003

\$0.01

\$1.43



District Fund	d Account	Description	Year	Period Revenue
JUNCTION CI	TY RURAL FIRE PROTECTION DIST			
60-6	036 JUNCTION CITY RFPD			
	60-6036-27101	Revenue	2020	\$1,393.47
			2019	\$350.66
			2018	\$277.23
			2017	\$599.32
			2016	\$22.32
			2015	\$13.76
			2014	\$1.77
			2013	\$4.17
			2012	\$1.55
			2011	\$0.05
			2010	(\$0.20)
			2009	\$0.16
			2008	\$0.89
			2007	\$0.20
			2006	\$0.60
			2004	\$0.02
			2003	\$3.44
			2002	\$3.31
			2001	\$1.79
			2000	\$1.79
			1998	\$0.03
			1997	\$0.06
	60-6036-27102	Interest Revenue	2020	\$44.24
			2019	\$37.35
			2018	\$50.05
			2017	\$150.86
			2016	\$7.75
			2015	\$5.56
			2014	\$0.84
			2013	\$2.30
			2012	\$0.94
			2011	\$0.03
			2010	(\$0.14)
			2009	\$0.17
			2008	\$0.86
			2007	\$0.20
			2006	\$0.63
			2004	\$0.03
			2003	\$4.40
			2002	\$4.47
			2001	\$2.55
			2000	\$2.68
	60-6036-27103	Refund Interest Revenue	2021	(\$1.00)
			Fund Total:	\$2,991.16



Fund Revenue Distribution For Period From 07-01-2021 To 07-31-2021

District Fund Account Description Year Period Revenue

Distric	t Total:	\$2,991.16
Totals by Year:	2021	(\$1.00)
	2020	\$1,437.71
	2019	\$388.01
	2018	\$327.28
	2017	\$750.18
	2016	\$30.07
	2015	\$19.32
	2014	\$2.61
	2013	\$6.47
	2012	\$2.49
	2011	\$0.08
	2010	(\$0.34)
	2009	\$0.33
	2008	\$1.75
	2007	\$0.40
	2006	\$1.23
	2004	\$0.05
	2003	\$7.84
	2002	\$7.78
	2001	\$4.34
	2000	\$4.47
	1998	\$0.03
	1997	\$0.06



District Fu	nd Account	Description	Year	Period Revenue
LAKE CREE	K RURAL FIRE PROTECTION DIST			
60-	6039 LAKE CREEK RFPD			
	60-6039-27101	Revenue	2020	\$122.05
			2019	\$30.63
			2018	\$24.58
			2017	\$55.62
			2016	\$2.10
			2015	\$1.31
			2014	\$0.14
			2013	\$0.30
			2012	\$0.12
			2010	(\$0.03)
			2009	\$0.02
			2008	\$0.09
			2007	\$0.02
			2006	\$0.06
			2003	\$0.56
			2002	\$0.53
			2001	\$0.54
			2000	\$0.53
			1998	\$0.01
			1997	\$0.02
	60-6039-27102	Interest Revenue	2020	\$3.86
			2019	\$3.29
			2018	\$4.43
			2017	\$14.00
			2016	\$0.74
			2015	\$0.54
			2014	\$0.06
			2013	\$0.17
			2012	\$0.07
			2010	(\$0.01)
			2009	\$0.01
			2008	\$0.08
			2007	\$0.02
			2006	\$0.06
			2003	\$0.72
			2002	\$0.72
			2001	\$0.77
			2000	\$0.79
	60-6039-27103	Refund Interest Revenue	2021	(\$0.09)
			Fund Total:	\$269.43



Fund Revenue Distribution For Period

District Fund Account Period Revenue

From 07-01-2021 To 07-31-2021

Year Period Revenue

District Total:	\$269.43
Totals by Year: 2021	(\$0.09)
2020	\$125.91
2019	\$33.92
2018	\$29.01
2017	\$69.62
2016	\$2.84
2015	\$1.85
2014	\$0.20
2013	\$0.47
2012	\$0.19
2010	(\$0.04)
2009	\$0.03
2008	\$0.17
2007	\$0.04
2006	\$0.12
2003	\$1.28
2002	\$1.25
2001	\$1.31
2000	\$1.32
1998	\$0.01
1997	\$0.02



Run: 8/5/2021 9:45:03 AM

LANE COUNTY

Fund Revenue Distribution For Period

District F	und	Account	Description	Year	Period Revenue
LANE FIRE	AUTHO	PRITY			
6	0-6030	LANE COUNTY FIRE DISTRICT #1	_		
	(60-6030-27101	Revenue	2016	\$45.76
				2015	\$27.86
				2014	\$2.91
				2013	\$6.79
				2012	\$2.45
				2011	\$0.11
				2010	(\$0.46)
				2009	\$0.37
				2008	\$2.02
				2007	\$0.40
				2006	\$1.23
				2004	\$0.07
				2003	\$10.96
				2002	\$10.40
				2001	\$10.18
				2000	\$10.11
				1998	\$0.17
	,	00,0000,07400	latera et Daniero	1997	\$0.35
	,	60-6030-27102	Interest Revenue	2016	\$15.87
				2015	\$11.24
				2014	\$1.37
				2013	\$3.75
				2012	\$1.50
				2011	\$0.08
				2010	(\$0.32)
				2009	\$0.40
				2008 2007	\$1.80 \$0.41
				2007	\$1.30
				2006	
				2004	\$0.09 \$13.99
				2003	\$13.99 \$14.03
				2002	\$14.03 \$14.48
				2000	\$15.13
				2000	ψ10.10
				Fund Total:	\$226.80
6	0-6040	LANE FIRE AUTHORITY			
	(60-6040-27101	Revenue	2020	\$4,804.26
				2019	\$1,206.32
				2018	\$978.19
				2017	\$2,154.23
				2016	\$33.91
				2015	\$20.46
				2014	\$1.98
				2013	\$4.72
				2012	\$1.67
				2011	\$0.07
				2010	(\$0.34)
				2009	\$0.27
				2008	\$1.39
				2007	\$0.28



Fund Revenue Distribution For Period

District Fund	Account	Description	Year	Period Revenue
	60-6040-27101	Revenue	2006	\$0.87
			2004	\$0.05
			2003	\$8.08
			2002	\$7.79
			2001	\$7.71
			2000	\$7.67
			1998	\$0.13
			1997	\$0.27
	60-6040-27102	Interest Revenue	2020	\$152.54
			2019	\$128.48
			2018	\$176.63
			2017	\$542.24
			2016	\$11.76
			2015	\$8.26
			2014	\$0.94
			2013	\$2.59
			2012	\$1.02
			2011	\$0.05
			2010	(\$0.23)
			2009	\$0.28
			2008	\$1.26
			2007	\$0.29
			2006	\$0.92
			2004	\$0.06
			2003	\$10.32
			2002	\$10.51
			2001	\$10.97
			2000	\$11.48
	60-6040-27103	Refund Interest Revenue	2021	(\$3.43)
			Fund Total:	\$10,306.92



Fund Revenue Distribution For Period

From 07-01-2021 To 07-31-2021

District Fund Account Description Year Period Revenue

District Total:		\$10,533.72
Totals by Year:	2021	(\$3.43)
	2020	\$4,956.80
	2019	\$1,334.80
	2018	\$1,154.82
	2017	\$2,696.47
	2016	\$107.30
	2015	\$67.82
	2014	\$7.20
	2013	\$17.85
	2012	\$6.64
	2011	\$0.31
	2010	(\$1.35)
	2009	\$1.32
	2008	\$6.47
	2007	\$1.38
	2006	\$4.32
	2004	\$0.27
	2003	\$43.35
	2002	\$42.73
	2001	\$43.34
	2000	\$44.39
	1998	\$0.30
	1997	\$0.62



District	Fund	Account	Description	Year	Period Revenue
LORANE	RURAL	FIRE PROTECTION DISTRICT			
	60-6042	2 LORANE RFPD			
		60-6042-27101	Revenue	2020	\$109.25
				2019	\$27.40
				2018	\$22.61
				2017	\$49.73
				2016	\$2.10
				2015	\$1.29
				2014	\$0.15
				2013	\$0.33
				2012	\$0.12
				2011	\$0.01
				2010	(\$0.03)
				2009	\$0.02
				2008	\$0.15
				2007	\$0.03
				2006	\$0.09
				2004	\$0.01
				2003	\$0.88
				2002	\$0.89
				2001	\$0.70
				2000	\$0.71
				1998	\$0.01
				1997	\$0.02
		60-6042-27102	Interest Revenue	2020	\$3.44
				2019	\$2.91
				2018	\$4.09
				2017	\$12.52
				2016	\$0.74
				2015	\$0.54
				2014	\$0.06
				2013	\$0.19
				2012	\$0.07
				2010	(\$0.02)
				2009	\$0.03
				2008	\$0.14
				2007	\$0.03
				2006	\$0.11
				2004	\$0.01
				2003	\$1.12
				2002	\$1.21
				2001	\$1.00
				2000	\$1.06
		60-6042-27103	Refund Interest Revenue	2021	(\$0.08)
				Fund Total:	\$245.64



Fund Revenue Distribution For Period From 07-01-2021 To 07-31-2021

District Fund Account Description Year Period Revenue

District Total:		\$245.64
Totals by Year:	2021	(\$0.08)
	2020	\$112.69
	2019	\$30.31
	2018	\$26.70
	2017	\$62.25
	2016	\$2.84
	2015	\$1.83
	2014	\$0.21
	2013	\$0.52
	2012	\$0.19
	2011	\$0.01
	2010	(\$0.05)
	2009	\$0.05
	2008	\$0.29
	2007	\$0.06
	2006	\$0.20
	2004	\$0.02
	2003	\$2.00
	2002	\$2.10
	2001	\$1.70
	2000	\$1.77
	1998	\$0.01
	1997	\$0.02



District Fund	Account	Description	Year	Period Revenue
LOWELL RURAI	FIRE PROTECTION DISTRICT			
60-604	4 LOWELL RFPD			
	60-6044-27101	Revenue	2020	\$504.95
			2019	\$126.13
			2018	\$101.13
			2017	\$222.20
			2016	\$8.24
			2015	\$4.99
			2014	\$0.52
			2013	\$1.21
			2012	\$0.45
			2011	\$0.02
			2010	(\$0.09)
			2009	\$0.07
			2008	\$0.42
			2007	\$0.09
			2006	\$0.27
			2004	\$0.02
			2003	\$2.54
			2002	\$2.46
			2001	\$2.56
			2000	\$1.77
			1998	\$0.02
			1997	\$0.06
	60-6044-27102	Interest Revenue	2020	\$16.03
			2019	\$13.45
			2018	\$18.26
			2017	\$55.94
			2016	\$2.86
			2015	\$2.00
			2014	\$0.24
			2013	\$0.66
			2012	\$0.28
			2011	\$0.01
			2010	(\$0.07)
			2009	\$0.08
			2008	\$0.39
			2007	\$0.09 \$0.20
			2006	\$0.29
			2004	\$0.02 \$3.24
			2003 2002	\$3.24 \$3.33
				\$3.33 \$3.64
			2001	
	60-6044-27103	Refund Interest Revenue	2000 2021	\$2.65 (\$0.36)
	2. 2		Fund Total:	\$1,103.06



Fund Revenue Distribution For Period

From 07-01-2021 To 07-31-2021

istrict	Fund	Account	Description	Year	Period Revenue
				District Total:	\$1,103.06
				Totals by Year: 2021	(\$0.36)
				2020	\$520.98
				2019	\$139.58
				2018	\$119.39
				2017	\$278.14
				2016	\$11.10
				2015	\$6.99
				2014	\$0.76
				2013	\$1.87
				2012	\$0.73
				2011	\$0.03
				2010	(\$0.16)
				2009	\$0.15
				2008	\$0.81
				2007	\$0.18
				2006	\$0.56
				2004	\$0.04
				2003	\$5.78
				2002	
				2001	\$6.20

2000

1998

1997

\$4.42

\$0.02

\$0.06



District	Fund	Account	Description	Year	Period Revenue
MAPLET	TON FIRE	DEPARTMENT			
	60-6060	MAPLETON FIRE DISTRICT			
		60-6060-27101	Revenue	2020	\$91.57
				2019	\$23.20
				2018	\$19.13
				2017	\$62.42
				2016	\$2.36
				2015	\$1.42
				2014	\$0.15
				2013	\$0.35
				2012	\$0.13
				2011	\$0.01
				2010	(\$0.02)
				2009	\$0.02
				2008	\$0.11
				2007	\$0.02
				2006	\$0.05
				2003	\$0.44
				2002	\$0.43
				2001	\$0.43
				2000	\$0.44
				1998	\$0.01
				1997	\$0.02
		60-6060-27102	Interest Revenue	2020	\$2.89
				2019	\$2.47
				2018	\$3.43
				2017	\$15.72
				2016	\$0.81
				2015	\$0.59
				2014	\$0.06
				2013	\$0.19
				2012	\$0.07
				2010	(\$0.02)
				2009	\$0.03
				2008	\$0.10
				2007	\$0.02
				2006	\$0.05
				2003	\$0.57
				2002	\$0.58
				2001	\$0.62
				2000	\$0.65
		60-6060-27103	Refund Interest Revenue	2021	(\$0.06)
				Fund Total:	\$231.46



Run: 8/5/2021 9:45:03 AM

LANE COUNTY

Fund Revenue Distribution For Period

From 07-01-2021 To 07-31-2021

District	Fund	Account	Description		Year	Period Revenue
				District T	 Γotal:	\$231.46
				Totals by Year:	2021	(\$0.06)
					2020	\$94.46
					2019	\$25.67
					2018	\$22.56
					2017	\$78.14
					2016	\$3.17
					2015	\$2.01
					2014	\$0.21
					2013	\$0.54
					2012	\$0.20
					2011	\$0.01
					2010	(\$0.04)
					2009	\$0.05
					2008	\$0.21
					2007	\$0.04
					2006	\$0.10
					2003	\$1.01
					2002	\$1.01
					2001	\$1.05

2000

1998

1997

\$1.09

\$0.01

\$0.02



District Fund	Account	Description	Year	Period Revenue
MCKENZIE RURA	AL FIRE PROTECTION DISTRICT			
60-6072				
	60-6072-27101	Revenue	2020	\$1,630.33
			2019	\$379.44
			2018	\$308.20
			2017	\$676.60
			2016	\$25.46
			2015	\$15.52
			2014	\$1.62
			2013	\$3.84
			2012	\$1.37
			2011	\$0.06
			2010	(\$0.26)
			2009	\$0.24
			2008	\$1.27
			2007	\$0.25
			2006	\$0.79
			2004	\$0.05
			2003	\$7.27
			2002	\$7.04
			2001	\$6.79
			2000	\$6.69
			1998	\$0.08
			1997	\$0.17
	60-6072-27102	Interest Revenue	2020	\$51.74
			2019	\$40.44
			2018	\$55.64
			2017	\$170.32
			2016	\$8.82
			2015	\$6.25
			2014	\$0.77
			2013	\$2.11
			2012	\$0.85
			2011	\$0.04
			2010	(\$0.18)
			2009	\$0.25
			2008	\$1.14
			2007	\$0.26
			2006	\$0.83
			2004	\$0.06
			2003	\$9.28
			2002	\$9.51
			2001	\$9.66
			2000	\$10.01
	60-6072-27103	Refund Interest Revenue	2021	(\$1.17)
60.6070	MCKENZIE BERD BOND		Fund Total:	\$3,449.45
62-6072	MCKENZIE RFPD - BOND 62-6072-27101	Revenue	1997	\$0.01
			Fund Total:	\$0.01
			Fund Total:	\$0.01



Fund Revenue Distribution For Period

From 07-01-2021 To 07-31-2021

District Fund Description **Period Revenue** Account Year **District Total:** \$3,449.46 Totals by Year: 2021 (\$1.17) 2020 \$1,682.07 2019 \$419.88 2018 \$363.84 2017 \$846.92 2016 \$34.28 2015 \$21.77 2014 \$2.39 2013 \$5.95 2012 \$2.22 2011 \$0.10 2010 (\$0.44)2009 \$0.49 2008 \$2.41

2007

2006

2004

2003

2002

2001

2000

1998

1997

\$0.51

\$1.62

\$0.11

\$16.55

\$16.55

\$16.45

\$16.70

\$0.08

\$0.18



District Fu	nd Account	Description	Year	Period Revenue
MOHAWK V	ALLEY RURAL FIRE PROTECTION	N DIST		
60-	6045 MOHAWK VALLEY RFPD			
	60-6045-27101	Revenue	2020	\$818.87
			2019	\$205.54
			2018	\$165.13
			2017	\$297.95
			2016	\$11.09
			2015	\$6.72
			2014	\$0.70
			2013	\$1.63
			2012	\$0.58
			2011	\$0.03
			2010	(\$0.12)
			2009	\$0.08
			2008	\$0.59
			2007	\$0.12
			2006	\$0.38
			2004	\$0.02
			2003	\$3.66
			2002	\$3.61
			2001	\$3.84
			2000	\$3.69
			1998	\$0.04
			1997	\$0.09
	60-6045-27102	Interest Revenue	2020	\$26.02
			2019	\$21.90
			2018	\$29.80
			2017	\$75.02
			2016	\$3.85
			2015	\$2.70
			2014	\$0.32
			2013	\$0.89
			2012	\$0.36
			2011	\$0.02
			2010	(\$0.07)
			2009	\$0.09
			2008	\$0.53
			2007	\$0.12
			2006	\$0.41
			2004	\$0.03
			2003	\$4.68
			2002	\$4.87
			2001	\$5.46
			2000	\$5.51
	60-6045-27103	Refund Interest Revenue	2021	(\$0.58)
			Fund Total:	\$1,706.17



Fund Revenue Distribution For Period From 07-01-2021 To 07-31-2021

District Fund Account Description Year Period Revenue

Distric	t Total:	\$1,706.17
Totals by Year:	2021	(\$0.58)
	2020	\$844.89
	2019	\$227.44
	2018	\$194.93
	2017	\$372.97
	2016	\$14.94
	2015	\$9.42
	2014	\$1.02
	2013	\$2.52
	2012	\$0.94
	2011	\$0.05
	2010	(\$0.19)
	2009	\$0.17
	2008	\$1.12
	2007	\$0.24
	2006	\$0.79
	2004	\$0.05
	2003	\$8.34
	2002	\$8.48
	2001	\$9.30
	2000	\$9.20
	1998	\$0.04
	1997	\$0.09



Fund Revenue Distribution For Period

District Fund	Account	Description	Year	Period Revenue
MONROE RURA	L FIRE PROTECTION DISTRICT 5J			
60-604	6 MONROE RFPD			
	60-6046-27101	Revenue	2020	\$29.42
			2019	\$7.69
			2018	\$6.51
			2017	\$14.47
			2016	\$0.55
			2015	\$0.33
			2014	\$0.03
			2013	\$0.09
			2012	\$0.03
			2010	(\$0.01)
			2009	\$0.01
			2008	\$0.02
			2006	\$0.02
			2003	\$0.20
			2002	\$0.21
			2001	\$0.18
			2000	\$0.19
			1997	\$0.01
	60-6046-27102	Interest Revenue	2020	\$0.92
			2019	\$0.82
			2018	\$1.17
			2017	\$3.65
			2016	\$0.20
			2015	\$0.12
			2014	\$0.01
			2013	\$0.03
			2012	\$0.02
			2010	(\$0.01)
			2009	\$0.01
			2008	\$0.02
			2007	\$0.01
			2006	\$0.02
			2003	\$0.26
			2002	\$0.29
			2001	\$0.26
			2000	\$0.29
	60-6046-27103	Refund Interest Revenue	2021	(\$0.02)
			Fund Total:	\$68.02



Fund Revenue Distribution For Period From 07-01-2021 To 07-31-2021

District Fund Account Description Year Period Revenue

Distric	t Total:	\$68.02
Totals by Year:	2021	(\$0.02)
	2020	\$30.34
	2019	\$8.51
	2018	\$7.68
	2017	\$18.12
	2016	\$0.75
	2015	\$0.45
	2014	\$0.04
	2013	\$0.12
	2012	\$0.05
	2010	(\$0.02)
	2009	\$0.02
	2008	\$0.04
	2007	\$0.01
	2006	\$0.04
	2003	\$0.46
	2002	\$0.50
	2001	\$0.44
	2000	\$0.48
	1997	\$0.01



District Fund	Account	Description	Year	Period Revenue
OREGON DEPT. O	F FORESTRY			
55-0000	OREGON DEPT. OF FORESTRY			
;	55-0000-27101	Revenue	2020	\$289.05
			2019	\$70.88
			2018	\$60.02
			2017	\$104.83
			2016	\$3.97
			2015	\$2.42
			2014	\$0.26
			2013	\$0.69
			2012	\$0.25
			2011	\$0.01
			2010	(\$0.03)
			2009	\$0.03
			2008	\$0.23
			2007	\$0.04
			2006	\$0.13
			2004	\$0.01
			2003	\$1.19
			2002	\$1.07
			2001	\$1.08
			2000	\$0.96
			1998	\$0.13
			1997	\$0.28
	55-0000-27102	Interest Revenue	2020	\$9.19
			2019	\$7.55
			2018	\$10.84
			2017	\$26.40
			2016	\$1.40
			2015	\$0.98
			2014	\$0.13
			2013	\$0.38
			2012	\$0.15
			2011	\$0.01
			2010	(\$0.04)
			2009	\$0.04
			2008	\$0.19
			2007	\$0.04
			2006	\$0.14
			2004	\$0.01
			2003	\$1.52
			2002	\$1.45
			2001	\$1.54
			2000	\$1.43
•	55-0000-27103	Refund Interest Revenue	2021	(\$0.20)
			Fund Total:	\$600.65
55-0001	OREGON DEPT. OF FORESTRY 55-0001-27101	Revenue	2020	\$336.31
;	JJ-0001-21 101	1/evellue	2020 2019	\$86.80
			2019	
			2018 2017	\$72.65 \$108.38
			2016	\$4.17



District	Fund	Account	Description	Year	Period Revenue
		55-0001-27101	Revenue	2015	\$2.62
				2014	\$0.28
				2013	\$0.68
				2012	\$0.25
				2011	\$0.01
				2010	(\$0.05)
				2009	\$0.04
				2008	\$0.34
				2007	\$0.04
				2006	\$0.12
				2004	\$0.01
				2003	\$1.28
				2002	\$1.10
				2001	\$1.13
		55-0001-27102	Interest Revenue	2020	\$10.67
		00 0001 27 102	morest revenue	2019	\$9.25
				2018	\$13.10
				2017	\$27.28
				2016	\$1.44
				2015	\$1.06
				2014	\$0.14
				2013	\$0.38
				2012	\$0.15
				2011	\$0.01
				2010	(\$0.03)
				2009	\$0.05
				2008	\$0.20
				2007	\$0.04
				2007	\$0.04
				2004	\$0.13
				2003	\$1.64
				2003	\$1.48
				2002	\$1.60
		FF 0004 27402	Refund Interest Revenue	2001	
		55-0001-27103	Refund interest Revenue		(\$0.24)
	55-000	2 OREGON DEPT. OF FORESTRY		Fund Total:	\$684.52
	33-000	55-0002-27101	Revenue	2020	\$474.39
		00 0002 2. 10 .		2019	\$120.73
				2018	\$87.71
				2017	\$217.04
				2016	\$8.06
				2015	\$4.86
				2014	\$0.53
				2013	\$1.26
				2012	\$0.45
				2012	\$0.43
				2010	(\$0.08)
				2009	\$0.06
				2009	\$0.00 \$0.42
				2007	\$0.42
				2007	\$0.07 \$0.24
				2004	\$0.24 \$0.01
				2004	φυ.υ1



Run: 8/5/2021 9:45:03 AM

LANE COUNTY

Fund Revenue Distribution For Period

	Fund	Account	Description	Year	Period Revenue
		55-0002-27101	Revenue	2003	\$2.35
				2002	\$2.25
				2001	\$2.33
				2000	\$2.23
		55-0002-27102	Interest Revenue	2020	\$15.09
				2019	\$12.84
				2018	\$15.84
				2017	\$54.64
				2016	\$2.80
				2015	\$1.95
				2014	\$0.25
				2013	\$0.68
				2012	\$0.28
				2011	\$0.01
				2010	(\$0.05)
				2009	\$0.08
				2008	\$0.34
				2007	\$0.08
				2006	\$0.25
				2004	\$0.02
				2003	\$3.00
				2002	\$3.03
				2001	\$3.31
				2000	\$3.33
		55-0002-27103	Refund Interest Revenue	2021	(\$0.34)
				Fund Total:	\$1,042.36
	55-000		_		
		55-0003-27101	Revenue	2020	\$612.22
				2019	\$157.12
				2018	\$116.37
				2017	\$266.90
				2016	\$10.32
				2015	\$6.19
				2014	\$0.65
				2013	\$1.57
				2012	\$0.58
				2011	\$0.03
				2010	(\$0.11)
				2009	\$0.09
				2008	\$0.76
				2007	\$0.08
				2006	\$0.27
				2004	\$0.02
				2003	\$2.63
				2002	\$2.47
				2001	\$2.54
	55-0003-27102	55-0003-27102	Interest Revenue	2020	\$19.44
				2019	\$16.75
				2018	\$21.02
				2017	\$67.19
					A0 ==
				2016 2015	\$3.57 \$2.46



Fund Revenue Distribution For Period

District	Fund	Account	Description	Year	Period Revenue
		55-0003-27102	Interest Revenue	2014	\$0.30
				2013	\$0.86
				2012	\$0.36
				2011	\$0.02
				2010	(\$0.08)
				2009	\$0.10
				2008	\$0.42
				2007	\$0.09
				2006	\$0.29
				2004	\$0.02
				2003	\$3.36
				2002	\$3.34
				2001	\$3.61
		55-0003-27103	Refund Interest Revenue	2021	(\$0.43)
				Fund Total:	\$1,323.39
				District Total:	\$3,650.92
				Totals by Year: 2021	(\$1.21)
				2020	\$1,766.36
				2019	\$481.92
				2018	\$397.55
				2017	\$872.66
				2016	\$35.73
				2015	\$22.54
				2014	\$2.54
				2013	\$6.50
				2012	\$2.47
				2011	\$0.12
				2010	(\$0.47
				2009	\$0.49
				2008	\$2.90
				2007	\$0.48
				2006	\$1.57
				2004	\$0.11
				2003	\$16.97
				2002	\$16.19
				2001	\$17.14
				2000	\$7.95
				1998	\$0.13
				1997	\$0.13



District	Fund	Account	Description	Year	Period Revenue
PLEASA	ANT HILL	RURAL FIRE PROTECTION DIST			
	60-604	8 PLEASANT HILL RFPD			
		60-6048-27101	Revenue	2020	\$413.70
				2019	\$102.44
				2018	\$82.90
				2017	\$186.13
				2016	\$6.92
				2015	\$4.22
				2014	\$0.43
				2013	\$1.02
				2012	\$0.38
				2011	\$0.02
				2010	(\$0.07)
				2009	\$0.06
				2008	\$0.29
				2007	\$0.06
				2006	\$0.18
				2004	\$0.01
				2003	\$1.69
				2002	\$1.64
				2001	\$1.71
				2000	\$1.64
				1998	\$0.03
				1997	\$0.06
		60-6048-27102	Interest Revenue	2020	\$13.15
				2019	\$10.93
				2018	\$14.97
				2017	\$46.86
				2016	\$2.40
				2015	\$1.70
				2014	\$0.20
				2013	\$0.57
				2012	\$0.22
				2011	\$0.01
				2010	(\$0.05)
				2009	\$0.06
				2008	\$0.26
				2007	\$0.06
				2006	\$0.19
				2004	\$0.01
				2003	\$2.16
				2002	\$2.22
				2001	\$2.43
				2000	\$2.45
		60-6048-27103	Refund Interest Revenue	2021	(\$0.29)
				Fund Total:	\$905.97



Run: 8/5/2021 9:45:03 AM

LANE COUNTY

Fund Revenue Distribution For Period

From 07-01-2021 To 07-31-2021

District Fund	Account	Description		Year	Period Revenue
			District T	Total:	\$905.97
			Totals by Year: 2	2021	(\$0.29)
			2	2020	\$426.85
			2	2019	\$113.37
			2	2018	\$97.87
			2	2017	\$232.99
			2	2016	\$9.32
			2	2015	\$5.92
			2	2014	\$0.63
			2	2013	\$1.59
			2	2012	\$0.60
			2	2011	\$0.03
			2	2010	(\$0.12)
			2	2009	\$0.12
			2	2008	\$0.55
			2	2007	\$0.12
				2006	\$0.37
				2004	\$0.02
				2003	\$3.85
				2002	\$3.86

2001

2000

1998

1997

\$4.14

\$4.09

\$0.03

\$0.06



District Fund	Account	Description	Year	Period Revenue
SANTA CLARA	RURAL FIRE PROTECTION DIST			
60-605	2 SANTA CLARA RFPD			
	60-6052-27101	Revenue	2020	\$1,083.55
			2019	\$272.57
			2018	\$221.35
			2017	\$487.83
			2016	\$18.42
			2015	\$11.25
			2014	\$0.83
			2013	\$3.09
			2012	\$1.11
			2011	\$0.05
			2010	(\$0.21)
			2009	\$0.16
			2008	\$0.58
			2007	\$0.12
			2006	\$0.38
			2004	\$0.02
			2003	\$3.71
			2002	\$3.57
			2001	\$3.59
			2000	\$3.63
			1998	\$0.07
			1997	\$0.14
	60-6052-27102	Interest Revenue	2020	\$34.42
			2019	\$29.06
			2018	\$39.98
			2017	\$122.80
			2016	\$6.38
			2015	\$4.51
			2014	\$0.39
			2013	\$1.72
			2012	\$0.67
			2011	\$0.04
			2010	(\$0.14)
			2009	\$0.18
			2008	\$0.53
			2007	\$0.12
			2006	\$0.40
			2004	\$0.03
			2003	\$4.74
			2002	\$4.82
			2001	\$5.11
			2000	\$5.42
	60-6052-27103	Refund Interest Revenue	2021	(\$0.77)
			Fund Total:	\$2,376.22



Run: 8/5/2021 9:45:03 AM

LANE COUNTY

Fund Revenue Distribution For Period

From 07-01-2021 To 07-31-2021

Totals by Year: 2021 (\$0.77 2020 \$1,117.97 2019 \$301.63 2018 \$261.33 2017 \$610.63 2016 \$24.80 2015 \$15.76 2014 \$1.22 2013 \$4.81 2012 \$1.78 2011 \$0.09 2010 (\$0.35 2009 \$0.34 2009 \$0.34 2009 \$0.24 2007 \$0.24 2006 \$0.78 2004 \$0.05 2003 \$8.45 2003 \$8.45 2003 \$8.45	District	Fund	Account	Description	Ye	'ear	Period Revenue
2020 \$1,117.97 2019 \$301.63 2018 \$261.33 2017 \$610.63 2016 \$24.80 2015 \$15.76 2014 \$1.22 2013 \$4.81 2012 \$1.78 2011 \$0.09 2010 (\$0.35 2009 \$0.34 2009 \$0.34 2009 \$0.35 2009 \$0.35 2009 \$0.36 2007 \$0.24 2006 \$0.78 2004 \$0.05 2003 \$8.45 2003 \$8.45					District To	otal:	\$2,376.22
2019 \$301.63 2018 \$261.33 2017 \$610.63 2016 \$24.80 2015 \$15.76 2014 \$1.22 2013 \$4.81 2012 \$1.78 2011 \$0.09 2010 (\$0.35 2009 \$0.34 2008 \$1.11 2007 \$0.24 2006 \$0.78 2004 \$0.05 2003 \$8.45 2003 \$8.45 2003 \$8.45					Totals by Year: 20	021	(\$0.77)
2018 \$261.33 2017 \$610.63 2016 \$24.80 2015 \$15.76 2014 \$1.22 2013 \$4.81 2012 \$1.78 2011 \$0.09 2010 (\$0.35 2009 \$0.34 2008 \$1.11 2007 \$0.24 2006 \$0.78 2004 \$0.05 2004 \$0.05 2003 \$8.45 2003 \$8.45					20	020	\$1,117.97
2017 \$610.63 2016 \$24.80 2015 \$15.76 2014 \$1.22 2013 \$4.81 2012 \$1.78 2011 \$0.09 2010 (\$0.35 2009 \$0.34 2008 \$1.11 2007 \$0.24 2006 \$0.78 2004 \$0.05 2003 \$8.45 2003 \$8.45					20	019	\$301.63
2016 \$24.80 2015 \$15.76 2014 \$1.22 2013 \$4.81 2012 \$1.78 2011 \$0.09 2010 (\$0.35 2009 \$0.34 2008 \$1.11 2007 \$0.24 2006 \$0.78 2004 \$0.05 2003 \$8.45 2003 \$8.45					20	018	\$261.33
2015 \$15.76 2014 \$1.22 2013 \$4.81 2012 \$1.78 2011 \$0.09 2010 (\$0.35 2009 \$0.34 2008 \$1.11 2007 \$0.24 2006 \$0.78 2004 \$0.05 2003 \$8.45 2002 \$8.39					20	017	\$610.63
2014 \$1.22 2013 \$4.81 2012 \$1.78 2011 \$0.09 2010 (\$0.35 2009 \$0.34 2008 \$1.11 2007 \$0.24 2006 \$0.78 2004 \$0.05 2003 \$8.45 2002 \$8.39					20	016	\$24.80
2013 \$4.81 2012 \$1.78 2011 \$0.09 2010 (\$0.35 2009 \$0.34 2008 \$1.11 2007 \$0.24 2006 \$0.78 2004 \$0.05 2003 \$8.45 2002 \$8.39					20	015	\$15.76
2012 \$1.78 2011 \$0.09 2010 (\$0.35 2009 \$0.34 2008 \$1.11 2007 \$0.24 2006 \$0.78 2004 \$0.05 2003 \$8.45 2002 \$8.39					20	014	\$1.22
2011 \$0.09 2010 (\$0.35 2009 \$0.34 2008 \$1.11 2007 \$0.24 2006 \$0.78 2004 \$0.05 2003 \$8.45 2002 \$8.39					20	013	\$4.81
2010 (\$0.35 2009 \$0.34 2008 \$1.11 2007 \$0.24 2006 \$0.78 2004 \$0.05 2003 \$8.45 2002 \$8.39					20	012	\$1.78
2009 \$0.34 2008 \$1.11 2007 \$0.24 2006 \$0.78 2004 \$0.05 2003 \$8.45 2002 \$8.39					20	011	\$0.09
2008 \$1.11 2007 \$0.24 2006 \$0.78 2004 \$0.05 2003 \$8.45 2002 \$8.39					20	010	(\$0.35)
2007 \$0.24 2006 \$0.78 2004 \$0.05 2003 \$8.45 2002 \$8.39					20	009	\$0.34
2006 \$0.78 2004 \$0.05 2003 \$8.45 2002 \$8.39					20	800	\$1.11
2004 \$0.05 2003 \$8.45 2002 \$8.39					20	007	\$0.24
2003 \$8.45 2002 \$8.39					20	006	\$0.78
2002 \$8.39					20	004	\$0.05
					20	003	\$8.45
					20	002	\$8.39
					20	001	\$8.70

2000

1998

1997

\$9.05

\$0.07

\$0.14



Fund Revenue Distribution For Period

District	Fund	Account	Description	Year	Period Revenue
SIUSLA	W VALLE	Y FIRE & RESCUE			
	60-6056	SIUSLAW VALLEY FIRE & RESCUE			
		60-6056-27101	Revenue	2020	\$2,752.84
				2019	\$689.43
				2018	\$410.67
				2017	\$894.49
				2016	\$33.73
				2015	\$20.63
				2014	\$2.16
				2013	\$4.24
				2012	\$1.47
				2011	\$0.06
				2010	(\$0.23)
				2009	\$0.18
				2008	\$0.99
				2007	\$0.20
				2006	\$0.61
				2004	\$0.03
				2003	\$5.40
				2002	\$5.15
				2001	\$5.04
				2000	\$5.04
				1998	\$0.09
				1997	\$0.19
		60-6056-27102	Interest Revenue	2020	\$87.38
				2019	\$73.41
				2018	\$74.12
				2017	\$225.16
				2016	\$11.71
				2015	\$8.32
				2014	\$1.02
				2013	\$2.33
				2012	\$0.89
				2011	\$0.05
				2010	(\$0.16)
				2009	\$0.19
				2008	\$0.88
				2007	\$0.20
				2006	\$0.65
				2004	\$0.04
				2003	\$6.90
				2002	\$6.95
				2001	\$7.18
			B () () ()	2000	\$7.54
		60-6056-27103	Refund Interest Revenue	2021	(\$1.96)
				Fund Total:	\$5,345.21



Fund Revenue Distribution For Period

From 07-01-2021 To 07-31-2021

istrict	Fund	Account	Description	Year	Period Revenue
				District Total:	\$5,345.21
				Totals by Year: 2021	(\$1.96)
				2020	\$2,840.22
				2019	\$762.84
				2018	\$484.79
				2017	\$1,119.65
				2016	\$45.44
				2015	\$28.95
				2014	\$3.18
				2013	\$6.57
				2012	\$2.36
				2011	\$0.11
				2010	(\$0.39)
				2009	\$0.37
				2008	\$1.87
				2007	\$0.40
				2006	\$1.26
				2004	\$0.07
				2003	\$12.30
				2002	\$12.10
				2001	\$12.22

\$12.58

\$0.09

\$0.19

2000 1998

1997



Fund Revenue Distribution For Period

District	Fund	Account	Description	Year	Period Revenue
SOUTH	LANE CO	OUNTY FIRE & RESCUE			
	60-6065	SOUTH LANE COUNTY	FIRE & RESCUE		
		60-6065-27101	Revenue	2020	\$3,714.25
				2019	\$926.14
				2018	\$757.11
				2017	\$1,667.60
				2016	\$62.41
				2015	\$31.45
				2014	\$3.24
				2013	\$7.60
				2012	\$1.93
				2011	\$0.09
				2010	(\$0.36)
				2009	\$0.31
				2008	\$1.59
				2007	\$0.32
				2006	\$0.97
				2004	\$0.06
				2003	\$8.40
		60-6065-27102	Interest Revenue	2020	\$117.90
				2019	\$98.65
				2018	\$136.69
				2017	\$419.76
				2016	\$21.64
				2015	\$12.68
				2014	\$1.54
				2013	\$4.20
				2012	\$1.19
				2011	\$0.06
				2010	(\$0.25)
				2009	\$0.32
				2008	\$1.42
				2007	\$0.32
				2006	\$1.03
				2004	\$0.07
				2003	\$10.72
		60-6065-27103	Refund Interest Revenue	2021	(\$2.65)
				Fund Total:	\$8,008.40



Fund Revenue Distribution For Period

From 07-01-2021 To 07-31-2021

rict	Fund	Account	Description	Year	Period Revenue
				District Total:	\$8,008.40
				Totals by Year: 2021	(\$2.65)
				2020	\$3,832.15
				2019	\$1,024.79
				2018	\$893.80
				2017	\$2,087.36
				2016	\$84.05
				2015	\$44.13
				2014	\$4.78
				2013	\$11.80
				2012	\$3.12
				2011	\$0.15
				2010	(\$0.61)
				2009	\$0.63
				2008	\$3.01
				2007	\$0.64
				2006	\$2.00

2004

2003

\$0.13

\$19.12



Run: 8/5/2021 9:45:03 AM

LANE COUNTY

Fund Revenue Distribution For Period

District	Fund	Account	Description	Year	Period Revenue
SOUTHE	ERN LAN	E COUNTY FIRE PROTE	CTION DIS		
	60-6064	SOUTHERN LANE CO	OUNTY FIRE PROTECTION DISTRICT		
		60-6064-27101	Revenue	2002	\$2.98
				2001	\$2.98
				2000	\$3.04
				1998	\$0.05
				1997	\$0.11
		60-6064-27102	Interest Revenue	2002	\$4.03
				2001	\$4.24
				2000	\$4.55
				Fund Total:	\$21.98
				District Total:	\$21.98
				Totals by Year: 2002	\$7.01
				2001	\$7.22
				2000	\$7.59
				1998	\$0.05
				1997	\$0.11



District	Fund	Account	Description	Year	Period Revenue
SWISSH	IOME DE	ADWOOD RURAL FIRE PROTECTION			
	60-6068	SWISSHOME DEADWOOD RFPD			
		60-6068-27101	Revenue	2020	\$78.42
				2019	\$19.68
				2018	\$12.39
				2017	\$27.66
				2016	\$1.04
				2015	\$0.64
				2014	\$0.06
				2013	\$0.16
				2012	\$0.05
				2010	(\$0.01)
				2009	\$0.00
				2008	\$0.05
				2007	\$0.01
				2006	\$0.03
				2003	\$0.32
				2002	\$0.30
				2001	\$0.31
				2000	\$0.32
				1998	\$0.01
				1997	\$0.01
		60-6068-27102	Interest Revenue	2020	\$2.49
				2019	\$2.12
				2018	\$2.25
				2017	\$6.95
				2016	\$0.36
				2015	\$0.25
				2014	\$0.02
				2013	\$0.09
				2012	\$0.03
				2010	(\$0.01)
				2009	\$0.00
				2008	\$0.05
				2007	\$0.01
				2006	\$0.04
				2003	\$0.40
				2002	\$0.41
				2001	\$0.44
				2000	\$0.48
		60-6068-27103	Refund Interest Revenue	2021	(\$0.06)
				Fund Total:	\$157.77



Fund Revenue Distribution For Period

From 07-01-2021 To 07-31-2021

District Fund	d Account	Description	Year	Period Revenue
		District	t Total:	\$157.77
		Totals by Year:	2021	(\$0.06)
			2020	\$80.91
			2019	\$21.80
			2018	\$14.64
			2017	\$34.61
			2016	\$1.40
			2015	\$0.89
			2014	\$0.08
			2013	\$0.25
			2012	\$0.08
			2010	(\$0.02)
			2009	\$0.00
			2008	\$0.10
			2007	\$0.02
			2006	\$0.07
			2003	\$0.72
			2002	\$0.71
			2001	\$0.75

\$0.80

\$0.01

\$0.01

2000 1998

1997



District Fur	nd Account	Description	Year	Period Revenue
UPPER MCK	ENZIE RURAL FIRE PROTECTION DIS			
60-	0075 UPPER MCKENZIE RFPD			
	60-6075-27101	Revenue	2020	\$252.06
			2019	\$61.42
			2018	\$49.56
			2017	\$111.74
			2016	\$4.19
			2015	\$2.58
			2014	\$0.27
			2013	\$0.64
			2012	\$0.17
			2011	\$0.01
			2010	(\$0.03)
			2009	\$0.02
			2008	\$0.11
			2007	\$0.02
			2006	\$0.04
			2003	\$0.63
			2002	\$0.60
			2001	\$0.59
			2000	\$0.58
			1998	\$0.01
			1997	\$0.02
	60-6075-27102	Interest Revenue	2020	\$8.01
			2019	\$6.53
			2018	\$8.97
			2017	\$28.14
			2016	\$1.45
			2015	\$1.04
			2014	\$0.14
			2013	\$0.35
			2012	\$0.09
			2011	\$0.01
			2010	(\$0.02)
			2009	\$0.03
			2008	\$0.10
			2007	\$0.02
			2006	\$0.04
			2003	\$0.80
			2002	\$0.81
			2001	\$0.84
			2000	\$0.87
	60-6075-27103	Refund Interest Revenue	2021	(\$0.18)
			Fund Total:	\$543.27



Fund Revenue Distribution For Period

From 07-01-2021 To 07-31-2021

District	Fund	Account	Description	Year	Period Revenue
				District Total:	\$543.27
				Totals by Year: 2021	(\$0.18)
				2020	\$260.07
				2019	\$67.95
				2018	\$58.53
				2017	\$139.88
				2016	\$5.64
				2015	\$3.62
				2014	\$0.41
				2013	\$0.99
				2012	\$0.26
				2011	\$0.02
				2010	(\$0.05)
				2009	\$0.05
				2008	\$0.21
				2007	\$0.04
				2006	\$0.08
				2003	\$1.43
				2002	\$1.41
				2001	\$1.43

2000

1998

1997

\$1.45

\$0.01

\$0.02



District	Fund	Account	Description	Year	Period Revenue
WILLAK	ENZIE R	URAL FIRE PROTECTION DIST			
	60-6080	WILLAKENZIE RFPD			
		60-6080-27101	Revenue	2020	\$591.59
				2019	\$148.64
				2018	\$120.55
				2017	\$265.14
				2016	\$9.98
				2015	\$6.14
				2014	\$0.65
				2013	\$1.62
				2012	\$0.58
				2011	\$0.03
				2010	(\$0.11)
				2009	\$0.09
				2008	\$0.48
				2007	\$0.10
				2006	\$0.31
				2004	\$0.02
				2003	\$3.21
				2002	\$2.67
				2001	\$2.69
				2000	\$1.99
				1998	\$0.06
				1997	\$0.11
		60-6080-27102	Interest Revenue	2020	\$18.77
				2019	\$15.80
				2018	\$21.75
				2017	\$66.73
				2016	\$3.46
				2015	\$2.45
				2014	\$0.30
				2013	\$0.87
				2012	\$0.36
				2011	\$0.02
				2010	(\$0.07)
				2009	\$0.09
				2008	\$0.44
				2007	\$0.10
				2006	\$0.32
				2004	\$0.02
				2003	\$4.10
				2002	\$3.60
				2001	\$3.83
				2000	\$2.98
		60-6080-27103	Refund Interest Revenue	2021	(\$0.42)
				Fund Total:	\$1,302.04



Run: 8/5/2021 9:45:03 AM

LANE COUNTY

Fund Revenue Distribution For Period

From 07-01-2021 To 07-31-2021

Totals by	2020 2019	\$1,302.04 (\$0.42) \$610.36
Totals by	2020 2019	\$610.36
	2019	
		. .
		\$164.44
	2018	\$142.30
	2017	\$331.87
	2016	\$13.44
	2015	\$8.59
	2014	\$0.95
	2013	\$2.49
	2012	\$0.94
	2011	\$0.05
	2010	(\$0.18)
	2009	\$0.18
	2008	\$0.92
	2007	\$0.20
	2006	\$0.63
	2004	\$0.04
	2003	\$7.31
	2002	\$6.27
	2001	\$6.52

2000

1998

1997

\$4.97

\$0.06

\$0.11



Fund Revenue Distribution For Period From 07-01-2021 To 07-31-2021

District	Fund	Account	Description	Year	Period Revenue
ZUMWA	LT RUR	AL FIRE PROTECTION DISTRICT			
	60-608	4 ZUMWALT RFPD			
		60-6084-27101	Revenue	2020	\$323.18
				2019	\$81.46
				2018	\$67.70
				2017	\$147.77
				2016	\$5.72
				2015	\$3.34
				2014	\$0.33
				2013	\$0.80
				2012	\$0.28
				2011	\$0.01
				2010	(\$0.06)
				2009	\$0.04
				2008	\$0.24
				2007	\$0.05
				2006	\$0.16
				2004	\$0.01
				2003	\$1.52
				2002	\$1.43
				2001	\$1.44
				2000	\$1.30
				1998	\$0.03
				1997	\$0.05
		60-6084-27102	Interest Revenue	2020	\$10.27
				2019	\$8.66
				2018	\$12.23
				2017	\$37.19
				2016	\$1.98
				2015	\$1.33
				2014	\$0.16
				2013	\$0.45
				2012	\$0.17
				2011	\$0.01
				2010	(\$0.03)
				2009	\$0.04
				2008	\$0.22
				2007	\$0.05
				2006	\$0.16
				2004	\$0.01
				2003	\$1.95
				2002	\$1.94
				2001	\$2.05
				2000	\$1.94
		60-6084-27103	Refund Interest Revenue	2021	(\$0.23)
				Fund Total:	\$717.35

Page 1



Fund Revenue Distribution For Period From 07-01-2021 To 07-31-2021

District Fund Account Description Year Period Revenue

Distric	t Total:	\$717.35
Totals by Year:	2021	(\$0.23)
	2020	\$333.45
	2019	\$90.12
	2018	\$79.93
	2017	\$184.96
	2016	\$7.70
	2015	\$4.67
	2014	\$0.49
	2013	\$1.25
	2012	\$0.45
	2011	\$0.02
	2010	(\$0.09)
	2009	\$0.08
	2008	\$0.46
	2007	\$0.10
	2006	\$0.32
	2004	\$0.02
	2003	\$3.47
	2002	\$3.37
	2001	\$3.49
	2000	\$3.24
	1998	\$0.03
	1997	\$0.05



District	Fund	Account	Description	Year	Period Revenue
FERN R	IDGE LIE	BRARY DISTRICT			
	69-692	FERN RIDGE LIBRARY DISTRICT			
		69-6925-27101	Revenue	2020	\$712.35
				2019	\$177.37
				2018	\$142.91
				2017	\$314.85
				2016	\$10.09
				2015	\$6.02
				2014	\$0.63
				2013	\$1.40
				2012	\$0.51
				2011	\$0.02
				2010	(\$0.11)
				2009	\$0.07
				2008	\$0.45
				2007	\$0.09
				2006	\$0.27
				2004	\$0.01
				2003	\$1.40
				2002	\$1.95
				2001	\$1.96
				2000	\$1.94
				1998	\$0.02
				1997	\$0.04
		69-6925-27102	Interest Revenue	2020	\$22.61
				2019	\$18.88
				2018	\$25.81
				2017	\$79.28
				2016	\$3.50
				2015	\$2.41
				2014	\$0.29
				2013	\$0.77
				2012	\$0.31
				2011	\$0.02
				2010	(\$0.07)
				2009	\$0.09
				2008	\$0.40
				2007	\$0.09
				2006	\$0.29
				2004	\$0.01
				2003	\$1.79
				2002	\$2.63
				2001	\$2.79
				2000	\$2.91
		69-6925-27103	Refund Interest Revenue	2021	(\$0.50)
				Fund Total:	\$1,538.55



District Fund

LANE COUNTY

Account

Fund Revenue Distribution For Period

From 07-01-2021 To 07-31-2021

Description

Year

Period Revenue

Distric	t Total:	\$1,538.55
Totals by Year:	2021	(\$0.50)
	2020	\$734.96
	2019	\$196.25
	2018	\$168.72
	2017	\$394.13
	2016	\$13.59
	2015	\$8.43
	2014	\$0.92
	2013	\$2.17
	2012	\$0.82
	2011	\$0.04
	2010	(\$0.18)
	2009	\$0.16
	2008	\$0.85
	2007	\$0.18
	2006	\$0.56
	2004	\$0.02
	2003	\$3.19
	2002	\$4.58
	2001	\$4.75
	2000	\$4.85
	1998	\$0.02
	1997	\$0.04



Fund Revenue Distribution For Period

District	Fund	Account	Description	Year	Period Revenue
LANE LIE	BRARY I	DISTRICT			
	69-6950	LANE LIBRARY DISTRICT			
		69-6950-27101	Revenue	2020	\$440.17
				2019	\$110.58
				2018	\$89.03
				2017	\$192.69
				2016	\$7.22
				2015	\$4.38
				2014	\$0.45
				2013	\$1.07
				2012	\$0.40
				2011	\$0.02
				2010	(\$0.08)
				2009	\$0.06
				2008	\$0.30
				2007	\$0.06
				2006	\$0.18
		69-6950-27102	Interest Revenue	2020	\$14.00
				2019	\$11.78
				2018	\$16.09
				2017	\$48.48
				2016	\$2.50
				2015	\$1.76
				2014	\$0.21
				2013	\$0.58
				2012	\$0.23
				2011	\$0.01
				2010	(\$0.05)
				2009	\$0.06
				2008	\$0.27
				2007	\$0.06
				2006	\$0.20
		69-6950-27103	Refund Interest Revenue	2021	(\$0.31)
				Fund Total:	\$942.40



Fund Revenue Distribution For Period

From 07-01-2021 To 07-31-2021

District	Fund	Account	Description	Year	Period Revenue
			District	t Total:	\$942.40
			Totals by Year:	2021	(\$0.31)
				2020	\$454.17
				2019	\$122.36
				2018	\$105.12
				2017	\$241.17
				2016	\$9.72
				2015	\$6.14
				2014	\$0.66
				2013	\$1.65
				2012	\$0.63
				2011	\$0.03
				2010	(\$0.13)
				2009	\$0.12
				2008	\$0.57

2007

2006

\$0.12

\$0.38



Fund Revenue Distribution For Period

District	Fund	Account	Description	Year	Period Revenue
SIUSLA	W PUBL	IC LIBRARY DISTRICT			
	69-697	5 SIUSLAW PUBLIC LIBRARY DISTR	ICT		
		69-6975-27101	Revenue	2020	\$1,019.64
				2019	\$255.77
				2018	\$205.57
				2017	\$451.61
				2016	\$16.96
				2015	\$10.39
				2014	\$1.10
				2013	\$2.62
				2012	\$0.95
				2011	\$0.04
				2010	(\$0.19)
				2009	\$0.14
				2008	\$0.89
				2007	\$0.18
				2006	\$0.57
				2004	\$0.03
				2003	\$5.10
				2002	\$4.84
				2001	\$4.87
				2000	\$4.85
				1998	\$0.09
				1997	\$0.17
		69-6975-27102	Interest Revenue	2020	\$32.32
				2019	\$27.22
				2018	\$37.13
				2017	\$113.67
				2016	\$5.88
				2015	\$4.19
				2014	\$0.52
				2013	\$1.44
				2012	\$0.58
				2011	\$0.03
				2010	(\$0.13)
				2009	\$0.15
				2008	\$0.80
				2007	\$0.18
				2006	\$0.59
				2004	\$0.04
				2003	\$6.51
				2002	\$6.53
				2001	\$6.93
				2000	\$7.26
		69-6975-27103	Refund Interest Revenue	2021	(\$0.72)
				Fund Total:	\$2,237.31



Fund Revenue Distribution For Period

From 07-01-2021 To 07-31-2021

2020 \$1,051.96	istrict	Fund	Account	Description	Year	Period Revenue
2020 \$1,051.96					District Total:	\$2,237.31
2019 \$282.99 2018 \$242.70 2017 \$565.28 2016 \$22.84 2015 \$14.58 2014 \$1.62 2013 \$4.06 2012 \$1.53 2011 \$0.07 2010 (\$0.32) 2009 \$0.29 2008 \$1.69 2007 \$0.36 2006 \$1.16 2003 \$11.61 2002 \$11.37					Totals by Year: 2021	(\$0.72)
2018 \$242.70 2017 \$565.28 2016 \$22.84 2015 \$14.58 2014 \$1.62 2013 \$4.06 2012 \$1.53 2011 \$0.07 2010 (\$0.32) 2009 \$0.29 2008 \$1.69 2007 \$0.36 2006 \$1.16 2004 \$0.07 2003 \$11.61 2002 \$11.37					2020	\$1,051.96
2017 \$565.28 2016 \$22.84 2015 \$14.58 2014 \$1.62 2013 \$4.06 2012 \$1.53 2011 \$0.07 2010 (\$0.32) 2009 \$0.29 2008 \$1.69 2007 \$0.36 2006 \$1.16 2004 \$0.07 2003 \$11.61 2003 \$11.61					2019	\$282.99
2016 \$22.84 2015 \$14.58 2014 \$1.62 2013 \$4.06 2012 \$1.53 2011 \$0.07 2010 (\$0.32) 2009 \$0.29 2007 \$0.36 2006 \$1.16 2003 \$11.61 2002 \$11.37					2018	\$242.70
2015 \$14.58 2014 \$1.62 2013 \$4.06 2012 \$1.53 2011 \$0.07 2010 (\$0.32) 2009 \$0.29 2008 \$1.69 2007 \$0.36 2004 \$0.07 2003 \$11.61 2002 \$11.37					2017	\$565.28
2014 \$1.62 2013 \$4.06 2012 \$1.53 2011 \$0.07 2010 (\$0.32) 2009 \$0.29 2008 \$1.69 2007 \$0.36 2006 \$1.16 2004 \$0.07 2003 \$11.61 2002 \$11.37					2016	\$22.84
2013 \$4.06 2012 \$1.53 2011 \$0.07 2010 (\$0.32) 2009 \$0.29 2008 \$1.69 2007 \$0.36 2006 \$1.16 2004 \$0.07 2003 \$11.61 2002 \$11.37					2015	\$14.58
2012 \$1.53 2011 \$0.07 2010 (\$0.32) 2009 \$0.29 2008 \$1.69 2007 \$0.36 2006 \$1.16 2004 \$0.07 2003 \$11.61 2002 \$11.37					2014	\$1.62
2011 \$0.07 2010 (\$0.32) 2009 \$0.29 2008 \$1.69 2007 \$0.36 2006 \$1.16 2004 \$0.07 2003 \$11.61 2002 \$11.37					2013	\$4.06
2010 (\$0.32) 2009 \$0.29 2008 \$1.69 2007 \$0.36 2006 \$1.16 2004 \$0.07 2003 \$11.61 2002 \$11.37					2012	\$1.53
2009 \$0.29 2008 \$1.69 2007 \$0.36 2006 \$1.16 2004 \$0.07 2003 \$11.61 2002 \$11.37					2011	\$0.07
2008 \$1.69 2007 \$0.36 2006 \$1.16 2004 \$0.07 2003 \$11.61 2002 \$11.37					2010	(\$0.32)
2007 \$0.36 2006 \$1.16 2004 \$0.07 2003 \$11.61 2002 \$11.37					2009	\$0.29
2006 \$1.16 2004 \$0.07 2003 \$11.61 2002 \$11.37					2008	\$1.69
2004 \$0.07 2003 \$11.61 2002 \$11.37					2007	\$0.36
2003 \$11.61 2002 \$11.37					2006	\$1.16
2002 \$11.37					2004	\$0.07
2002 \$11.37					2003	
					2001	\$11.80

2000

1998

1997

\$12.11

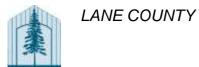
\$0.09

\$0.17



Fund Revenue Distribution For Period

District	Fund	Account	Description	Year	Period Revenue
DO NOT	USE - S	EE PAWPRD			
	70-7021	WILLAMALAN	IE PARK & RECREATION DIST - GAP BONDS		
		70-7021-27101	Revenue	1998	\$0.02
				Fund Total:	\$0.02
				District Total:	\$0.02
				Totals by Year: 1998	\$0.02



District	Fund	Account	Description	Year	Period Revenue
RIVER F	ROAD PAI	RK & RECREATION DISTRICT	Г		
	70-7010	RIVER ROAD PARK & REG	CREATION DISTRICT		
		70-7010-27101	Revenue	2020	\$1,974.24
				2019	\$495.77
				2018	\$404.58
				2017	\$885.31
				2016	\$33.51
				2015	\$20.50
				2014	\$2.34
				2013	\$5.64
				2012	\$2.03
				2011	\$0.09
				2010	(\$0.37)
				2009	\$0.30
				2008	\$1.50
				2007	\$0.30
				2006	\$0.97
				2004	\$0.06
				2003	\$9.60
				2002	\$9.38
				2001	\$9.44
				2000	\$9.54
				1998	\$0.17
				1997	\$0.37
		70-7010-27102	Interest Revenue	2020	\$62.64
				2019	\$52.79
				2018	\$73.02
				2017	\$222.82
				2016	\$11.60
				2015	\$8.27
				2014	\$1.11
				2013	\$3.10
				2012	\$1.24
				2011	\$0.07
				2010	(\$0.26)
				2009	\$0.33
				2008	\$1.36
				2007	\$0.31
				2006	\$1.03
				2004	\$0.08
				2003	\$12.25
				2002	\$12.66
				2001	\$13.43
				2000	\$14.27
		70-7010-27103	Refund Interest Revenue	2021	(\$1.41)
				Fund Total:	\$4,355.98



Fund Revenue Distribution For Period

From 07-01-2021 To 07-31-2021

istrict	Fund	Account	Description	Year	Period Revenue
				District Total:	\$4,355.98
				Totals by Year: 2021	(\$1.41)
				2020	\$2,036.88
				2019	\$548.56
				2018	\$477.60
				2017	\$1,108.13
				2016	\$45.11
				2015	\$28.77
				2014	\$3.45
				2013	\$8.74
				2012	\$3.27
				2011	\$0.16
				2010	(\$0.63)
				2009	\$0.63
				2008	\$2.86
				2007	\$0.61
				2006	\$2.00
				2004	\$0.14
				2003	\$21.85
				2002	\$22.04
				2001	\$22.87

2000

1998

1997

\$23.81

\$0.17

\$0.37



Fund Revenue Distribution For Period From 07-01-2021 To 07-31-2021

District	Fund	Account	Description	Year	Period Revenue
WILLAM	ALANE I	PARK & RECREATION DISTRICT			
	70-7020	WILLAMALANE PARK & RECREATI	ON DISTRICT		
		70-7020-27101	Revenue	2020	\$11,401.47
				2019	\$2,923.94
				2018	\$2,391.72
				2017	\$5,281.67
				2016	\$200.78
				2015	\$122.26
				2014	\$13.42
				2013	\$32.09
				2012	\$9.63
				2011	\$0.43
				2010	(\$1.79)
				2009	\$1.47
				2008	\$8.21
				2007	\$1.71
				2006	\$5.25
				2004	\$0.33
				2003	\$52.28
				2002	\$50.31
				2001	\$49.62
				2000	\$48.38
				1998	\$0.74
				1997	\$1.58
		70-7020-27102	Interest Revenue	2020	\$361.92
				2019	\$311.41
				2018	\$431.84
				2017	\$1,329.44
				2016	\$69.65
				2015	\$49.29
				2014	\$6.36
				2013	\$17.67
				2012	\$5.86
				2011	\$0.31
				2010	(\$1.21)
				2009	\$1.58
				2008	\$7.57
				2007	\$1.72
				2006	\$5.53
				2004	\$0.40
				2003	\$66.74
				2002	\$67.91
				2001	\$70.61
				2000	\$72.39
		70-7020-27103	Refund Interest Revenue	2021	(\$8.13)
				Fund Total:	\$25,464.36

Page 1



Fund Revenue Distribution For Period

From 07-01-2021 To 07-31-2021

District Fund	I Account	Description	Year	Period Revenue
			District Total:	\$25,464.36
			Totals by Year: 2021	(\$8.13)
			2020	\$11,763.39
			2019	\$3,235.35
			2018	\$2,823.56
			2017	\$6,611.11
			2016	\$270.43
			2015	\$171.55
			2014	\$19.78
			2013	\$49.76
			2012	\$15.49
			2011	\$0.74
			2010	(\$3.00)
			2009	\$3.05
			2008	\$15.78
			2007	\$3.43
			2006	\$10.78
			2004	\$0.73
			2003	\$119.02
			2002	\$118.22
			2001	\$120.23

2000

1998

1997

\$120.77

\$0.74

\$1.58



District Fund Accour	nt	Description		Year	Period Revenue
ALSEA SCHOOL DISTRIC	CT 7J				_
45-4114 ALSE	EA SCHOOL DISTRICT 7J				
45-4114	4-27101	Revenue		2020	\$9.90
				2019	\$2.49
				2018	\$2.03
				2017	\$4.44
				2016	\$0.16
				2015	\$0.10
				2014	\$0.01
				2013	\$0.03
				2008	\$0.01
				2003	\$0.05
				2002	\$0.06
				2001	\$0.06
		_		2000	\$0.06
45-4114	4-27102	Interest Revenue		2020	\$0.50
				2019	\$0.39
				2018	\$0.57
				2017	\$1.71
				2016	\$0.08
				2015	\$0.05
				2014	\$0.01
				2013	\$0.03
				2009	(\$0.01)
				2008	\$0.01
				2003	\$0.10
				2002	\$0.12
				2001	\$0.13
45 444	4.07400	Defined leterest Devenie		2000	\$0.13
45-4114	4-27103	Refund Interest Revenue		2021	(\$0.01)
			Fund	Total:	\$23.21
			District	Total:	\$23.21
			Totals by Year:	2021	(\$0.01)
				2020	\$10.40
				2019	\$2.88
				2018	\$2.60
				2017	\$6.15
				2016	\$0.24
				2015	\$0.15
				2014	\$0.02
				2013	\$0.06
				2009	(\$0.01)
				2008	\$0.02
				2003	\$0.15
				2002	\$0.18
				2002	\$0.19
				2000	\$0.19
				2000	φυ.19



Run: 8/5/2021 9:45:03 AM

LANE COUNTY

Fund Revenue Distribution For Period

District Fund	Account	Description	Year	Period Revenue
BETHEL SCHOO	L DISTRICT 52			
45-4052	BETHEL SCHOOL DISTRICT 52			
	45-4052-27101	Revenue	2020	\$16,681.60
			2019	\$4,187.34
			2018	\$3,372.88
			2017	\$7,278.50
			2016	\$266.34
			2015	\$217.49
			2014	\$22.66
			2013	\$52.54
			2012	\$19.31
			2011	\$0.87
			2010	(\$3.65
			2009	\$3.41
			2008	\$18.43
			2007	\$3.57
			2006	\$10.99
			2004	\$0.66
			2003	\$103.30
			2002	\$100.65
			2001	\$98.26
			2000	\$97.99
			1998	\$1.69
			1997	\$3.45
	45-4052-27102	Interest Revenue	2020	\$818.07
			2019	\$685.22
			2018	\$935.02
			2017	\$2,825.80
			2016	\$135.94
			2015	\$133.96
			2014	\$16.56
			2013	\$44.67
			2012	\$18.16
			2011	\$0.95
			2010	(\$4.03
			2009	\$5.41
			2008	\$24.65
			2007	\$5.53
			2006	\$17.90
			2004	\$1.25
			2003	\$203.83
			2002	\$210.00
			2001	\$216.16
			2000	\$226.66
	45-4052-27103	Refund Interest Revenue	2021	(\$11.89
	40 4032 27 100	retaile interest revenue		
47-4521	BETHEL SCHOOL DISTRICT 52 BO	ND	Fund Total:	\$39,048.10
	47-4521-27101	Revenue	2020	\$6,115.23
			2019	\$1,308.03
			2018	\$1,043.88
			2017	\$2,325.64
			2016	\$86.08



Fund Revenue Distribution For Period

From 07-01-2021 To 07-31-2021

OREGON			From 07-01-2021 10 07-31-2021			
District	Fund	Account	Description		Year	Period Revenue
		47-4521-27102	Interest Revenue		2020	\$299.88
					2019	\$214.04
					2018	\$289.39
					2017	\$902.94
					2016	\$43.91
		47-4521-27103	Refund Interest Revenue		2021	(\$4.36)
				Fund	l Total:	\$12,624.66
				District	Total:	\$51,672.76
				Totals by Year:	2021	(\$16.25)
					2020	\$23,914.78
					2019	\$6,394.63
					2018	\$5,641.17
					2017	\$13,332.88
					2016	\$532.27
					2015	\$351.45
					2014	\$39.22
					2013	\$97.21
					2012	\$37.47
					2011	\$1.82
					2010	(\$7.68)
					2009	\$8.82
					2008	\$43.08
					2007	\$9.10
					2006	\$28.89
					2004	\$1.91
					2003	\$307.13
					2002	\$310.65
					2001	\$314.42
					2000	\$324.65
					1998	\$1.69
				1	-	

1997

\$3.45



District	Fund	Account	Description	Year	Period Revenue
BLACHL	Y SCHO	OL DISTRICT 90			
	45-409	BLACHLY SCHOOL DISTRICT			
		45-4090-27101	Revenue	2020	\$313.92
				2019	\$79.09
				2018	\$62.69
				2017	\$138.11
				2016	\$5.20
				2015	\$3.21
				2014	\$0.31
				2013	\$0.73
				2012	\$0.28
				2011	\$0.01
				2010	(\$0.06)
				2009	\$0.03
				2008	\$0.24
				2007	\$0.05
				2006	\$0.15
				2004	\$0.01
				2003	\$1.38
				2002	\$1.33
				2001	\$1.36
				2000	\$1.38
				1998	\$0.02
				1997	\$0.04
		45-4090-27102	Interest Revenue	2020	\$15.41
				2019	\$12.92
				2018	\$17.38
				2017	\$53.60
				2016	\$2.66
				2015	\$1.96
				2014	\$0.24
				2013	\$0.64
				2012	\$0.28
				2011	\$0.01
				2010	(\$0.06)
				2009	\$0.08
				2008	\$0.33
				2007	\$0.08
				2006	\$0.25
				2004	\$0.02
				2003	\$2.73
				2002	\$2.78
				2001	\$2.99
				2000	\$3.18
		45-4090-27103	Refund Interest Revenue	2021	(\$0.22)
				Fund Total:	\$726.74



Fund Revenue Distribution For Period

From 07-01-2021 To 07-31-2021

District	Fund	Account	Description	Year	Period Revenue
			Distri	ct Total:	\$726.74
			Totals by Year	: 2021	(\$0.22)
				2020	\$329.33
				2019	\$92.01
				2018	\$80.07
				2017	\$191.71
				2016	\$7.86
				2015	\$5.17
				2014	\$0.55
				2013	\$1.37
				2012	\$0.56
				2011	\$0.02
				2010	(\$0.12)
				2009	\$0.11
				2008	\$0.57
				2007	\$0.13
				2006	\$0.40
				2004	\$0.03
				2003	\$4.11
				2002	\$4.11
				2001	\$4.35

2000

1998

1997

\$4.56

\$0.02



District	Fund	Account	Description	Year	Period Revenue
CRESW	ELL SCH	IOOL DISTRICT 40			
	45-4040	CRESWELL SCHOOL DISTRICT 40			
		45-4040-27101	Revenue	2020	\$4,870.51
				2019	\$1,266.11
				2018	\$1,056.01
				2017	\$2,313.60
				2016	\$96.54
				2015	\$58.96
				2014	\$6.30
				2013	\$14.76
				2012	\$5.39
				2011	\$0.25
				2010	(\$1.03)
				2009	\$0.80
				2008	\$4.51
				2007	\$0.88
				2006	\$2.21
				2004	\$0.14
				2003	\$22.37
				2002	\$19.87
				2001	\$19.90
				2000	\$20.16
				1998	\$0.21
				1997	\$0.42
		45-4040-27102	Interest Revenue	2020	\$238.86
				2019	\$207.18
				2018	\$292.77
				2017	\$898.20
				2016	\$49.30
				2015	\$36.30
				2014	\$4.62
				2013	\$12.53
				2012	\$5.07
				2011	\$0.27
				2010	(\$1.13)
				2009	\$1.30
				2008	\$6.08
				2007	\$1.36
				2006	\$3.60
				2004	\$0.27
				2003	\$44.13
				2002	\$41.46
				2001	\$43.77
				2000	\$46.64
		45-4040-27103	Refund Interest Revenue	2021	(\$3.47)
				Fund Total:	\$11,707.98



Fund Revenue Distribution For Period

From 07-01-2021 To 07-31-2021

District Fund Accoun	t Description	Year	Period Revenue
		District Total:	\$11,707.98
		Totals by Year: 2021	(\$3.47)
		2020	\$5,109.37
		2019	\$1,473.29
		2018	\$1,348.78
		2017	\$3,211.80
		2016	\$145.84
		2015	\$95.26
		2014	\$10.92
		2013	\$27.29
		2012	\$10.46
		2011	\$0.52
		2010	(\$2.16)
		2009	\$2.10
		2008	\$10.59
		2007	\$2.24
		2006	\$5.81
		2004	\$0.41
		2003	\$66.50
		2002	\$61.33
		2001	\$63.67

2000

1998

1997

\$66.80

\$0.21



District	Fund	Account	Description	Year	Period Revenue
CROW-	APPLEG	ATE-LORANE SCHOOL DISTRICT 66			
	45-406	6 CROW-APPLEGATE-LORANE SCH	OOL DISTRICT 66		
		45-4066-27101	Revenue	2020	\$1,806.20
				2019	\$442.38
				2018	\$355.71
				2017	\$750.01
				2016	\$24.02
				2015	\$14.20
				2014	\$1.45
				2013	\$3.40
				2012	\$1.22
				2011	\$0.06
				2010	(\$0.27)
				2009	\$0.22
				2008	\$1.23
				2007	\$0.25
				2006	\$0.77
				2004	\$0.04
				2003	\$6.42
				2002	\$7.69
				2001	\$7.93
				2000	\$7.68
				1998	\$0.12
				1997	\$0.24
		45-4066-27102	Interest Revenue	2020	\$88.59
				2019	\$72.38
				2018	\$98.61
				2017	\$291.21
				2016	\$12.28
				2015	\$8.74
				2014	\$1.06
				2013	\$2.87
				2012	\$1.14
				2011	\$0.07
				2010	(\$0.29)
				2009	\$0.36
				2008	\$1.72
				2007	\$0.39
				2006	\$1.25
				2004	\$0.08
				2003	\$12.68
				2002	\$16.05
				2001	\$17.45
				2000	\$17.76
		45-4066-27103	Refund Interest Revenue	2021	(\$1.29)
				Fund Total:	\$4,074.08



Fund Revenue Distribution For Period From 07-01-2021 To 07-31-2021

District Fund Account Description Year Period Revenue

Distric	t Total:	\$4,074.08
Totals by Year:	2021	(\$1.29)
	2020	\$1,894.79
	2019	\$514.76
	2018	\$454.32
	2017	\$1,041.22
	2016	\$36.30
	2015	\$22.94
	2014	\$2.51
	2013	\$6.27
	2012	\$2.36
	2011	\$0.13
	2010	(\$0.56)
	2009	\$0.58
	2008	\$2.95
	2007	\$0.64
	2006	\$2.02
	2004	\$0.12
	2003	\$19.10
	2002	\$23.74
	2001	\$25.38
	2000	\$25.44
	1998	\$0.12
	1997	\$0.24



District Fund	Account	Description	Year	Period Revenue
EUGENE SCHOO	OL DISTRICT 4J			
45-400	4 EUGENE SCHOOL DISTRICT 4J			
	45-4004-27101	Revenue	2020	\$127,853.84
			2019	\$31,834.07
			2018	\$23,613.87
			2017	\$50,641.75
			2016	\$1,867.04
			2015	\$1,131.74
			2014	\$116.99
			2013	\$267.34
			2012	\$90.43
			2011	\$4.31
			2010	(\$18.50)
			2009	\$16.23
			2008	\$85.18
			2007	\$17.35
			2006	\$54.51
			2004	\$2.88
			2003	\$436.86
			2002	\$435.35
			2001	\$392.08
			2000	\$401.07
	45 4004 07400		1998	\$6.01
			1997	\$13.08
	45-4004-27102	Interest Revenue	2020	\$6,270.15
			2019	\$5,209.18
			2018	\$6,546.20
			2017	\$19,661.10
			2016	\$953.00
			2015	\$697.17
			2014	\$85.64
			2013	\$227.26
			2012	\$85.03
			2011	\$4.72
			2010 2009	(\$20.35) \$25.77
			2009	\$23.77 \$118.93
			2007	\$26.88
			2007	\$88.83
			2004	\$5.44
			2004	\$862.04
			2002	\$908.37
			2001	\$862.52
			2000	\$927.71
	45-4004-27103	Refund Interest Revenue	2021	(\$91.19)
			Fund Total:	\$282,717.88



Fund Revenue Distribution For Period

From 07-01-2021 To 07-31-2021

District Fund **Period Revenue** Account Description Year **District Total:** \$282,717.88 Totals by Year: 2021 (\$91.19) 2020 \$134,123.99 2019 \$37,043.25 2018 \$30,160.07 2017 \$70,302.85 2016 \$2,820.04 2015 \$1,828.91 2014 \$202.63 2013 \$494.60 2012 \$175.46 2011 \$9.03 2010 (\$38.85)2009 \$42.00 2008 \$204.11 2007 \$44.23 2006 \$143.34 2004 \$8.32 2003 \$1,298.90 2002 \$1,343.72 2001 \$1,254.60

2000

1998

1997

\$1,328.78

\$6.01

\$13.08



District	Fund	Account	Description	Year	Period Revenue
FERN R	IDGE SC	HOOL DISTRICT 28J			
	45-4028	FERN RIDGE SCHOOL DISTRICT 28J	J		
		45-4028-27101	Revenue	2020	\$6,521.50
				2019	\$1,668.09
				2018	\$1,337.61
				2017	\$2,922.53
				2016	\$108.50
				2015	\$66.30
				2014	\$6.88
				2013	\$16.26
				2012	\$5.81
				2011	\$0.27
				2010	(\$1.10)
				2009	\$0.89
				2008	\$4.75
				2007	\$0.92
				2006	\$2.97
				2004	\$0.17
				2003	\$27.66
				2002	\$25.34
				2001	\$25.15
				2000	\$25.06
				1998	\$0.42
				1997	\$0.59
		45-4028-27102	Interest Revenue	2020	\$319.81
				2019	\$272.95
				2018	\$370.82
				2017	\$1,134.61
				2016	\$55.39
				2015	\$40.87
				2014	\$5.03
				2013	\$13.82
				2012	\$5.46
				2011	\$0.29
				2010	(\$1.22)
				2009	\$1.41
				2008	\$6.39
				2007	\$1.43
				2006	\$4.84
				2004	\$0.34
				2003	\$54.58
				2002	\$52.88
				2001	\$55.32
				2000	\$57.97
		45-4028-27103	Refund Interest Revenue	2021	(\$4.65)
				Fund Total:	\$15,214.91



Run: 8/5/2021 9:45:03 AM

LANE COUNTY

Fund Revenue Distribution For Period

From 07-01-2021 To 07-31-2021

istrict	Fund	Account	Description	Year	Period Revenue
				District Total:	\$15,214.91
				Totals by Year: 2021	(\$4.65)
				2020	\$6,841.31
				2019	\$1,941.04
				2018	\$1,708.43
				2017	\$4,057.14
				2016	\$163.89
				2015	\$107.17
				2014	\$11.91
				2013	\$30.08
				2012	\$11.27
				2011	\$0.56
				2010	(\$2.32)
				2009	\$2.30
				2008	\$11.14
				2007	\$2.35
				2006	\$7.81
				2004	\$0.51
				2003	\$82.24
				2002	\$78.22
				2001	\$80.47

\$83.03

\$0.42

\$0.59

2000 1998

1997



Fund Revenue Distribution For Period

From 07-01-2021 To 07-31-2021

District	Fund	Account	Description	Year	Period Revenue
HARRIS		HOOL DISTRICT 7			
	45-4055				
		45-4055-27101	Revenue	2002	\$0.09
				2001	\$0.09
				2000	\$0.08
		45-4055-27102	Interest Revenue	2002	\$0.18
				2001	\$0.20
				2000	\$0.18
				Fund Total:	\$0.82
	45-4155			2000	0405.50
		45-4155-27101	Revenue	2020	\$185.58
				2019	\$46.51
				2018	\$48.35
				2017	\$102.40
				2016	\$3.85
				2015	\$2.41
				2014	\$0.24
				2013	\$0.56
				2012	\$0.22
				2011	\$0.01
				2010	(\$0.04)
				2009	\$0.03
				2008	\$0.18
				2007	\$0.04
				2006	\$0.11
				2004	\$0.01
				2003	\$1.17
				2002	\$1.09
				2001	\$1.12
				2000	\$1.18
				1998	\$0.01
				1997	\$0.03
		45-4155-27102	Interest Revenue	2020	\$9.08
				2019	\$7.59
				2018	\$13.43
				2017	\$39.74
				2016	\$1.97
				2015	\$1.46
				2014	\$0.18
				2013	\$0.49
				2012	\$0.20
				2011	\$0.01
				2010	(\$0.04)
				2009	\$0.05
				2008	\$0.25
				2007	\$0.06
				2006	\$0.18
				2004	\$0.01
				2003	\$2.31
				2002	\$2.28
				2001	\$2.47
				2000	\$2.73



Fund Revenue Distribution For Period

COUNTY	From 07-01-2021 To 07-31-2021					
District	Fund	Account	Description		Year	Period Revenue
		45-4155-27103	Refund Interest Revenue		2021	(\$0.13)
				Fund	Total:	\$479.38
	47-4111	HARRISBURG SCHOOL DISTRICT				
		47-4111-27101	Revenue		2020	\$63.67
					2019	\$17.31
		47-4111-27102	Interest Revenue		2020	\$3.10
					2019	\$2.81
		47-4111-27103	Refund Interest Revenue		2021	(\$0.05)
				Fund	Total:	\$86.84
				District	Total:	\$567.04
				Totals by Year:	2021	(\$0.18)
				_	2020	\$261.43
					2019	\$74.22
					2018	\$61.78
					2017	\$142.14
					2016	\$5.82
					2015	\$3.87
					2014	\$0.42
					2013	\$1.05
					2012	\$0.42
					2011	\$0.02
					2010	(\$0.08)
					2009	\$0.08
					2008	\$0.43
					2007	\$0.10
					2006	\$0.29
					2004	\$0.02
					2003	\$3.48
					2002	\$3.64
					2001	\$3.88
					2000	\$4.17
					1998	\$0.01

1997



Fund Revenue Distribution For Period From 07-01-2021 To 07-31-2021

COUNTY			From 07-01-2021 To 07-31-2021		
District	Fund	Account	Description	Year	Period Revenue
JUNCTIO	ON CITY S	SCHOOL DISTRICT 69			
	45-4069	JUNCTION CITY SCHOOL	_ DISTRICT 69		
		45-4069-27101	Revenue	2020	\$7,244.41
				2019	\$1,824.79
				2018	\$1,461.17
				2017	\$3,182.21
				2016	\$118.79
				2015	\$53.41
				2014	\$5.57
				2013	\$12.64
				2012	\$4.55
				2011	\$0.21
				2010	(\$0.87)
				2009	\$0.71
				2008	\$3.82
				2007	\$0.76
				2006	\$2.32
				2004	\$0.13
				2003	\$28.57
				2002	\$26.69
				2001	\$26.53
				2000	\$26.48
				1998	\$0.45
				1997	\$0.93
		45-4069-27102	Interest Revenue	2020	\$355.30
				2019	\$298.64
				2018	\$405.04
				2017	\$1,235.46
				2016	\$60.65
				2015	\$32.91
				2014	\$4.07
				2013	\$10.74
				2012	\$4.29
				2011	\$0.23
				2010	(\$0.96)
				2009	\$1.13
				2008	\$5.20
				2007	\$1.17
				2006	\$3.78
				2004	\$0.26
				2003	\$56.37
				2002	\$55.69
				2001	\$58.37
				2000	\$61.25
		45-4069-27103	Refund Interest Revenue	2021	(\$5.17)

Fund Total:

\$16,668.69



Fund Revenue Distribution For Period

From 07-01-2021 To 07-31-2021

District Fund Description **Period Revenue** Account Year **District Total:** \$16,668.69 Totals by Year: 2021 (\$5.17) 2020 \$7,599.71 2019 \$2,123.43 2018 \$1,866.21 2017 \$4,417.67 \$179.44 2016 2015 \$86.32 2014 \$9.64 2013 \$23.38 2012 \$8.84 2011 \$0.44 2010 (\$1.83)2009 \$1.84 2008 \$9.02 2007 \$1.93 2006 \$6.10 2004 \$0.39 2003 \$84.94 2002 \$82.38

2001

2000

1998

1997

\$84.90

\$87.73

\$0.45



District	Fund	Account	Description	Year	Period Revenue
LANE C	OMMUNI	TY COLLEGE			
	48-4180	LANE COMMUNITY COLLEGE			
		48-4180-27101	Revenue	2020	\$32,742.68
				2019	\$7,140.96
				2018	\$5,794.34
				2017	\$12,663.35
				2016	\$469.71
				2015	\$279.17
				2014	\$30.61
				2013	\$71.59
				2012	\$25.96
				2011	\$1.20
				2010	(\$4.90)
				2009	\$4.04
				2008	\$21.57
				2007	\$4.20
				2006	\$13.17
				2004	\$0.81
				2003	\$125.03
				2002	\$119.84
				2001	\$116.20
				2000	\$114.20
				1998	\$1.99
				1997	\$3.91
		48-4180-27102	Interest Revenue	2020	\$1,605.76
				2019	\$1,168.52
				2018	\$1,606.34
				2017	\$4,916.39
				2016	\$239.75
				2015	\$171.97
				2014	\$22.39
				2013	\$60.85
				2012	\$24.41
				2011	\$1.31
				2010	(\$5.39)
				2009	\$6.40
				2008	\$28.98
				2007	\$6.50
				2006	\$21.46
				2004	\$1.53
				2003	\$246.71
				2002	\$250.05
				2001	\$255.61
				2000	\$264.17
		48-4180-27103	Refund Interest Revenue	2021	(\$23.35)
				Fund Total:	\$70,609.99



Fund Revenue Distribution For Period

From 07-01-2021 To 07-31-2021

	Description	Year	Period Revenue
		District Total:	\$70,609.99
		Totals by Year: 2021	(\$23.35)
		2020	\$34,348.44
		2019	\$8,309.48
		2018	\$7,400.68
		2017	\$17,579.74
		2016	\$709.46
		2015	\$451.14
		2014	\$53.00
		2013	\$132.44
		2012	\$50.37
		2011	\$2.51
		2010	(\$10.29)
		2009	\$10.44
		2008	\$50.55
		2007	\$10.70
		2006	\$34.63
		2004	\$2.34
		2003	\$371.74
		2002	\$369.89
		2001	\$371.81

2000

1998

1997

\$378.37

\$1.99

\$3.91



District	Fund	Account	Description	Year	Period Revenue
LANE EI	DUCATIO	N SERVICE DISTRICT			
	05-0000	LANE EDUCATION SERVICE DISTRI	СТ		
		05-0000-27101	Revenue	2020	\$7,522.94
				2019	\$1,882.26
				2018	\$1,519.88
				2017	\$3,315.26
				2016	\$123.52
				2015	\$75.39
				2014	\$7.84
				2013	\$18.26
				2012	\$6.62
				2011	\$0.30
				2010	(\$1.27)
				2009	\$1.05
				2008	\$5.51
				2007	\$1.12
				2006	\$3.45
				2004	\$0.20
				2003	\$31.54
				2002	\$30.01
				2001	\$29.99
				2000	\$29.01
				1998	\$0.49
				1997	\$1.01
		05-0000-27102	Interest Revenue	2020	\$368.92
				2019	\$308.01
				2018	\$421.32
				2017	\$1,287.11
				2016	\$63.04
				2015	\$46.45
				2014	\$5.76
				2013	\$15.51
				2012	\$6.24
				2011	\$0.33
				2010	(\$1.39)
				2009	\$1.67
				2008	\$7.70
				2007	\$1.74
				2006	\$5.62
				2004	\$0.38
				2003	\$62.24
				2002	\$62.61
				2001	\$65.97
		05-0000-27103	Refund Interest Revenue	2000 2021	\$67.11 (\$5.36)
				Fund Total:	\$17,395.36
				Fully Total:	φ11,393.30



Fund Revenue Distribution For Period

From 07-01-2021 To 07-31-2021

Totals by Year: 2021 (\$5.36) 2020 \$7,891.86 2019 \$2,190.27 2018 \$1,941.20 2017 \$4,602.37 2016 \$186.56 2015 \$112.84 2014 \$13.60 2013 \$33.77 2012 \$12.86 2011 \$0.63 2010 (\$2.66) 2009 \$2.72 2008 \$13.21 2007 \$2.86 2006 \$9.07 2004 \$0.58 2004 \$0.58	District	Fund	Account	Description	Year	Period Revenue
2020 \$7,891.86 2019 \$2,190.27 2018 \$1,941.20 2017 \$4,602.37 2016 \$186.56 2015 \$121.84 2014 \$13.60 2013 \$33.77 2012 \$12.86 2011 \$0.63 2010 \$(\$2.66) 2009 \$2.72 2008 \$13.21 2007 \$2.86 2006 \$9.07 2004 \$0.58 2004 \$0.58				District	Total:	\$17,395.36
2019 \$2,190.27 2018 \$1,941.20 2017 \$4,602.37 2016 \$186.56 2015 \$121.84 2014 \$13.60 2013 \$33.77 2012 \$12.86 2011 \$0.63 2010 (\$2.66) 2009 \$2.72 2008 \$13.21 2007 \$2.86 2006 \$9.07 2004 \$0.58 2004 \$0.58				Totals by Year:	2021	(\$5.36)
2018 \$1,941.20 2017 \$4,602.37 2016 \$186.56 2015 \$121.84 2014 \$13.60 2013 \$33.77 2012 \$12.86 2011 \$0.63 2010 (\$2.66) 2009 \$2.72 2008 \$13.21 2007 \$2.86 2006 \$9.07 2004 \$0.58 2004 \$0.58					2020	\$7,891.86
2017 \$4,602.37 2016 \$186.56 2015 \$121.84 2014 \$13.60 2013 \$33.77 2012 \$12.86 2011 \$0.63 2010 (\$2.66) 2009 \$2.72 2008 \$13.21 2007 \$2.86 2006 \$9.07 2004 \$0.58 2003 \$93.78					2019	\$2,190.27
2016 \$186.56 2015 \$121.84 2014 \$13.60 2013 \$33.77 2012 \$12.86 2011 \$0.63 2010 (\$2.66) 2009 \$2.72 2008 \$13.21 2007 \$2.86 2006 \$9.07 2004 \$0.58 2003 \$93.78					2018	\$1,941.20
2015 \$121.84 2014 \$13.60 2013 \$33.77 2012 \$12.86 2011 \$0.63 2010 (\$2.66) 2009 \$2.72 2008 \$13.21 2007 \$2.86 2006 \$9.07 2004 \$0.58 2003 \$93.78					2017	\$4,602.37
2014 \$13.60 2013 \$33.77 2012 \$12.86 2011 \$0.63 2010 (\$2.66) 2009 \$2.72 2008 \$13.21 2007 \$2.86 2006 \$9.07 2004 \$0.58 2003 \$93.78					2016	\$186.56
2013 \$33.77 2012 \$12.86 2011 \$0.63 2010 (\$2.66) 2009 \$2.72 2008 \$13.21 2007 \$2.86 2006 \$9.07 2004 \$0.58 2003 \$93.78					2015	\$121.84
2012 \$12.86 2011 \$0.63 2010 (\$2.66) 2009 \$2.72 2008 \$13.21 2007 \$2.86 2006 \$9.07 2004 \$0.58 2003 \$93.78					2014	\$13.60
2012 \$12.86 2011 \$0.63 2010 (\$2.66) 2009 \$2.72 2008 \$13.21 2007 \$2.86 2006 \$9.07 2004 \$0.58 2003 \$93.78					2013	\$33.77
2011 \$0.63 2010 (\$2.66) 2009 \$2.72 2008 \$13.21 2007 \$2.86 2006 \$9.07 2004 \$0.58 2003 \$93.78					2012	
2010 (\$2.66) 2009 \$2.72 2008 \$13.21 2007 \$2.86 2006 \$9.07 2004 \$0.58 2003 \$93.78					2011	
2009 \$2.72 2008 \$13.21 2007 \$2.86 2006 \$9.07 2004 \$0.58 2003 \$93.78					2010	(\$2.66)
2008 \$13.21 2007 \$2.86 2006 \$9.07 2004 \$0.58 2003 \$93.78					2009	
2007 \$2.86 2006 \$9.07 2004 \$0.58 2003 \$93.78					2008	
2006 \$9.07 2004 \$0.58 2003 \$93.78					2007	\$2.86
2004 \$0.58 2003 \$93.78					2006	
2003 \$93.78					2004	
					2002	\$92.62

2001

2000 1998

1997

\$95.96 \$96.12

\$0.49

\$1.01



Run: 8/5/2021 9:45:03 AM

LANE COUNTY

District Fund	Account	Description	Year	Period Revenue
LINCOLN COUN	TY SCHOOL DISTRICT 143			
45-4143	B LINCOLN COUNTY SCHOO	DL DISTRICT		
	45-4143-27101	Revenue	2020	\$255.14
			2019	\$61.85
			2018	\$51.53
			2017	\$112.72
			2016	\$4.21
			2015	\$2.62
			2014	\$0.26
			2013	\$0.62
			2012	\$0.22
			2011	\$0.01
			2010	(\$0.04)
			2009	\$0.03
			2008	\$0.20
			2007	\$0.04
			2006	\$0.12
			2004	\$0.01
			2003	\$0.99
			2002	\$0.98
			2001	\$1.03
			2000	\$0.96
			1998	\$0.02
			1997	\$0.04
	45-4143-27102	Interest Revenue	2020	\$12.53
			2019	\$10.13
			2018	\$14.28
			2017	\$43.77
			2016	\$2.15
			2015	\$1.61
			2014	\$0.20
			2013	\$0.54
			2012	\$0.21
			2011	\$0.01
			2010	(\$0.06)
			2009	\$0.06
			2008	\$0.27
			2007	\$0.06
			2006	\$0.20
			2004	\$0.01
			2003	\$1.96
			2002	\$2.04
			2001	\$2.26
			2000	\$2.21
	45-4143-27103	Refund Interest Revenue	2021	(\$0.18)
			Fund Total:	
45-4165	5 LINCOLN COUNTY SCHOO	DL DISTRICT 165	runa rotal:	\$587.82
-101100	45-4165-27101	Revenue	2003	\$0.10
			2002	\$0.12
			2001	\$0.12
			2000	\$0.12
	45-4165-27102	Interest Revenue	2003	\$0.20
			2000	ψ0.20



Run: 8/5/2021 9:45:03 AM

Fund Revenue Distribution For Period

From 07-01-2021 To 07-31-2021

District	Fund	Account	Description		Year	Period Revenue
		45-4165-27102	Interest Revenue		2002	\$0.25
					2001	\$0.25
					2000	\$0.28
				Fund	l Total:	\$1.44
				District	Total:	\$589.26
				Totals by Year:	2021	(\$0.18)
					2020	\$267.67
					2019	\$71.98
					2018	\$65.81
					2017	\$156.49
					2016	\$6.36
					2015	\$4.23
					2014	\$0.46
					2013	\$1.16
					2012	\$0.43
					2011	\$0.02
					2010	(\$0.10)
					2009	\$0.09
					2008	\$0.47
					2007	\$0.10
					2006	\$0.32
					2004	\$0.02
					2003	\$3.25
					2002	\$3.39
					2001	\$3.66
					2000	\$3.57
					1998	\$0.02

1997



Fund Revenue Distribution For Period

From 07-01-2021 To 07-31-2021

District Fund	Account	Description	Year	Period Revenue
LINN-BENTON-I	LINCOLN ESD			
45-417	0 LINN-BENTON-LINCOLN ESD			
	45-4170-27101	Revenue	2020	\$30.35
			2019	\$7.49
			2018	\$6.12
			2017	\$13.58
			2016	\$0.48
			2015	\$0.30
			2014	\$0.03
			2013	\$0.07
			2012	\$0.02
			2010	(\$0.01)
			2009	\$0.01
			2008	\$0.02
			2006	\$0.02
			2003	\$0.13
			2002	\$0.13
			2001	\$0.13
			2000	\$0.13
	45-4170-27102	Interest Revenue	2020	\$1.50
			2019	\$1.25
			2018	\$1.72
			2017	\$5.30
			2016	\$0.28
			2015	\$0.18
			2014	\$0.02
			2013	\$0.06
			2012	\$0.02
			2010	(\$0.01)
			2009	\$0.01
			2008	\$0.03
			2007	\$0.01
			2006	\$0.02
			2003	\$0.26
			2002	\$0.27
			2001	\$0.29
			2000	\$0.30
	45-4170-27103	Refund Interest Revenue	2021	(\$0.02)
			Fund Total:	\$70.49



Fund Revenue Distribution For Period

From 07-01-2021 To 07-31-2021

District	Fund	Account	Description	Year	Period Revenue
				District Total:	\$70.49
				Totals by Year: 2021	(\$0.02)
				2020	\$31.85
				2019	\$8.74
				2018	\$7.84
				2017	\$18.88
				2016	\$0.76
				2015	\$0.48
				2014	\$0.05
				2013	\$0.13
				2012	\$0.04
				2010	(\$0.02)
				2009	\$0.02
				2008	\$0.05
				2007	
				2006	
				2003	
				2002	

2001

2000

\$0.42



District	Fund	Account	Description	Year	Period Revenue
LOWELL	SCHOO	DL DISTRICT 71			
	45-4071	LOWELL SCHOOL DISTRICT 71			
		45-4071-27101	Revenue	2020	\$1,482.30
				2019	\$371.21
				2018	\$297.13
				2017	\$535.03
				2016	\$18.92
				2015	\$11.37
				2014	\$1.15
				2013	\$2.69
				2012	\$1.04
				2011	\$0.05
				2010	(\$0.20)
				2009	\$0.16
				2008	\$0.86
				2007	\$0.17
				2006	\$0.53
				2004	\$0.03
				2003	\$5.16
				2002	\$5.11
				2001	\$5.11
				2000	\$5.02
				1998	\$0.08
				1997	\$0.17
		45-4071-27102	Interest Revenue	2020	\$72.67
				2019	\$60.76
				2018	\$82.38
				2017	\$207.74
				2016	\$9.66
				2015	\$7.01
				2014	\$0.86
				2013	\$2.29
				2012	\$0.98
				2011	\$0.05
				2010	(\$0.20)
				2009	\$0.25
				2008	\$1.20
				2007	\$0.27
				2006	\$0.87
				2004	\$0.06
				2003	\$10.19
				2002	\$10.66
				2001	\$11.23
				2000	\$11.60
		45-4071-27103	Refund Interest Revenue	2021	(\$1.06)
				Fund Total:	\$3,232.56



Fund Revenue Distribution For Period From 07-01-2021 To 07-31-2021

District Fund Account Description Year **Period Revenue**

District	Total:	\$3,232.56
Totals by Year:	2021	(\$1.06)
	2020	\$1,554.97
	2019	\$431.97
	2018	\$379.51
	2017	\$742.77
	2016	\$28.58
	2015	\$18.38
	2014	\$2.01
	2013	\$4.98
	2012	\$2.02
	2011	\$0.10
	2010	(\$0.40)
	2009	\$0.41
	2008	\$2.06
	2007	\$0.44
	2006	\$1.40
	2004	\$0.09
	2003	\$15.35
	2002	\$15.77
	2001	\$16.34
	2000	\$16.62
	1998	\$0.08
	1997	\$0.17



District	Fund	Account	Description	Year	Period Revenue
MAPLE	TON SCH	IOOL DISTRICT 32			
	45-403	2 MAPLETON SCHOOL DISTRICT 32			
		45-4032-27101	Revenue	2020	\$872.65
				2019	\$221.78
				2018	\$177.67
				2017	\$391.06
				2016	\$14.56
				2015	\$6.93
				2014	\$0.71
				2013	\$1.70
				2012	\$0.63
				2011	\$0.03
				2010	(\$0.13)
				2009	\$0.10
				2008	\$0.57
				2007	\$0.11
				2006	\$0.35
				2004	\$0.02
				2003	\$3.22
				2002	\$3.17
				2001	\$3.27
				2000	\$3.32
				1998	\$0.05
				1997	\$0.11
		45-4032-27102	Interest Revenue	2020	\$42.81
				2019	\$36.27
				2018	\$49.28
				2017	\$151.80
				2016	\$7.45
				2015	\$4.26
				2014	\$0.52
				2013	\$1.44
				2012	\$0.59
				2011	\$0.03
				2010	(\$0.14)
				2009	\$0.16
				2008	\$0.78
				2007	\$0.18
				2006	\$0.58
				2004	\$0.04
				2003	\$6.35
				2002	\$6.60
				2001	\$7.20
				2000	\$7.68
		45-4032-27103	Refund Interest Revenue	2021	(\$0.62)
				Fund Total:	\$2,025.14



Fund Revenue Distribution For Period

From 07-01-2021 To 07-31-2021

District	Fund	Account	Description	Year	Period Revenue
			Distric	ct Total:	\$2,025.14
			Totals by Year:	2021	(\$0.62)
				2020	\$915.46
				2019	\$258.05
				2018	\$226.95
				2017	\$542.86
				2016	\$22.01
				2015	\$11.19
				2014	\$1.23
				2013	\$3.14
				2012	\$1.22
				2011	\$0.06
				2010	(\$0.27)
				2009	\$0.26
				2008	\$1.35
				2007	\$0.29
				2006	\$0.93
				2004	\$0.06
				2003	\$9.57
				2002	\$9.77
				2001	\$10.47
				2000	\$11.00

1998

1997

\$0.05



District	Fund	Account	Description	Year	Period Revenue
MARCO	LA SCHO	OOL DISTRICT 79J			
	45-4079	MARCOLA SCHOOL DISTRICT 79J			
		45-4079-27101	Revenue	2020	\$1,306.03
				2019	\$327.56
				2018	\$262.77
				2017	\$570.69
				2016	\$21.44
				2015	\$12.98
				2014	\$0.92
				2013	\$2.12
				2012	\$0.77
				2011	\$0.03
				2010	(\$0.15)
				2009	\$0.12
				2008	\$0.62
				2007	\$0.13
				2006	\$0.40
				2004	\$0.02
				2003	\$3.67
				2002	\$3.76
				2001	\$4.55
				2000	\$4.58
				1998	\$0.08
				1997	\$0.16
		45-4079-27102	Interest Revenue	2020	\$64.04
				2019	\$53.60
				2018	\$72.82
				2017	\$221.62
				2016	\$10.95
				2015	\$8.01
				2014	\$0.69
				2013	\$1.81
				2012	\$0.73
				2011	\$0.04
				2010	(\$0.17)
				2009	\$0.18
				2008	\$0.88
				2007	\$0.20
				2006	\$0.65
				2004	\$0.04
				2003	\$7.24
				2002	\$7.85
				2001	\$10.00
		45 4070 07400	B (11)	2000	\$10.60
		45-4079-27103	Refund Interest Revenue	2021	(\$0.94)
				Fund Total:	\$2,994.09



Fund Revenue Distribution For Period

From 07-01-2021 To 07-31-2021

District Fund	Account	Description	Year	Period Revenue
			District Total:	\$2,994.09
			Totals by Year: 2021	(\$0.94)
			2020	\$1,370.07
			2019	\$381.16
			2018	\$335.59
			2017	\$792.31
			2016	\$32.39
			2015	\$20.99
			2014	\$1.61
			2013	\$3.93
			2012	\$1.50
			2011	\$0.07
			2010	(\$0.32)
			2009	\$0.30
			2008	\$1.50
			2007	\$0.33
			2006	\$1.05
			2004	\$0.06
			2003	\$10.91
			2002	\$11.61
			2001	\$14.55

2000

1998

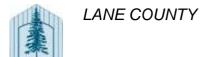
1997

\$15.18

\$0.08



District	Fund	Account	Description	Year	Period Revenue
MCKEN	ZIE SCHO	OOL DISTRICT 68			
	45-4068	MCKENZIE SCHOOL DISTRICT 68			
		45-4068-27101	Revenue	2020	\$1,864.05
				2019	\$466.31
				2018	\$379.64
				2017	\$828.55
				2016	\$44.62
				2015	\$27.26
				2014	\$2.86
				2013	\$6.79
				2012	\$2.49
				2011	\$0.11
				2010	(\$0.46)
				2009	\$0.37
				2008	\$2.00
				2007	\$0.41
				2006	\$1.25
				2004	\$0.07
				2003	\$11.39
				2002	\$11.75
				2001	\$11.74
				2000	\$11.65
				1998	\$0.20
				1997	\$0.26
		45-4068-27102	Interest Revenue	2020	\$91.42
				2019	\$76.31
				2018	\$105.24
				2017	\$321.69
				2016	\$22.78
				2015	\$16.82
				2014	\$2.09
				2013	\$5.78
				2012	\$2.34
				2011	\$0.12
				2010	(\$0.51)
				2009	\$0.59
				2008	\$2.83
				2007	\$0.64
				2006	\$2.05
				2004	\$0.14
				2003	\$22.48
				2002	\$24.52
				2001	\$25.82
				2000	\$26.95
		45-4068-27103	Refund Interest Revenue	2021	(\$1.33)
				Fund Total:	\$4,422.08



Fund Revenue Distribution For Period

From 07-01-2021 To 07-31-2021

District Fund Description **Period Revenue** Account Year **District Total:** \$4,422.08 Totals by Year: 2021 (\$1.33)2020 \$1,955.47 2019 \$542.62 2018 \$484.88 2017 \$1,150.24 2016 \$67.40 2015 \$44.08 2014 \$4.95 2013 \$12.57 2012 \$4.83 2011 \$0.23 2010 (\$0.97)

2009

2008

2007

2006

2004

2003

2002

2001

2000

1998

1997

\$0.96

\$4.83

\$1.05

\$3.30

\$0.21

\$33.87

\$36.27

\$37.56

\$38.60

\$0.20



District Fund Account	Description	Year	Period Revenue
MONROE SCHOOL DISTRICT 1J			
45-4102 MONROE SCHOOL DISTRICT 1J			
45-4102-27101	Revenue	2020	\$78.29
		2019	\$19.97
		2018	\$19.94
		2017	\$28.00
		2016	\$1.06
		2015	\$0.64
		2014	\$0.06
		2013	\$0.17
		2012	\$0.05
		2010	(\$0.01)
		2009	\$0.00
		2008	\$0.05
		2007	\$0.01
		2006	\$0.03
		2003	\$0.35
		2002	\$0.41
		2001	\$0.32
		2000	\$0.33
		1997	\$0.01
45-4102-27102	Interest Revenue	2020	\$3.83
		2019	\$3.26
		2018	\$5.54
		2017	\$10.87
		2016	\$0.55
		2015	\$0.39
		2014	\$0.05
		2013	\$0.12
		2012	\$0.05
		2010	(\$0.01)
		2009	\$0.01
		2008	\$0.06
		2007	\$0.02
		2006	\$0.05
		2003	\$0.69
		2002	\$0.85
		2001	\$0.71
		2000	\$0.77
45-4102-27103	Refund Interest Revenue	2021	(\$0.06)
		Fund Total:	\$177.43



Fund Revenue Distribution For Period

From 07-01-2021 To 07-31-2021

istrict	Fund	Account	Description	Year	Period Revenue
				District Total:	\$177.43
				Totals by Year: 2021	(\$0.06)
				2020	\$82.12
				2019	\$23.23
				2018	\$25.48
				2017	\$38.87
				2016	\$1.61
				2015	\$1.03
				2014	\$0.11
				2013	\$0.29
				2012	\$0.10
				2010	(\$0.02)
				2009	\$0.01
				2008	\$0.11
				2007	\$0.03
				2006	\$0.08
				2003	\$1.04
				2002	\$1.26
				2001	\$1.03

2000

1997

\$1.10



District	Fund	Account	Description	Year	Period Revenue
OAKRID	GE SCH	OOL DISTRICT 76			
	45-4070	OAKRIDGE SCHOOL DISTRICT 76			
		45-4076-27101	Revenue	2020	\$1,636.46
				2019	\$411.00
				2018	\$322.34
				2017	\$715.94
				2016	\$27.12
				2015	\$16.29
				2014	\$1.66
				2013	\$3.97
				2012	\$1.48
				2011	\$0.06
				2010	(\$0.27)
				2009	\$0.26
				2008	\$1.38
				2007	\$0.26
				2006	\$0.81
				2004	\$0.05
				2003	\$7.56
				2002	\$7.57
				2001	\$7.67
				2000	\$7.40
				1998	\$0.10
				1997	\$0.21
		45-4076-27102	Interest Revenue	2020	\$80.25
				2019	\$67.27
				2018	\$89.36
				2017	\$277.94
				2016	\$13.86
				2015	\$10.03
				2014	\$1.21
				2013	\$3.38
				2012	\$1.39
				2011	\$0.07
				2010	(\$0.29)
				2009	\$0.40
				2008	\$1.83
				2007	\$0.41
				2006	\$1.32
				2004	\$0.09
				2003	\$14.91
				2002	\$15.79
				2001	\$16.86
				2000	\$17.12
		45-4076-27103	Refund Interest Revenue	2021	(\$1.17)
				Fund Total:	\$3,781.35



Fund Revenue Distribution For Period

From 07-01-2021 To 07-31-2021

Totals by Year: 2021 (\$1. 2020 \$1,716. 2019 \$478. 2018 \$411. 2017 \$993. 2016 \$40. 2015 \$26. 2014 \$2. 2013 \$7. 2012 \$2. 2011 \$0. 2010 \$0. 2010 \$0. 2009 \$0. 2008 \$3. 2007 \$0. 2006 \$2. 2004 \$0. 2004 \$0. 2004 \$0. 2005 \$22.	District	Fund	Account	Description	Year	Period Revenue
2020 \$1,716. 2019 \$478. 2018 \$411. 2017 \$993. 2016 \$40. 2015 \$26. 2014 \$2. 2013 \$7. 2012 \$2. 2011 \$0. 2010 (\$0. 2009 \$0. 2008 \$3. 2007 \$0. 2006 \$2. 2004 \$0. 2004 \$0. 2003 \$22.				District 1	Total:	\$3,781.35
2019 \$478. 2018 \$411. 2017 \$993. 2016 \$40. 2015 \$26. 2014 \$2. 2013 \$7. 2012 \$2. 2011 \$0. 2010 (\$0. 2009 \$0. 2008 \$3. 2007 \$0. 2006 \$2. 2004 \$0. 2004 \$0. 2003 \$22.				Totals by Year:	2021	(\$1.17)
2018 \$411. 2017 \$993. 2016 \$40. 2015 \$26. 2014 \$2. 2013 \$7. 2012 \$2. 2011 \$0. 2010 (\$0. 2009 \$0. 2008 \$3. 2007 \$0. 2006 \$2. 2004 \$0. 2003 \$22.					2020	\$1,716.71
2017 \$993. 2016 \$40. 2015 \$26. 2014 \$2. 2013 \$7. 2012 \$2. 2011 \$0. 2010 (\$0. 2009 \$0. 2009 \$0. 2008 \$3. 2007 \$0. 2006 \$2. 2004 \$0. 2003 \$22.					2019	\$478.27
2016 \$40. 2015 \$26. 2014 \$2. 2013 \$7. 2012 \$2. 2011 \$0. 2010 (\$0. 2009 \$0. 2008 \$3. 2007 \$0. 2006 \$2. 2004 \$0. 2003 \$22.					2018	\$411.70
2015 \$26. 2014 \$2. 2013 \$7. 2012 \$2. 2011 \$0. 2010 (\$0. 2009 \$0. 2008 \$3. 2007 \$0. 2006 \$2. 2004 \$0. 2003 \$22.					2017	\$993.88
2014 \$2. 2013 \$7. 2012 \$2. 2011 \$0. 2010 (\$0. 2009 \$0. 2008 \$3. 2007 \$0. 2006 \$2. 2004 \$0. 2003 \$22.					2016	\$40.98
2013 \$7. 2012 \$2. 2011 \$0. 2010 (\$0. 2009 \$0. 2008 \$3. 2007 \$0. 2006 \$2. 2004 \$0. 2003 \$22.					2015	\$26.32
2012 \$2. 2011 \$0. 2010 (\$0. 2009 \$0. 2008 \$3. 2007 \$0. 2006 \$2. 2004 \$0. 2003 \$22.					2014	\$2.87
2012 \$2. 2011 \$0. 2010 (\$0. 2009 \$0. 2008 \$3. 2007 \$0. 2006 \$2. 2004 \$0. 2003 \$22.					2013	\$7.35
2011 \$0. 2010 (\$0. 2009 \$0. 2008 \$3. 2007 \$0. 2006 \$2. 2004 \$0. 2003 \$22.					2012	\$2.87
2010 (\$0. 2009 \$0. 2008 \$3. 2007 \$0. 2006 \$2. 2004 \$0. 2003 \$22.					2011	\$0.13
\$0.09 \$0.000 \$0.0000 \$0.00000 \$0.00000 \$0.00000 \$0.00000 \$0.00000 \$0.00000 \$0.00000 \$0.00000 \$0.00000 \$0.00000 \$0.00000 \$0.00000 \$0.00000 \$0.00000 \$0.00000 \$0.00000 \$0.00000 \$0.00000 \$0.000000 \$0.00000 \$0.00000 \$0.00000 \$0.00000 \$0.00000 \$0.00000 \$0.000000 \$0.000000 \$0.000000 \$0.00000 \$0.00000 \$0.00000 \$0.00000 \$0.00000 \$0.00000 \$0.00000 \$0.00000 \$0.00000 \$0.00					2010	(\$0.56)
2008 \$3. 2007 \$0. 2006 \$2. 2004 \$0. 2003 \$22.					2009	\$0.66
2007 \$0. 2006 \$2. 2004 \$0. 2003 \$22.					2008	\$3.21
2006 \$2. 2004 \$0. 2003 \$22.					2007	\$0.67
2004 \$0. 2003 \$22.					2006	\$2.13
2003 \$22.					2004	\$0.14
						\$22.47
2002 \$23.					2002	\$23.36

2001

2000 1998

1997

\$24.53 \$24.52

\$0.10



District	Fund	Account	Description	Year	Period Revenue
PLEASA	NT HILL	SCHOOL DISTRICT 1			_
	45-4001	PLEASANT HILL SCHOOL DISTRICT	1		
		45-4001-27101	Revenue	2020	\$4,416.04
				2019	\$1,068.45
				2018	\$907.27
				2017	\$1,947.18
				2016	\$72.18
				2015	\$43.40
				2014	\$4.39
				2013	\$10.13
				2012	\$3.66
				2011	\$0.17
				2010	(\$0.72)
				2009	\$0.63
				2008	\$3.28
				2007	\$0.67
				2006	\$2.18
				2004	\$0.12
				2003	\$18.52
				2002	\$17.72
				2001	\$18.31
				2000	\$18.10
				1998	\$0.28
				1997	\$0.68
		45-4001-27102	Interest Revenue	2020	\$216.56
				2019	\$174.82
				2018	\$251.56
				2017	\$755.97
				2016	\$36.83
				2015	\$26.72
				2014	\$3.19
				2013	\$8.61
				2012	\$3.44
				2011	\$0.18
				2010	(\$0.80)
				2009	\$1.00
				2008	\$4.61
				2007	\$1.04
				2006	\$3.55
				2004	\$0.24
				2003	\$36.55
				2002	\$36.98
				2001	\$40.27
		45 4004 07400	B (11) 1 B	2000	\$41.86
		45-4001-27103	Refund Interest Revenue	2021	(\$3.15)
				Fund Total:	\$10,192.67



Fund Revenue Distribution For Period

From 07-01-2021 To 07-31-2021

District Fund Account Description Year Period Revenue

District	Total:	\$10,192.67
Totals by Year:	2021	(\$3.15)
	2020	\$4,632.60
	2019	\$1,243.27
	2018	\$1,158.83
	2017	\$2,703.15
	2016	\$109.01
	2015	\$70.12
	2014	\$7.58
	2013	\$18.74
	2012	\$7.10
	2011	\$0.35
	2010	(\$1.52)
	2009	\$1.63
	2008	\$7.89
	2007	\$1.71
	2006	\$5.73
	2004	\$0.36
	2003	\$55.07
	2002	\$54.70
	2001	\$58.58
	2000	\$59.96
	1998	\$0.28
	1997	\$0.68



District	Fund	Account	Description	Year	Period Revenue
SIUSLAV	w scho	OL DISTRICT 97J			
	45-409	7 SIUSLAW SCHOOL DISTRICT 97J			
		45-4097-27101	Revenue	2020	\$8,848.93
				2019	\$2,215.26
				2018	\$2,114.25
				2017	\$4,674.09
				2016	\$174.38
				2015	\$105.69
				2014	\$11.17
				2013	\$26.37
				2012	\$9.63
				2011	\$0.44
				2010	(\$1.96)
				2009	\$1.58
				2008	\$7.51
				2007	\$1.50
				2006	\$4.65
				2004	\$0.28
				2003	\$42.85
				2002	\$40.80
				2001	\$40.77
				2000	\$41.23
				1998	\$0.55
				1997	\$1.14
		45-4097-27102	Interest Revenue	2020	\$433.99
				2019	\$362.49
				2018	\$586.09
				2017	\$1,814.64
				2016	\$89.01
				2015	\$65.09
				2014	\$8.17
				2013	\$22.43
				2012	\$9.05
				2011	\$0.49
				2010	(\$2.16)
				2009	\$2.52
				2008	\$10.29
				2007	\$2.32
				2006	\$7.57
				2004	\$0.53
				2003	\$84.56
				2002	\$85.13
				2001	\$89.68
				2000	\$95.38
		45-4097-27103	Refund Interest Revenue	2021	(\$6.31)
				Fund Total:	\$22,122.07



District Fund

LANE COUNTY

Account

Fund Revenue Distribution For Period

From 07-01-2021 To 07-31-2021

Description

Year

Period Revenue

Distric	t Total:	\$22,122.07
Totals by Year:	2021	(\$6.31)
	2020	\$9,282.92
	2019	\$2,577.75
	2018	\$2,700.34
	2017	\$6,488.73
	2016	\$263.39
	2015	\$170.78
	2014	\$19.34
	2013	\$48.80
	2012	\$18.68
	2011	\$0.93
	2010	(\$4.12)
	2009	\$4.10
	2008	\$17.80
	2007	\$3.82
	2006	\$12.22
	2004	\$0.81
	2003	\$127.41
	2002	\$125.93
	2001	\$130.45
	2000	\$136.61
	1998	\$0.55
	1997	\$1.14



Fund Revenue Distribution For Period

District	Fund	Account	Description	Year	Period Revenue
SOUTH	LANE SC	CHOOL DISTRICT 45J			
	45-4045	SOUTH LANE SCHOOL DISTRICT 45	5J		
		45-4045-27101	Revenue	2020	\$10,248.90
				2019	\$2,420.48
				2018	\$2,065.60
				2017	\$4,554.25
				2016	\$177.55
				2015	\$96.79
				2014	\$10.12
				2013	\$24.59
				2012	\$8.64
				2011	\$0.40
				2010	(\$1.73)
				2009	\$1.40
				2008	\$7.41
				2007	\$1.51
				2006	\$4.65
				2004	\$0.28
				2003	\$41.88
				2002	\$41.86
				2001	\$41.60
				2000	\$42.75
				1998	\$0.49
				1997	\$1.03
		45-4045-27102	Interest Revenue	2020	\$502.62
				2019	\$396.06
				2018	\$572.64
				2017	\$1,768.12
				2016	\$90.60
				2015	\$59.62
				2014	\$7.41
				2013	\$20.90
				2012	\$8.13
				2011	\$0.44
				2010	(\$1.89)
				2009	\$2.23
				2008	\$10.36
				2007	\$2.34
				2006	\$7.58
				2004	\$0.52
				2003	\$82.65
				2002	\$87.34
				2001	\$91.52
				2000	\$98.88
		45-4045-27103	Refund Interest Revenue	2021	(\$7.30)
				Fund Total:	\$23,591.22



Fund Revenue Distribution For Period

From 07-01-2021 To 07-31-2021

istrict	Fund	Account	Description	Year	Period Revenue
				District Total:	\$23,591.22
				Totals by Year: 2021	(\$7.30)
				2020	\$10,751.52
				2019	\$2,816.54
				2018	\$2,638.24
				2017	\$6,322.37
				2016	\$268.15
				2015	\$156.41
				2014	\$17.53
				2013	\$45.49
				2012	\$16.77
				2011	\$0.84
				2010	(\$3.62)
				2009	\$3.63
				2008	\$17.77
				2007	\$3.85
				2006	\$12.23
				2004	\$0.80
				2003	\$124.53
				2002	\$129.20
				2001	\$133.12

2000

1998

1997

\$141.63

\$0.49

\$1.03



District	Fund	Account	Description	Year	Period Revenue
SPRING	FIELD S	CHOOL DISTRICT 19			
	45-4019	SPRINGFIELD SCHOOL DISTRICT 19)		
		45-4019-27101	Revenue	2020	\$34,376.32
				2019	\$8,618.57
				2018	\$6,933.30
				2017	\$15,350.56
				2016	\$575.52
				2015	\$345.92
				2014	\$35.91
				2013	\$81.50
				2012	\$30.02
				2011	\$1.38
				2010	(\$5.65)
				2009	\$4.62
				2008	\$24.58
				2007	\$5.01
				2006	\$15.28
				2004	\$0.91
				2003	\$139.89
				2002	\$133.60
				2001	\$136.54
				2000	\$134.28
				1998	\$2.45
				1997	\$5.09
		45-4019-27102	Interest Revenue	2020	\$1,685.86
				2019	\$1,410.28
				2018	\$1,922.07
				2017	\$5,959.67
				2016	\$293.77
				2015	\$213.10
				2014	\$26.28
				2013	\$69.29
				2012	\$28.23
				2011	\$1.51
				2010	(\$6.22)
				2009	\$7.33
				2008	\$34.34
				2007	\$7.76
				2006	\$24.92
				2004	\$1.73
				2003	\$276.03
				2002	\$278.77
				2001	\$300.36
				2000	\$310.61
		45-4019-27103	Refund Interest Revenue	2021	(\$24.52)
				Fund Total:	\$79,766.77



Fund Revenue Distribution For Period

From 07-01-2021 To 07-31-2021

District	Fund	Account	Description	Year	Period Revenue
				District Total:	\$79,766.77
				Totals by Year: 2021	(\$24.52
				2020	\$36,062.18
				2019	\$10,028.85
				2018	\$8,855.37
				2017	\$21,310.23
				2016	\$869.29
				2015	\$559.02
				2014	\$62.19
				2013	\$150.79
				2012	\$58.25
				2011	\$2.89
				2010	(\$11.87
				2009	\$11.95
				2008	\$58.92
				2007	\$12.77
				2006	\$40.20
				2004	\$2.64
				2003	\$415.92
				2002	\$412.37
				2001	\$436.90

2000

1998

1997

\$444.89

\$2.45

\$5.09



Fund Revenue Distribution For Period

District	Fund	Account	Description	Year	Period Revenue
LANE C	OUNTY I	METROPOLITAN WW SE	R DISTICT		
	81-810 ⁻	1 LC METROPOLITAN	WW SERVICE DISTRICT		
		81-8101-27101	Revenue	2001	\$3.78
				2000	\$3.54
				1998	\$0.28
				1997	\$0.69
		81-8101-27102	Interest Revenue	2001	\$5.38
				2000	\$5.30
				Fund Total:	\$18.97
				District Total:	\$18.97
				Totals by Year: 2001	\$9.16
				2000	\$8.84
				1998	\$0.28
				1997	\$0.69



Run: 8/5/2021 9:45:03 AM

LANE COUNTY

Fund Revenue Distribution For Period

District	Fund	Account	Description	Year	Period Revenue
LANE CO	OUNTY N	IWWSDIL			
	81-8102	LANE COUNTY METR	O WASTEWATER IN LIEU OF		
		81-8102-27101	Revenue	2001	\$0.25
				2000	\$0.25
		81-8102-27102	Interest Revenue	2001	\$0.35
				2000	\$0.37
				Fund Total:	\$1.22
				District Total:	\$1.22
				Totals by Year: 2001	\$0.60
				2000	\$0.62



District	Fund	Account	Description	Year	Period Revenue
PORT OF	FSIUSL	AW			
	75-0000	PORT OF SIUSLAW			
		75-0000-27101	Revenue	2020	\$331.11
				2019	\$83.14
				2018	\$66.87
				2017	\$147.05
				2016	\$5.53
				2015	\$3.39
				2014	\$0.35
				2013	\$0.83
				2012	\$0.30
				2011	\$0.01
				2010	(\$0.06)
				2009	\$0.05
				2008	\$0.25
				2007	\$0.05
				2006	\$0.16
				2004	\$0.01
				2003	\$1.40
				2002	\$1.33
				2001	\$1.33
				2000	\$1.32
				1998	\$0.02
				1997	\$0.04
		75-0000-27102	Interest Revenue	2020	\$10.50
				2019	\$8.86
				2018	\$12.06
				2017	\$36.99
				2016	\$1.93
				2015	\$1.36
				2014	\$0.16
				2013	\$0.46
				2012	\$0.18
				2011	\$0.01
				2010	(\$0.03)
				2009	\$0.06
				2008	\$0.23
				2007	\$0.05
				2006	\$0.16
				2004	\$0.01
				2003	\$1.79
				2002	\$1.80
				2001	\$1.90
		75-0000-27103	Refund Interest Revenue	2000 2021	\$1.98 (\$0.23)
		10 0000 21 100	Notatia intorest Neveriue	-	
				Fund Total:	\$724.71



Fund Revenue Distribution For Period From 07-01-2021 To 07-31-2021

District Fund Account Description Year Period Revenue

Distric	t Total:	\$724.71
Totals by Year:	2021	(\$0.23)
	2020	\$341.61
	2019	\$92.00
	2018	\$78.93
	2017	\$184.04
	2016	\$7.46
	2015	\$4.75
	2014	\$0.51
	2013	\$1.29
	2012	\$0.48
	2011	\$0.02
	2010	(\$0.09)
	2009	\$0.11
	2008	\$0.48
	2007	\$0.10
	2006	\$0.32
	2004	\$0.02
	2003	\$3.19
	2002	\$3.13
	2001	\$3.23
	2000	\$3.30
	1998	\$0.02
	1997	\$0.04



District	Fund	Account	Description	Year	Period Revenue
WESTE	RN LANE	AMBULANCE DISTRICT			
	65-0000	WESTERN LANE AMBULANCE DIST	TRICT		
		65-0000-27101	Revenue	2020	\$1,598.83
				2019	\$401.08
				2018	\$322.39
				2017	\$707.27
				2016	\$26.54
				2015	\$16.26
				2014	\$1.71
				2013	\$4.09
				2012	\$1.49
				2011	\$0.05
				2010	(\$0.20)
				2009	\$0.16
				2008	\$0.90
				2007	\$0.13
				2006	\$0.40
				2004	\$0.02
				2003	\$2.75
				2002	\$2.60
				2001	\$2.60
				2000	\$2.58
				1998	\$0.04
				1997	\$0.09
		65-0000-27102	Interest Revenue	2020	\$50.77
				2019	\$42.70
				2018	\$58.21
				2017	\$178.03
				2016	\$9.19
				2015	\$6.56
				2014	\$0.81
				2013	\$2.26
				2012	\$0.91
				2011	\$0.04
				2010	(\$0.14)
				2009	\$0.18
				2008	\$0.63
				2007	\$0.13
				2006	\$0.43
				2004	\$0.02
				2003	\$3.51
				2002	\$3.51
				2001	\$3.70
				2000	\$3.85
		65-0000-27103	Refund Interest Revenue	2021	(\$1.14)
				Fund Total:	\$3,455.94



Fund Revenue Distribution For Period

From 07-01-2021 To 07-31-2021

District Fund Account	Description	Year	Period Revenue
		District Total:	\$3,455.94
		Totals by Year: 2021	(\$1.14)
		2020	\$1,649.60
		2019	\$443.78
		2018	\$380.60
		2017	\$885.30
		2016	\$35.73
		2015	\$22.82
		2014	\$2.52
		2013	\$6.35
		2012	\$2.40
		2011	\$0.09
		2010	(\$0.34)
		2009	\$0.34
		2008	\$1.53
		2007	\$0.26
		2006	\$0.83
		2004	\$0.04
		2003	\$6.26
		2002	\$6.11
		2001	\$6.30

2000

1998

1997

\$6.43

\$0.04

\$0.09



Fund Revenue Distribution For Period

District	Fund	Account	Description		Year	Period Revenue			
DEARBO	ORN ISLA	AND WATER CONTROL DISTRICT							
	68-9010 DEARBORN ISLAND WATER CONTROL DISTRICT								
		68-9010-27101	Revenue		2020	\$4.83			
				:	2019	\$1.24			
				:	2018	\$1.03			
				;	2017	\$2.41			
					2016	\$0.13			
					2015	\$0.09			
					2013	\$0.03			
					2012	\$0.01			
		68-9010-27102	Interest Revenue		2020	\$0.14			
					2019	\$0.14			
					2018	\$0.19			
					2017	\$0.59			
					2016	\$0.04			
				:	2015	\$0.04			
				Fund 1	Total:	\$10.91			
				District 1	Total:	\$10.91			
				Totals by Year:	2020	\$4.97			
					2019	\$1.38			
					2018	\$1.22			
					2017	\$3.00			
					2016	\$0.17			
					2015	\$0.13			
					2013	\$0.03			
					2012	\$0.01			



District	Fund	Account	Description		Year	Period Revenue
DEXTER	SANITA	RY DISTRICT				
	74-0000	DEXTER SANITARY DISTRICT				
		74-0000-27101	Revenue		2020	\$12.79
					2019	\$3.44
					2018	\$2.43
					2015	\$0.10
					2014	\$0.02
					2013	\$0.03
					2012	\$0.01
					2008	\$0.01
					2003	\$0.01
					2002	\$0.03
					2001	\$0.01
					2000	\$0.02
		74-0000-27102	Interest Revenue		2020	\$0.39
					2019	\$0.37
					2018	\$0.43
					2015	\$0.04
					2014	\$0.01
					2013	\$0.03
					2008	\$0.01
					2003 2002	\$0.01 \$0.04
					2002	\$0.04 \$0.01
					2001	\$0.04
		74-0000-27103	Refund Interest Revenue		2021	(\$0.01)
		74 0000 27 103	returna interest revenue		_	
				Fund	d Total:	\$20.27
				Distric	t Total:	\$20.27
				Totals by Year:	2021	(\$0.01)
					2020	\$13.18
					2019	\$3.81
					2018	\$2.86
					2015	\$0.14
					2014	\$0.03
					2013	\$0.06
					2012	\$0.01
					2008	\$0.02
					2003	\$0.02
					2002	\$0.07
					2001	\$0.02
					2000	\$0.06



Fund Revenue Distribution For Period

From 07-01-2021 To 07-31-2021

District Fund Account	Description	Year	Period Revenue
FERTILE DISTRICT IMPROVEMENT			
68-6830 FERTILE DISTRICT IMPR	ROVEMENT		
68-6830-27101	Revenue	2020	\$1.52
		2019	\$0.39
		2018	\$0.34
		2017	\$0.75
		2016	\$0.02
		2015	\$0.01
		2001	\$0.01
		2000	\$0.01
68-6830-27102	Interest Revenue	2020	\$0.01
		2018	\$0.05
		2017	\$0.20
		2001	\$0.01
		2000	\$0.01
		Fund Total:	\$3.33
		District Total:	\$3.33
		Totals by Year: 2020	\$1.53
		2019	\$0.39
		2018	\$0.39
		2017	\$0.95
		2016	\$0.02
		2015	\$0.01
		2001	\$0.02
		2000	\$0.02

Run: 8/5/2021 9:45:03 AM



District	Fund	Account	Description	Year	Period Revenue
M S PAF	RK COM	MUNITY RELATIONS PROGR	RAM		
	57-0000	M S PARK COMMUNITY	RELATIONS FEE		
		57-0000-27101	Revenue	2020	\$45.70
				2019	\$11.60
				2018	\$9.89
				2017	\$21.67
				2016	\$0.82
				2015	\$0.60
				2014	\$0.06
				2013	\$0.17
				2012	\$0.05
				2010	(\$0.02)
				2009	\$0.01
				2008	\$0.06
				2007	\$0.01
				2006	\$0.04
				2003	\$0.46
				2002	\$0.47
				2001	\$0.50
				2000	\$0.52
				1997	\$0.01
		57-0000-27102	Interest Revenue	2020	\$1.46
				2019	\$1.25
				2018	\$1.81
				2017	\$5.46
				2016	\$0.28
				2015	\$0.24
				2014	\$0.02
				2013	\$0.09
				2012	\$0.03
				2010	(\$0.01)
				2009	\$0.01
				2008	\$0.06
				2007	\$0.01
				2006	\$0.05
				2003	\$0.58
				2002	\$0.63
				2001	\$0.71
				2000	\$0.78
		57-0000-27103	Refund Interest Revenue	2021	(\$0.03)
				Fund Total:	\$106.05



Run: 8/5/2021 9:45:03 AM

LANE COUNTY

Fund Revenue Distribution For Period

From 07-01-2021 To 07-31-2021

District	Fund	Account	Description		Year	Period Revenue
				District	t Total:	\$106.05
				Totals by Year:	2021	(\$0.03)
					2020	\$47.16
					2019	\$12.85
					2018	\$11.70
					2017	\$27.13
					2016	\$1.10
					2015	\$0.84
					2014	\$0.08
					2013	\$0.26
					2012	\$0.08
					2010	(\$0.03)
					2009	\$0.02
					2008	\$0.12
					2007	\$0.02
					2006	\$0.09
					2003	\$1.04
					2002	\$1.10
					2001	\$1.21
					2001	\$

\$1.30

\$0.01

2000 1997



Fund Revenue Distribution For Period

From 07-01-2021 To 07-31-2021

District	Fund	Account	Description	Year	Period Revenue
COBUR	G URBAN	N RENEWAL DISTRICT			
	50-5006	COBURG URBAN RENEWAL AGENC	CY		
		50-5006-27101	Revenue	2020	\$392.14
				2019	\$99.96
				2018	\$82.92
				2017	\$177.54
				2016	\$6.52
				2015	\$2.92
				2014	\$0.38
				2013	\$0.64
				2012	\$0.38
				2011	\$0.02
				2010	(\$0.08)
				2009	\$0.07
				2008	\$0.38
				2007	\$0.08
				2006	\$0.22
				2004	\$0.01
				2003	\$2.34
		50-5006-27102	Interest Revenue	2020	\$12.44
				2019	\$10.65
				2018	\$14.97
				2017	\$44.71
				2016	\$2.27
				2015	\$1.18
				2014	\$0.18
				2013	\$0.36
				2012	\$0.22
				2011	\$0.01
				2010	(\$0.06)
				2009	\$0.07
				2008	\$0.34
				2007	\$0.08
				2006	\$0.24
				2004	\$0.02
				2003	\$2.99
		50-5006-27103	Refund Interest Revenue	2021	(\$0.28)
				Fund Total:	\$856.83

Page 1



Fund Revenue Distribution For Period

From 07-01-2021 To 07-31-2021

strict	Fund	Account	Description	Year	Period Revenue
				District Total:	\$856.83
				Totals by Year: 2021	(\$0.28)
				2020	\$404.58
				2019	\$110.61
				2018	\$97.89
				2017	\$222.25
				2016	\$8.79
				2015	\$4.10
				2014	\$0.56
				2013	\$1.00
				2012	\$0.60
				2011	\$0.03
				2010	(\$0.14)
				2009	\$0.14
				2008	\$0.72
				2007	\$0.16
				2006	\$0.46

\$0.03

\$5.33

2004

2003



Fund Revenue Distribution For Period

District	Fund	Account	Description	Year	Period Revenue
COTTAC	SE GROV	/E URBAN RENEWAL			
	50-501	COTTAGE GROVE URBAN	RENEWAL		
		50-5011-27101	Revenue	2003	\$4.29
				2002	\$3.90
				2001	\$4.22
				2000	\$3.87
		50-5011-27102	Interest Revenue	2003	\$5.47
				2002	\$5.26
				2001	\$6.00
				2000	\$5.80
				Fund Total:	\$38.81
				District Total:	\$38.81
				Totals by Year: 2003	\$9.76
				2002	\$9.16
				2001	\$10.22
				2000	\$9.67

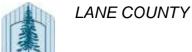


Fund Revenue Distribution For Period

District Fund	Account	Description	Year	Period Revenue
CRESWELL URE	BAN RENEWAL DISTRICT			
50-516	CRESWELL URBAN RENEWAL			
	50-5160-27101	Revenue	2020	\$18.01
	50-5160-27102	Interest Revenue	2020	\$0.54
	50-5160-27103	Refund Interest Revenue	2021	(\$0.01)
			Fund Total:	\$18.54
			District Total:	\$18.54
			Totals by Year: 2021	(\$0.01)
			2020	\$18.55



District	Fund	Account	Description	Year	Period Revenue
EUGENI	E URBAN	RENEWAL DOWNTOWN			
	50-5031	EUGENE URBAN RENEWAL DOWN	rown		
		50-5031-27101	Revenue	2020	\$2,511.24
				2019	\$623.31
				2018	\$532.80
				2017	\$1,053.74
				2016	\$40.65
				2015	\$24.28
				2014	\$2.50
				2013	\$5.87
				2012	\$2.12
				2011	\$0.10
				2010	(\$0.42)
				2009	\$0.34
				2008	\$1.93
				2007	\$0.42
				2006	\$1.29
				2004	\$0.10
				2003	\$15.18
				2002	\$18.03
				2001	\$15.14
			Librard Donner	2000	\$14.75
				1998	\$0.23
		50 5004 07400		1997	\$0.54
		50-5031-27102	Interest Revenue	2020	\$79.70
				2019	\$66.40 \$66.30
				2018	\$96.20
				2017 2016	\$265.25 \$14.10
				2015	\$9.79
				2014	\$9.79 \$1.17
				2013	\$3.22
				2012	\$3.22 \$1.29
				2011	\$0.07
				2010	(\$0.29)
				2009	\$0.36
				2008	\$1.85
				2007	\$0.42
				2006	\$1.37
				2004	\$0.13
				2003	\$19.37
				2002	\$24.34
				2001	\$21.54
				2000	\$22.08
		50-5031-27103	Refund Interest Revenue	2021	(\$1.79)
				Fund Total:	\$5,490.71



Fund Revenue Distribution For Period From 07-01-2021 To 07-31-2021

District Fund Account Description Year Period Revenue

Distric	t Total:	\$5,490.71
Totals by Year:	2021	(\$1.79)
	2020	\$2,590.94
	2019	\$689.71
	2018	\$629.00
	2017	\$1,318.99
	2016	\$54.75
	2015	\$34.07
	2014	\$3.67
	2013	\$9.09
	2012	\$3.41
	2011	\$0.17
	2010	(\$0.71)
	2009	\$0.70
	2008	\$3.78
	2007	\$0.84
	2006	\$2.66
	2004	\$0.23
	2003	\$34.55
	2002	\$42.37
	2001	\$36.68
	2000	\$36.83
	1998	\$0.23
	1997	\$0.54



Fund Revenue Distribution For Period

From 07-01-2021 To 07-31-2021

District	Fund	Account	Description	Year	Period Revenue
EUGEN	E URBAN	I RENEWAL RIVERFRONT			
	50-5033	B EUGENE URBAN RENEWAL RIVER	FRONT		
		50-5033-27101	Revenue	2020	\$2,984.43
				2019	\$676.25
				2018	\$494.19
				2017	\$1,078.13
				2016	\$37.90
				2015	\$18.28
				2014	\$1.64
				2013	\$3.88
				2012	\$1.10
				2011	\$0.05
				2010	(\$0.19)
				2009	\$0.13
				2008	\$0.71
				2007	\$0.14
				2006	\$0.42
				2004	\$0.03
				2003	\$3.60
				2002	\$3.63
				2001	\$4.46
				2000	\$4.84
				1998	\$0.07
				1997	\$0.15
		50-5033-27102	Interest Revenue	2020	\$94.76
				2019	\$72.01
				2018	\$89.23
				2017	\$271.37
				2016	\$13.15
				2015	\$7.37
				2014	\$0.78
				2013	\$2.13
				2012	\$0.66
				2011	\$0.03
				2010	(\$0.12)
				2009	\$0.16
				2008	\$0.62
				2007	\$0.14
				2006	\$0.45
				2004	\$0.03
				2003	\$4.60
				2002	\$4.90
				2001	\$6.35
		50-5033-27103	Refund Interest Revenue	2000 2021	\$7.24 (\$2.13)
		JU-JUJJ-27 1UJ	Neiuliu ilitelest Nevellue		
				Fund Total:	\$5,887.57

Page 1



District Fund

LANE COUNTY

Account

Fund Revenue Distribution For Period

From 07-01-2021 To 07-31-2021

Description

Year

Period Revenue

Distric	t Total:	\$5,887.57
Totals by Year:	2021	(\$2.13)
	2020	\$3,079.19
	2019	\$748.26
	2018	\$583.42
	2017	\$1,349.50
	2016	\$51.05
	2015	\$25.65
	2014	\$2.42
	2013	\$6.01
	2012	\$1.76
	2011	\$0.08
	2010	(\$0.31)
	2009	\$0.29
	2008	\$1.33
	2007	\$0.28
	2006	\$0.87
	2004	\$0.06
	2003	\$8.20
	2002	\$8.53
	2001	\$10.81
	2000	\$12.08
	1998	\$0.07
	1997	\$0.15



Fund Revenue Distribution For Period

District Fun	d Account	Description	Year	Period Revenue			
EUGENE URBAN RENEWAL SL DOWNTOWN							
50-5	5032 EUGENE U	IRBAN RENEWAL SPECIAL LEVY - DOWNTOWN					
	50-5032-2710	1 Revenue	1998	\$0.22			
			1997	\$0.46			
			Fund Total:	\$0.68			
			District Total:	\$0.68			
			Totals by Year: 1998	\$0.22			
			1997	\$0.46			



Fund Revenue Distribution For Period

District Fund	Account	Description	Year	Period Revenue
EUGENE URBAN	RENEWAL SL RIVERFRONT			_
50-503	4 EUGENE URBAN RENEWAL SPECIA	L LEVY - RIVERFRONT		
	50-5034-27101	Revenue	1997	\$0.12
			Fund Total:	\$0.12
			District Total:	\$0.12
			Totals by Year: 1997	\$0.12



Fund Revenue Distribution For Period

Fund	Account	Description	Year	Period Revenue
FIELD EC	CONOMIC DEVELOPMENT AGENC	Y		
50-5056	SPRINGFIELD DOWNTOWN UR	RBAN RENEWAL		
	50-5056-27101	Revenue	2020	\$819.61
			2019	\$197.39
			2018	\$160.83
			2017	\$252.18
			2016	\$7.29
			2015	\$4.07
			2014	\$0.53
			2013	\$0.83
			2012	\$0.17
			2011	\$0.01
			2010	(\$0.04)
			2009	\$0.04
			2008	\$0.16
	50-5056-27102	Interest Revenue	2020	\$26.04
			2019	\$21.02
				\$29.04
				\$63.49
				\$2.53
				\$1.64
				\$0.24
				\$0.46
				\$0.11
				\$0.01
				(\$0.03)
				\$0.05
				\$0.02
	50-5056-27103	Refund Interest Revenue	2021	(\$0.58)
			Fund Total:	\$1,587.11
50-5057	GLENWOOD URBAN RENEWAL	L		
	50-5057-27101	Revenue	2020	\$1,037.91
			2019	\$251.96
			2018	\$215.55
			2017	\$430.68
			2016	\$16.89
			2015	\$10.07
			2014	\$1.05
			2013	\$2.24
			2012	\$0.83
			2011	\$0.01
			2010	(\$0.06)
			2009	\$0.05
			2008	\$0.36
			2007	\$0.08
			2006	\$0.14
	50-5057-27102	Interest Revenue	2020	\$32.94
			2019	\$26.83
			2018	\$38.92
			2017	\$108.44
			2016	\$5.87
			2010	
	50-5056	50-5056-27102 50-5056-27102 50-5056-27103 50-5057 GLENWOOD URBAN RENEWAL 50-5057-27101	50-5056-27102 Interest Revenue 50-5056-27103 Refund Interest Revenue 50-5057 GLENWOOD URBAN RENEWAL 50-5057-27101 Revenue	



Fund Revenue Distribution For Period

District F	und	Account	Description		Year	Period Revenue
		50-5057-27102	Interest Revenue		2014	\$0.50
					2013	\$1.25
					2012	\$0.50
					2011	\$0.01
					2010	(\$0.04)
					2009	\$0.06
					2008	\$0.34
					2007	\$0.08
					2006	\$0.16
		50-5057-27103	Refund Interest Revenue		2021	(\$0.74)
				Fund	Total:	\$2,186.93
				District	Total:	\$3,774.04
				Totals by Year:	2021	(\$1.32)
					2020	\$1,916.50
					2019	\$497.20
					2018	\$444.34
					2017	\$854.79
					2016	\$32.58
					2015	\$19.83
					2014	\$2.32
					2013	\$4.78
					2012	\$1.61
					2011	\$0.04
					2010	(\$0.17)
					2009	\$0.20
					2008	\$0.88
					2007	\$0.16
					2006	\$0.30



Fund Revenue Distribution For Period

District Fund Account	Description	Year	Period Revenue
URBAN RENEWAL AGENCY OF	CITY OF FLORENCE		
50-5043 FLORENCE	URBAN RENEWAL		
50-5043-2710 ⁻	Revenue	2020	\$549.68
		2019	\$136.36
		2018	\$108.66
		2017	\$211.84
		2016	\$6.80
		2015	\$3.90
		2014	\$0.40
		2013	\$0.90
		2012	\$0.29
		2011	\$0.01
		2010	(\$0.06)
		2009	\$0.05
		2008	\$0.19
		2007	\$0.02
50-5043-27102	Interest Revenue	2020	\$17.44
		2019	\$14.51
		2018	\$19.63
		2017	\$53.33
		2016	\$2.37
		2015	\$1.57
		2014	\$0.18
		2013	\$0.49
		2012	\$0.18
		2011	\$0.01
		2010	(\$0.04)
		2009	\$0.06
		2008	\$0.10
		2007	\$0.02
50-5043-27103	Refund Interest Revenue	2021	(\$0.39)
		Fund Total:	\$1,128.50
		District Total:	\$1,128.50
		Totals by Year: 2021	(\$0.39)
		2020	\$567.12
		2019	\$150.87
		2018	\$128.29
		2017	\$265.17
		2016	\$9.17
		2015	\$5.47
		2014	\$0.58
		2013	\$1.39
		2012	\$0.47
		2012	\$0.02
		2010	(\$0.10)
		2010	
			\$0.11
		2008	\$0.29
		2007	\$0.04



District	Fund	Account	Description	Year	Period Revenue
VENETA	A URBAN	RENEWAL AGENCY			
	50-5061	I VENETA URBAN RENEWAL AGENC	Υ		
		50-5061-27101	Revenue	2020	\$775.76
		30 3001 27101		2019	\$193.13
				2018	\$151.87
				2017	\$324.71
				2016	\$12.42
				2015	\$8.06
				2014	\$0.91
				2013	\$2.06
				2012	\$0.75
				2011	\$0.03
				2010	(\$0.14)
				2009	\$0.12
				2008	\$0.63
				2007	\$0.12
				2006	\$0.36
				2004	\$0.02
				2003	\$3.34
				2002	\$3.06
				2001	\$2.94
				2000	\$2.97
				1998	\$0.05
				1997	\$0.08
		50-5061-27102	Interest Revenue	2020	\$24.58
				2019	\$20.57
				2018	\$27.44
				2017	\$81.73
				2016	\$4.32
				2015	\$3.25
				2014	\$0.43
				2013	\$1.14
				2012	\$0.46
				2011	\$0.02
				2010	(\$0.09)
				2009	\$0.13
				2008	\$0.54
				2007	\$0.12
				2006	\$0.38
				2004	\$0.03
				2003	\$4.26
				2002	\$4.13
				2001	\$4.19
				2000	\$4.44
		50-5061-27103	Refund Interest Revenue	2021	(\$0.55)
				Fund Total:	\$1,664.77



Fund Revenue Distribution For Period From 07-01-2021 To 07-31-2021

District Fund Account Description Year Period Revenue

Distric	t Total:	\$1,664.77
Totals by Year:	2021	(\$0.55)
	2020	\$800.34
	2019	\$213.70
	2018	\$179.31
	2017	\$406.44
	2016	\$16.74
	2015	\$11.31
	2014	\$1.34
	2013	\$3.20
	2012	\$1.21
	2011	\$0.05
	2010	(\$0.23)
	2009	\$0.25
	2008	\$1.17
	2007	\$0.24
	2006	\$0.74
	2004	\$0.05
	2003	\$7.60
	2002	\$7.19
	2001	\$7.13
	2000	\$7.41
	1998	\$0.05
	1997	\$0.08



Fund Revenue Distribution For Period

DATECON			11011107-01-2021 10 07-31-2021		
District	Fund	Account	Description	Year	Period Revenue
CRESW	ELL WA	TER CONTROL DISTRICT			
	67-670	7 CRESWELL WATER C	ONTROL DISTRICT		
		67-6707-27101	Revenue	2020	\$3.48
				2019	\$0.88
				2018	\$0.18
				2017	\$0.43
				2016	\$0.01
				2015	\$0.01
				2003	\$0.01
				2002	\$0.01
				2001	\$0.01
				2000	\$0.01
		67-6707-27102	Interest Revenue	2020	\$0.10
				2019	\$0.07
				2017	\$0.10
				2003	\$0.01
				2002	\$0.02
				2001	\$0.02
				2000	\$0.02
				Fund Total:	\$5.37
				District Total:	\$5.37
				Totals by Year: 2020	\$3.58
				2019	\$0.95
				2018	\$0.18
				2017	\$0.53
				2016	\$0.01
				2015	\$0.01
				2003	\$0.02
				2002	\$0.03
				2001	\$0.03
				2000	\$0.03
				2000	Ψ3.00



Fund Revenue Distribution For Period

District Fund	d Account	Description	Year	Period Revenue
JUNCTION CI	TY WATER CONTROL-SPEC	IAL		
68-6	836 JUNCTION CITY WAT	ER CONTROL - SPECIAL DISTRICT		
	68-6836-27101	Revenue	2020	\$35.13
			2019	\$9.07
			2018	\$7.95
			2017	\$17.39
			2016	\$0.63
			2015	\$0.40
			2014	\$0.03
			2013	\$0.06
			2012	\$0.02
			2010	(\$0.01)
			2009	\$0.01
			2008	\$0.03
			2007	\$0.01
			2006	\$0.02
			2003	\$0.30
			2002	\$0.28
			2001	\$0.29
			2000	\$0.28
	68-6836-27102	Interest Revenue	2020	\$1.11
			2019	\$0.96
			2018	\$1.46
			2017	\$4.39
			2016	\$0.23
			2015	\$0.17
			2014	\$0.01
			2013	\$0.03
			2012	\$0.01
			2010	(\$0.01)
			2009	\$0.01
			2008	\$0.02
			2007	\$0.01
			2006	\$0.02
			2003	\$0.38
			2002	\$0.37
			2001	\$0.41
			2000	\$0.41
	68-6836-27103	Refund Interest Revenue	2021	(\$0.02)
			Fund Total:	\$81.86



Fund Revenue Distribution For Period

From 07-01-2021 To 07-31-2021

District	Fund	Account	Description	Ye	'ear	Period Revenue
				District To	otal:	\$81.86
				Totals by Year: 20	021	(\$0.02)
				20	020	\$36.24
				20	019	\$10.03
				20	018	\$9.41
				20	017	\$21.78
				20	016	\$0.86
				20	015	\$0.57
				20	014	\$0.04
				20	013	\$0.09
				20	012	\$0.03
				20	010	(\$0.02)
				20	009	\$0.02
				20	800	\$0.05
				20	007	\$0.02
				20	006	\$0.04
				20	003	\$0.68
					002	\$0.65

2001

2000

\$0.70

\$0.69



Fund Revenue Distribution For Period

District	Fund	Account	Description	Year	Period Revenue
RIVER F	ROAD WA	ATER CONTROL SUBDISTR	RICT 1		
	68-6845	RIVER ROAD WATER C	CONTROL SUBDISTRICT 1		
		68-6845-27101	Revenue	2020	\$13.81
				2019	\$3.43
				2018	\$2.77
				2017	\$6.25
				2016	\$0.23
				2015	\$0.14
				2014	\$0.01
				2013	\$0.03
				2012	\$0.01
				2010	(\$0.01)
				2009	(\$0.01)
				2008	\$0.01
				2003	\$0.06
				2002	\$0.05
				2001	\$0.05
				2000	\$0.05
		68-6845-27102	Interest Revenue	2020	\$0.42
				2019	\$0.37
				2018	\$0.48
				2017	\$1.58
				2016	\$0.07
				2015	\$0.05
				2014	\$0.01
				2013	\$0.03
				2008	\$0.01
				2003	\$0.07
				2002	\$0.07
				2001	\$0.08
				2000	\$0.08
		68-6845-27103	Refund Interest Revenue	2021	(\$0.01)
				Fund Total:	\$30.19



Fund Revenue Distribution For Period

From 07-01-2021 To 07-31-2021

District	Fund	Account	Description	Ye	ear	Period Revenue
				District To	otal:	\$30.19
				Totals by Year: 20	021	(\$0.01)
				20	020	\$14.23
				20	019	\$3.80
				20	018	\$3.25
				20	017	\$7.83
				20	016	\$0.30
				20	015	\$0.19
				20	014	\$0.02
				20	013	\$0.06
				20	012	\$0.01
				20	010	(\$0.01)
				20	009	(\$0.01)
				20	800	\$0.02
				20	003	\$0.13
				20	002	\$0.12

2001

2000

\$0.13

\$0.13



Fund Revenue Distribution For Period

From 07-01-2021 To 07-31-2021

District Fund	Account	Description	Year	Period Revenue
BLUE RIVER WATE	ER DISTRICT			
67-6705	BLUE RIVER WATER DISTRICT			
6	67-6705-27101	Revenue	2020	\$22.61
			2019	\$5.70
			2018	\$4.75
			2017	\$9.79
			2016	\$0.37
			2015	\$0.22
			2014	\$0.02
			2013	\$0.06
			2012	\$0.02
			2010	(\$0.01)
			2009	\$0.00
			2008	\$0.02
			2006	\$0.01
			2003	\$0.09
			2002	\$0.09
			2001	\$0.09
			2000	\$0.09
6	67-6705-27102	Interest Revenue	2020	\$0.71
			2019	\$0.60
			2018	\$0.86
			2017	\$2.43
			2016	\$0.12
			2015	\$0.09
			2014	\$0.01
			2013	\$0.03
			2012	\$0.01
			2010	(\$0.01)
			2009	(\$0.01)
			2008	\$0.01
			2006	\$0.01
			2003	\$0.12
			2002	\$0.12
			2001	\$0.12
			2000	\$0.13
6	67-6705-27103	Refund Interest Revenue	2021	(\$0.02)
			Fund Total:	\$49.25



LANE COUNTY

Fund Revenue Distribution For Period

From 07-01-2021 To 07-31-2021

District	Fund	Account	Description	Y	Year	Period Revenue
				District To	otal:	\$49.25
				Totals by Year: 2	2021	(\$0.02)
					2020	\$23.32
				2	2019	\$6.30
				2	2018	\$5.61
				2	2017	\$12.22
				2	2016	\$0.49
				2	2015	\$0.31
				2	2014	\$0.03
				2	2013	\$0.09
				2	2012	\$0.03
				2	2010	(\$0.02)
				2	2009	(\$0.01)
				2	2008	\$0.03
				2	2006	\$0.02
				2	2003	\$0.21
				2	2002	\$0.21

2001

2000

\$0.21

\$0.22



District	Fund	Account	Description	Year	Period Revenue
GLENW	OOD WA	TER DISTRICT			
	67-6710	GLENWOOD WATER DISTRICT			
		67-6710-27101	Revenue	2020	\$176.83
				2019	\$45.81
				2018	\$38.47
				2017	\$87.44
				2016	\$3.40
				2015	\$2.15
				2014	\$0.23
				2013	\$0.56
				2012	\$0.20
				2011	\$0.01
				2010	(\$0.04)
				2009	\$0.04
				2008	\$0.20
				2007	\$0.04
				2006	\$0.14
				2004	\$0.01
				2003	\$1.22
				2002	\$0.73
				2001	\$1.70
				2000	\$1.28
				1998	\$0.03
				1997	\$0.08
		67-6710-27102	Interest Revenue	2020	\$5.59
				2019	\$4.88
				2018	\$6.94
				2017	\$22.00
				2016	\$1.17
				2015	\$0.87
				2014	\$0.10
				2013	\$0.31
				2012	\$0.13
				2011	\$0.01
				2010	(\$0.04)
				2009	\$0.04
				2008	\$0.19
				2007	\$0.04
				2006	\$0.15
				2004	\$0.01
				2003	\$1.56
				2002	\$0.98
				2001	\$2.43
				2000	\$1.91
		67-6710-27103	Refund Interest Revenue	2021	(\$0.13)
				Fund Total:	\$409.67



Fund Revenue Distribution For Period From 07-01-2021 To 07-31-2021

District Fund Account Description Year Period Revenue

Distric	t Total:	\$409.67
Totals by Year:	2021	(\$0.13)
	2020	\$182.42
	2019	\$50.69
	2018	\$45.41
	2017	\$109.44
	2016	\$4.57
	2015	\$3.02
	2014	\$0.33
	2013	\$0.87
	2012	\$0.33
	2011	\$0.02
	2010	(\$0.08)
	2009	\$0.08
	2008	\$0.39
	2007	\$0.08
	2006	\$0.29
	2004	\$0.02
	2003	\$2.78
	2002	\$1.71
	2001	\$4.13
	2000	\$3.19
	1998	\$0.03
	1997	\$0.08



LANE COUNTY

Fund Revenue Distribution For Period

From 07-01-2021 To 07-31-2021

District	Fund	Account	Description	Year	Period Revenue
HECETA V	WATER	PUD			
	67-6715	HECETA WATER PUD			
		67-6715-27101	Revenue	2015	\$1.05
				2014	\$0.10
				2013	\$0.27
				2012	\$0.10
				2010	(\$0.03)
				2009	\$0.02
				2008	\$0.09
				2007	\$0.02
				2006	\$0.06
				2003	\$0.67
				2002	\$0.41
				2001	\$0.84
				2000	\$0.74
				1998	\$0.01
			_	1997	\$0.03
		67-6715-27102	Interest Revenue	2015	\$0.41
				2014	\$0.05
				2013	\$0.16
				2012	\$0.07
				2010	(\$0.01)
				2009	\$0.01
				2008	\$0.08
				2007 2006	\$0.02 \$0.06
				2003	\$0.85
				2002	\$0.55
				2001	\$1.19
				2000	\$1.11
				Fund Total:	\$8.93
				District Total:	\$8.93
				Totals by Year: 2015	\$1.46
				2014	\$0.15
				2013	\$0.43
				2012	\$0.17
				2010	(\$0.04)
				2009	\$0.03
				2008	\$0.17
				2007	\$0.04
				2006	\$0.12
				2003	\$1.52
				2002	\$0.96
				2001	\$2.03
				2000	\$1.85
				1998	\$0.01
				1997	\$0.03

Page 1



District	Fund	Account	Description	Year	Period Revenue
JUNCTIO	ON CITY	WATER CONTROL DISTRICT			
	68-683	5 JUNCTION CITY WATER CONTRO	L DISTRICT		
		68-6835-27101	Revenue	2020	\$287.71
				2019	\$73.62
				2018	\$57.68
				2017	\$125.72
				2016	\$4.44
				2015	\$2.72
				2014	\$0.26
				2013	\$0.60
				2012	\$0.21
				2011	\$0.01
				2010	(\$0.04)
				2009	\$0.03
				2008	\$0.20
				2007	\$0.04
				2006	\$0.13
				2004	\$0.01
				2003	\$1.38
				2002	\$1.30
				2001	\$1.41
				2000	\$1.42
				1998	\$0.03
				1997	\$0.06
		68-6835-27102	Interest Revenue	2020	\$9.13
				2019	\$7.88
				2018	\$10.44
				2017	\$31.63
				2016	\$1.53
				2015	\$1.10
				2014	\$0.13
				2013	\$0.33
				2012	\$0.13
				2011	\$0.01
				2010	(\$0.04)
				2009	\$0.04
				2008	\$0.19
				2007	\$0.04
				2006	\$0.14
				2004	\$0.01
				2003	\$1.76
				2002	\$1.75
				2001	\$2.01
			5 () () ()	2000	\$2.13
		68-6835-27103	Refund Interest Revenue	2021	(\$0.20)
				Fund Total:	\$629.08



District Fund

LANE COUNTY

Account

Fund Revenue Distribution For Period

Description

From 07-01-2021 To 07-31-2021

Distric	t Total:	\$629.08
Totals by Year:	2021	(\$0.20)
	2020	\$296.84
	2019	\$81.50
	2018	\$68.12
	2017	\$157.35
	2016	\$5.97
	2015	\$3.82
	2014	\$0.39
	2013	\$0.93
	2012	\$0.34
	2011	\$0.02
	2010	(\$0.08)
	2009	\$0.07
	2008	\$0.39
	2007	\$0.08
	2006	\$0.27
	2004	\$0.02
	2003	\$3.14
	2002	\$3.05
	2001	\$3.42
	2000	\$3.55
	1998	\$0.03
	1997	\$0.06

Year

Period Revenue



Fund Revenue Distribution For Period

From 07-01-2021 To 07-31-2021

District Fund Account	Description		Year	Period Revenue
MARCOLA WATER DISTRICT				
67-6725 MARCOLA W	VATER DISTRICT			
67-6725-27101	Revenue		2020	\$12.79
			2019	\$3.15
			2018	\$2.51
			2017	\$5.42
			2016	\$0.20
			2015	\$0.11
			2014	\$0.01
			2013	\$0.03
			2012 2008	\$0.01 \$0.01
			2008	\$0.01 \$0.05
			2003	\$0.05
			2002	\$0.05
			2000	\$0.04
67-6725-27102	Interest Revenue	2	2020	\$0.39
0. 0.20 2. 102			2019	\$0.34
			2018	\$0.46
			2017	\$1.38
			2016	\$0.07
			2015	\$0.05
			2013	\$0.02
			2008	\$0.01
			2003	\$0.07
			2002	\$0.06
			2001	\$0.06
			2000	\$0.07
67-6725-27103	Refund Interest	Revenue	2021	(\$0.01)
		Fund	Total:	\$27.40
		District	Total:	\$27.40
		Totals by Year:	2021	(\$0.01)
		-	2020	\$13.18
			2019	\$3.49
			2018	\$2.97
			2017	\$6.80
			2016	\$0.27
			2015	\$0.16
			2014	\$0.01
			2013	\$0.05
			2012	\$0.01
			2008	\$0.02
			2003	\$0.12
			2002	\$0.11
			2001	\$0.11
			2000	\$0.11



LANE COUNTY

District F	und Account	Description	Year	Period Revenue
MCKENZIE	PALISADES WATER SUPPLY CO	RP		
6	7-6727 MCKENZIE PALISADES \	WATER SUPPLY CORP		
	67-6727-27101	Revenue	2020	\$6.49
			2019	\$1.61
			2018	\$1.34
			2017	\$2.91
			2016	\$0.12
			2015	\$0.06
			2003	\$0.03
			2002	\$0.03
			2001	\$0.03
			2000	\$0.06
	67-6727-27102	Interest Revenue	2020	\$0.22
			2019	\$0.16
			2018	\$0.22
			2017	\$0.73
			2016	\$0.03
			2015	\$0.02
			2003	\$0.04
			2002	\$0.04
			2001	\$0.04
			2000	\$0.09
_			Fund Total:	\$14.27
7	3-6727 WATER DISTRICT BOND			
	73-6727-27101	Revenue	2001	\$0.01
		<u>-</u>	2000	\$0.01
	73-6727-27102	Interest Revenue	2001	\$0.02
			2000	\$0.02
			Fund Total:	\$0.06
			District Total:	\$14.33
			Totals by Year: 2020	\$6.71
			2019	\$1.77
			2018	\$1.56
			2017	\$3.64
			2016	\$0.15
			2015	\$0.08
			2003	\$0.07
			2002	\$0.07
			2001	\$0.10
			2000	\$0.18



District	Fund	Account	Description	Year	Period Revenue
RAINBO	W WATE	R & FIRE DISTRICT			
	67-6735	RAINBOW WATER & FIRE DISTRICT			
		67-6735-27101	Revenue	2020	\$1,536.07
				2019	\$386.16
				2018	\$307.14
				2017	\$688.80
				2016	\$26.29
				2015	\$16.31
				2014	\$1.62
				2013	\$3.92
				2012	\$1.43
				2011	\$0.06
				2010	(\$0.28)
				2009	\$0.21
				2008	\$1.14
				2007	\$0.23
				2006	\$0.64
				2004	\$0.04
				2003	\$6.35
				2002	\$5.84
				2001	\$5.94
				2000	\$6.05
				1998	\$0.07
				1997	\$0.16
		67-6735-27102	Interest Revenue	2020	\$48.74
				2019	\$41.14
				2018	\$55.42
				2017	\$173.38
				2016	\$9.11
				2015	\$6.57
				2014	\$0.77
				2013	\$2.15
				2012	\$0.87
				2011	\$0.05
				2010	(\$0.17)
				2009	\$0.22
				2008	\$1.05
				2007	\$0.24
				2006	\$0.67
				2004	\$0.05
				2003	\$8.10
				2002	\$7.89
				2001	\$8.46
				2000	\$9.06
		67-6735-27103	Refund Interest Revenue	2021	(\$1.10)
				Fund Total:	\$3,366.86



LANE COUNTY

Fund Revenue Distribution For Period

From 07-01-2021 To 07-31-2021

District	Fund	Account	Description	Ye	'ear	Period Revenue
				District To	otal:	\$3,366.86
				Totals by Year: 20	021	(\$1.10)
				20	020	\$1,584.81
				20	019	\$427.30
				20	018	\$362.56
				20	017	\$862.18
				20	016	\$35.40
				20	015	\$22.88
				20	014	\$2.39
				20	013	\$6.07
				20	012	\$2.30
				20	011	\$0.11
				20	010	(\$0.45)
				20	009	\$0.43
				20	800	\$2.19
				20	007	\$0.47
				20	006	\$1.31
				20	004	\$0.09
				20	003	\$14.45
				20	002	\$13.73
				20	001	\$14.40

\$15.11

\$0.07

\$0.16

2000 1998

1997



Fund Revenue Distribution For Period From 07-01-2021 To 07-31-2021

District	Fund	Account	Description	Year	Period Revenue
RIVER F	ROAD WA	ATER DISTRICT			
	67-6740	RIVER ROAD WATER DISTRICT			
		67-6740-27101	Revenue	2020	\$1,030.25
				2019	\$258.83
				2018	\$211.20
				2017	\$461.92
				2016	\$17.48
				2015	\$10.70
				2014	\$1.12
				2013	\$2.69
				2012	\$0.97
				2011	\$0.04
				2010	(\$0.19)
				2009	\$0.13
				2008	\$0.79
				2007	\$0.16
				2006	\$0.52
				2004	\$0.03
				2003	\$5.09
				2002	\$4.92
				2001	\$4.93
				2000	\$4.98
				1998	\$0.09
				1997	\$0.19
		67-6740-27102	Interest Revenue	2020	\$32.73
				2019	\$27.55
				2018	\$38.15
				2017	\$116.30
				2016	\$6.06
				2015	\$4.32
				2014	\$0.54
				2013	\$1.48
				2012	\$0.59
				2011	\$0.03
				2010	(\$0.12)
				2009	\$0.16
				2008	\$0.72
				2007	\$0.16
				2006	\$0.54
				2004	\$0.04
				2003	\$6.49
				2002	\$6.64
				2001	\$7.01
			5 () () ()	2000	\$7.46
		67-6740-27103	Refund Interest Revenue	2021	(\$0.73)
				Fund Total:	\$2,272.96

Page 1



LANE COUNTY

Fund Revenue Distribution For Period

From 07-01-2021 To 07-31-2021

District Fu	ınd Accoun	Description	·	Year	Period Revenue
			Distric	t Total:	\$2,272.96
		1	Totals by Year:	2021	(\$0.73)
				2020	\$1,062.98
				2019	\$286.38
				2018	\$249.35
				2017	\$578.22
				2016	\$23.54
				2015	\$15.02
				2014	\$1.66
				2013	\$4.17
				2012	\$1.56
				2011	\$0.07
				2010	(\$0.31
				2009	\$0.29
				2008	\$1.51
				2007	\$0.32
				2006	\$1.06
				2004	\$0.07
				2003	\$11.58
				2002	\$11.56
				2001	\$11.94

\$12.44

\$0.09

\$0.19

2000 1998

1997



Fund Revenue Distribution For Period

From 07-01-2021 To 07-31-2021

District	Fund	Account	Description		Year	Period Revenue
SHANGE	RI LA WA	TER DISTRICT				
	67-6900	SHANGRI LA WATER DISTRICT				
		67-6900-27101	Revenue		2020	\$55.24
					2019	\$13.91
					2018	\$11.27
					2017	\$24.97
					2016	\$0.93
					2015	\$0.58
					2014	\$0.06
					2013	\$0.14
					2012	\$0.05
					2010	(\$0.01)
		67-6900-27102	Interest Revenue		2020	\$1.73
					2019	\$1.47
					2018	\$2.02
					2017	\$6.31
					2016	\$0.33
					2015	\$0.23
					2014	\$0.02
					2013	\$0.08
					2012	\$0.03
					2010	(\$0.02)
		67-6900-27103	Refund Interest Revenue		2021	(\$0.04)
				Fund	l Total:	\$119.30
				Distric	t Total:	\$119.30
				Totals by Year:	2021	(\$0.04)
					2020	\$56.97
					2019	\$15.38
					2018	\$13.29
					2017	\$31.28
					2016	\$1.26
					2015	\$0.81
					2014	\$0.08
					2013	\$0.22
					2012	\$0.08
					2010	(\$0.03)



Fund Revenue Distribution For Period From 07-01-2021 To 07-31-2021

DMDG-CM			11011107 01 2021 10 07 01	2021		
District	Fund	Account	Description		Year	Period Revenue
				Report	Total:	(\$97,798.88)
				Totals by Year:	2021	(\$1,486,930.83)
					2020	\$616,444.50
					2019	\$175,134.01
					2018	\$156,381.80
					2017	\$372,017.09
					2016	\$16,596.22
					2015	\$10,681.86
					2014	\$1,318.20
					2013	\$3,178.70
					2012	\$1,074.48
					2011	\$106.23
					2010	(\$170.79)
					2009	\$367.30
					2008	\$1,149.84
					2007	\$250.00
					2006	\$814.61
					2004	\$53.17
					2003	\$8,494.97
					2002	\$8,227.15
					2001	\$8,398.09
				l l		

(End of Report)

\$8,514.52

\$32.21

\$67.79

2000 1998

1997